



## **A** WARNING

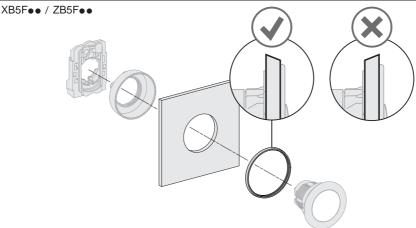
## UNINTENDED EQUIPMENT OPERATION

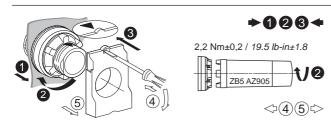
- Install the ZB4FBZ007 following the installation conditions described in this document.
- Hole shape and diameter and tightening torques must comply with the specifications provided in this document.
- The accessory ZB5AZ905 must be used to tighten the nut.

Failure to follow these instructions can result in death, serious injury, or equipment damage.

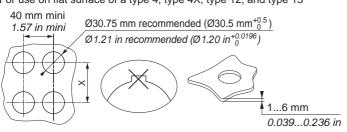
Electrical equipment should be installed, operated, serviced, and maintained only by qualified personnel.

No responsibility is assumed by Schneider Electric for any consequences arising out of the use of this material.





For use on flat surface of a type 4, type 4X, type 12, and type 13





XB5F•• / ZB5F•• X = 50 mm / 1.97 in

For EU Declaration of Conformity see: www.schneider-electric.com

