### Schneider Electric

## APPLICATION GUIDE Connection Unit

CAT. NO. E8231TB

E82554

# Pieno

Thank you for choosing Schneider Electric Pieno's electronic accessories. To ensure proper application of our products, please read through the following information before installation and use.

This application guide applies to the following products.

_		$\Box$
	0	
느		

Cat no E8231TB Description

25A 250V 1 Gang Connection Unit



E82554

· 87mm x 87mm

45A 250V 1 Gang Connection Unit

#### **SPECIFICATIONS**

Rated Voltage :250V~

Rated Current · 25A/45A Dimension

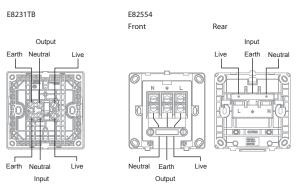
Mounting Centre : 60.3mm

Compliance · BS 5733

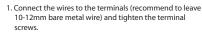
#### IMPORTANT NOTE

- 1. The products must be installed by qualified electricians.
- 2. Please check your local wiring regulations before installation.
- 3. Safekeeping the faceplate to prevent damage during product installation.
- 4. Turn off the power supply when you clean the product. Use a soft, slightly-moistened cloth or tissue paper to wipe off the dust and dirt on the surface. Clean with much diluted detergent if necessary but avoid using corrosive chemicals.


#### WIRING DIAGRAMS

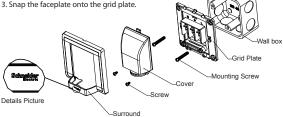


#### MOUNTING INSTRUCTION









Insert a screwdriver into the clip lock. and twist the screwdriver to remove the faceplate.



