
Product Environmental Profile

13A 250V 1 GANG SWITCHED SOCKET





General information

Representative product

13A 250V 1 GANG SWITCHED SOCKET - KB15_WE

Description of the product

The main purpose of the VIVACE SOCKET is to have socket-contacts engaging with the pins of a plug and terminals for the connection of cable.

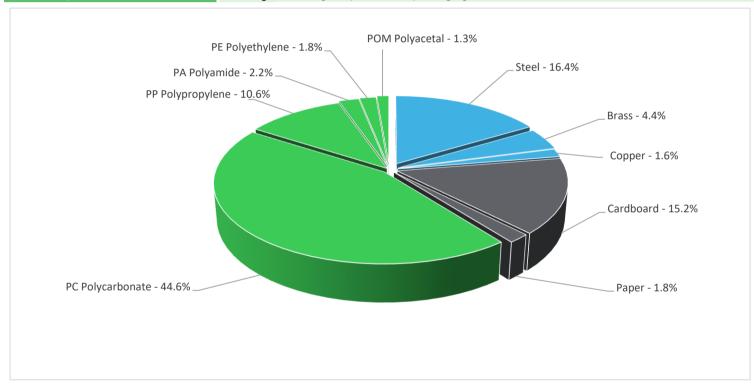
Functional unit

Connect/Disconnect during 20 years the plug of a load consuming 13A under a voltage of 250V while protecting the user from direct contact with live parts in accordance with the standard IEC 62262. and with a protection of class IP20 in accordance with the standard IEC 60529.

Constituent materials

Reference product mass

84.475 g including the product, its packaging and additional elements and accessories



Plastics 60.5%

Metals 22.4%

Others 17.0%



Substance assessment

Products of this range are designed in conformity with the requirements of the RoHS directive (European Directive 2011/65/EU of 2 January 2013, amended in March 2015, 2015/863/EU and in November 2017, 2017/2102/EU) and do not contain, or only contain in the authorised proportions, lead, mercury, cadmium, hexavalent chromium or flame retardants (polybrominated biphenyls - PBB, polybrominated diphenyl ethers – PBDE), Bis (2-ethylhexyl)phthalate - DEHP, Benzyl butyl phthalate – BBP, Dibutyl phthalate - DBP, Diisobutyl phthalate - DIBP) as mentioned in the Directive.

Details of ROHS and REACH substances information are available on the Schneider-Electric Green Premium website http://www2.schneider-electric.com/sites/corporate/en/products-services/green-premium/green-premium.page

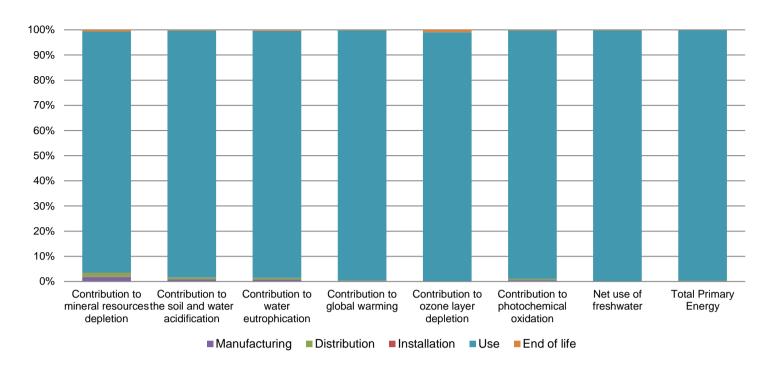
Additional environmental information

The 13A 250V 1 GANG SWITCHED SOCKET presents the following relevent environmental aspects						
Distribution	Weight and volume of the packaging optimized, based on the European Union's packaging directive					
Distribution	Packaging weight is 15.5 g, consisting of cardboard (80.5%), paper (9.7%), PE film(9.7%)					
Installation	Ref KB15_WE does not require any installation operations.					
Use	The product does not require special maintenance operations.					
	End of life optimized to decrease the amount of waste and allow recovery of the product components and materials					
End of life	No special end-of-life treatment required. According to countries' practices this product can enter the usual end-of-life treatment process.					
	Based on "ECO'DEEE recyclability and recoverability calculation method" Recyclability potential: 36% (version V1, 20 Sep. 2008 presented to the French Agency for Environment and Energy Management: ADEME).					

Environmental impacts

Reference life time	20 years				
Product category	Power socket				
Use scenario	Product dissipation is 0.2768w at 100% load rate and 0.0692w at load rate / rated current (In): 50% of In & percentage of utilization time: 50%.				
Geographical representativeness	Asia				
Technological representativeness	All the technologies pertaining to product manufacturing are represented in manufacturing phase properly				
	Manufacturing	Installation	Use	End of life	
Energy model used	Energy model used: Vietnam	Electricity mix; AC; consumption mix, at consumer; 220V; CN	Electricity mix; AC; consumption mix, at consumer; 220V; CN	Electricity mix; AC; consumption mix, at consumer; 220V; CN	

Compulsory indicators	13A 250V 1 GANG SWITCHED SOCKET - KB15_WE						
Impact indicators	Unit	Total	Manufacturing	Distribution	Installation	Use	End of Life
Contribution to mineral resources depletion	kg Sb eq	2.83E-08	5.24E-10	4.36E-10	3.74E-11	2.71E-08	2.01E-10
Contribution to the soil and water acidification	kg SO ₂ eq	6.82E-03	5.87E-05	4.98E-05	3.74E-06	6.68E-03	2.06E-05
Contribution to water eutrophication	kg PO ₄ ³⁻ eq	1.80E-03	1.37E-05	1.15E-05	1.34E-06	1.76E-03	6.10E-06
Contribution to global warming	kg CO ₂ eq	6.20E+00	1.31E-02	1.09E-02	9.06E-04	6.16E+00	1.26E-02
Contribution to ozone layer depletion	kg CFC11 eq	4.96E-08	2.75E-11	2.21E-11	0*	4.91E-08	4.76E-10
Contribution to photochemical oxidation	$kg C_2H_4 eq$	8.00E-04	4.17E-06	3.55E-06	2.81E-07	7.90E-04	2.11E-06
Resources use	Unit	Total	Manufacturing	Distribution	Installation	Use	End of Life
Net use of freshwater	m3	6.89E-03	1.21E-06	9.75E-07	0*	6.88E-03	9.86E-06
Total Primary Energy	MJ	1.01E+02	1.85E-01	1.54E-01	1.16E-02	1.01E+02	9.85E-02



Optional indicators			13A 250V 1 GANG SWITCHED SOCKET - KB15_WE				
Unit	Total	Manufacturing	Distribution	Installation	Use	End of Life	
MJ	9.36E+01	1.83E-01	1.53E-01	1.14E-02	9.32E+01	7.92E-02	
m³	6.41E+02	5.39E-01	4.64E-01	0*	6.40E+02	7.20E-01	
m³	3.12E+02	2.15E+00	1.79E+00	1.33E-01	3.07E+02	9.07E-01	
Unit	Total	Manufacturing	Distribution	Installation	Use	End of Life	
kg	0.00E+00	0*	0*	0*	0*	0*	
MJ	5.18E+00	0*	0*	0*	5.17E+00	0*	
MJ	9.62E+01	1.84E-01	1.54E-01	1.15E-02	9.57E+01	9.84E-02	
MJ	5.18E+00	0*	0*	0*	5.17E+00	0*	
MJ	0.00E+00	0*	0*	0*	0*	0*	
MJ	9.62E+01	1.84E-01	1.54E-01	1.15E-02	9.57E+01	9.84E-02	
MJ	0.00E+00	0*	0*	0*	0*	0*	
MJ	0.00E+00	0*	0*	0*	0*	0*	
MJ	0.00E+00	0*	0*	0*	0*	0*	
Unit	Total	Manufacturing	Distribution	Installation	Use	End of Life	
kg	3.08E-01	0*	0*	0*	1.99E-01	1.10E-01	
kg	1.12E+00	9.72E-04	3.87E-04	1.30E-03	1.12E+00	3.01E-04	
kg	3.80E-05	3.44E-07	2.76E-07	6.16E-08	3.68E-05	4.80E-07	
Unit	Total	Manufacturing	Distribution	Installation	Use	End of Life	
kg	4.66E-02	8.07E-03	0*	1.43E-02	0*	2.42E-02	
kg	0.00E+00	0*	0*	0*	0*	0*	
lea.	2.075.03	0*	0*	0*	Ο*	2.07E-03	
ку	2.07 L-03	U	U	U	U	2.07 L 00	
	MJ m³ m³ Unit kg MJ Kg kg kg kg kg kg kg	Unit Total MJ 9.36E+01 m³ 6.41E+02 m³ 3.12E+02 Unit Total kg 0.00E+00 MJ 5.18E+00 MJ 5.18E+00 MJ 0.00E+00 MJ 0.00E+00 MJ 0.00E+00 MJ 0.00E+00 MJ 0.00E+00 MJ 0.30E+00 kg 3.80E-01 kg 1.12E+00 kg 3.80E-05 Unit Total kg 4.66E-02	Unit Total Manufacturing MJ 9.36E+01 1.83E-01 m³ 6.41E+02 5.39E-01 m³ 3.12E+02 2.15E+00 Unit Total Manufacturing kg 0.00E+00 0* MJ 5.18E+00 0* MJ 9.62E+01 1.84E-01 MJ 0.00E+00 0* MJ 0.70E+00 0* MJ 0.00E+00 0* MJ 0.00E+00 0* Mg 3.88E-01 0* kg 3.80E-05 3.44E-07 Unit Total Manufacturing kg 4.66E-02 8.07E-03 kg 0.00E+00 0*	Unit Total Manufacturing Distribution MJ 9.36E+01 1.83E-01 1.53E-01 m³ 6.41E+02 5.39E-01 4.64E-01 m³ 3.12E+02 2.15E+00 1.79E+00 Unit Total Manufacturing Distribution kg 0.00E+00 0* 0* MJ 5.18E+00 0* 0* MJ 5.18E+00 0* 0* MJ 0.00E+00 0* 0* Mg 3.08E-01 0* 0* kg 1.12E+00 9.72E-04 <td>Unit Total Manufacturing Distribution Installation MJ 9.36E+01 1.83E-01 1.53E-01 1.14E-02 m³ 6.41E+02 5.39E-01 4.64E-01 0* m³ 3.12E+02 2.15E+00 1.79E+00 1.33E-01 Unit Total Manufacturing Distribution Installation kg 0.00E+00 0* 0* 0* MJ 5.18E+00 0* 0* 0* MJ 5.18E+00 0* 0* 0* MJ 5.18E+00 0* 0* 0* MJ 0.00E+00 0* 0* 0* MJ 0.00E+00</td> <td>Unit Total Manufacturing Distribution Installation Use MJ 9.36E+01 1.83E-01 1.53E-01 1.14E-02 9.32E+01 m³ 6.41E+02 5.39E-01 4.64E-01 0* 6.40E+02 m³ 3.12E+02 2.15E+00 1.79E+00 1.33E-01 3.07E+02 Unit Total Manufacturing Distribution Installation Use kg 0.00E+00 0* 0* 0* 0* MJ 5.18E+00 0* 0* 0* 5.17E+00 MJ 9.62E+01 1.84E-01 1.54E-01 1.15E-02 9.57E+01 MJ 0.00E+00 0* 0* 0* 0* 0* MJ 9.62E+01 1.84E-01 1.54E-01 1.15E-02 9.57E+01 MJ 9.62E+01 1.84E-01 1.54E-01 1.15E-02 9.57E+01 MJ 0.00E+00 0* 0* 0* 0* 0* MJ 0.00E+00</td>	Unit Total Manufacturing Distribution Installation MJ 9.36E+01 1.83E-01 1.53E-01 1.14E-02 m³ 6.41E+02 5.39E-01 4.64E-01 0* m³ 3.12E+02 2.15E+00 1.79E+00 1.33E-01 Unit Total Manufacturing Distribution Installation kg 0.00E+00 0* 0* 0* MJ 5.18E+00 0* 0* 0* MJ 5.18E+00 0* 0* 0* MJ 5.18E+00 0* 0* 0* MJ 0.00E+00 0* 0* 0* MJ 0.00E+00	Unit Total Manufacturing Distribution Installation Use MJ 9.36E+01 1.83E-01 1.53E-01 1.14E-02 9.32E+01 m³ 6.41E+02 5.39E-01 4.64E-01 0* 6.40E+02 m³ 3.12E+02 2.15E+00 1.79E+00 1.33E-01 3.07E+02 Unit Total Manufacturing Distribution Installation Use kg 0.00E+00 0* 0* 0* 0* MJ 5.18E+00 0* 0* 0* 5.17E+00 MJ 9.62E+01 1.84E-01 1.54E-01 1.15E-02 9.57E+01 MJ 0.00E+00 0* 0* 0* 0* 0* MJ 9.62E+01 1.84E-01 1.54E-01 1.15E-02 9.57E+01 MJ 9.62E+01 1.84E-01 1.54E-01 1.15E-02 9.57E+01 MJ 0.00E+00 0* 0* 0* 0* 0* MJ 0.00E+00	

^{*} represents less than 0.01% of the total life cycle of the reference flow

Life cycle assessment performed with EIME version EIME v5.8.1, database version 2016-11 in compliance with ISO14044.

ENVPEP1402010_V2 - Product Environmental Profile - 13A 250V 1 GANG SWITCHED SOCKET

The use phase is the life cycle phase which has the greatest impact on the majority of environmental indicators (based on compulsory indicators).

Please note that the values given above are only valid within the context specified and cannot be used directly to draw up the environmental assessment of an installation.

Registration number	ENVPEP1402010_V2	Drafting rules	PCR-ed3-EN-2015 04 02
Date of issue	06/2020	Supplemented by	PSR-0005-ed2-EN-2016 03 29
Validity period	5 years	Information and reference documents	www.pep-ecopassport.org

Independent verification of the declaration and data

Internal X External

The elements of the present PEP cannot be compared with elements from another program.

Document in compliance with ISO 14021:2016 « Environmental labels and declarations - Self-declared environmental claims (Type II environmental labelling) »

Schneider Electric Industries SAS

Country Customer Care Center http://www.schneider-electric.com/contact

35, rue Joseph Monier

CS 30323

F- 92506 Rueil Malmaison Cedex

RCS Nanterre 954 503 439 Capital social 896 313 776 €

www.schneider-electric.com

Published by Schneider Electric

ENVPEP1402010_V2 © 2019 - Schneider Electric – All rights reserved

06/2020