
Product Environmental Profile

ODACE SUSTAINABLE CABLE OUTLET





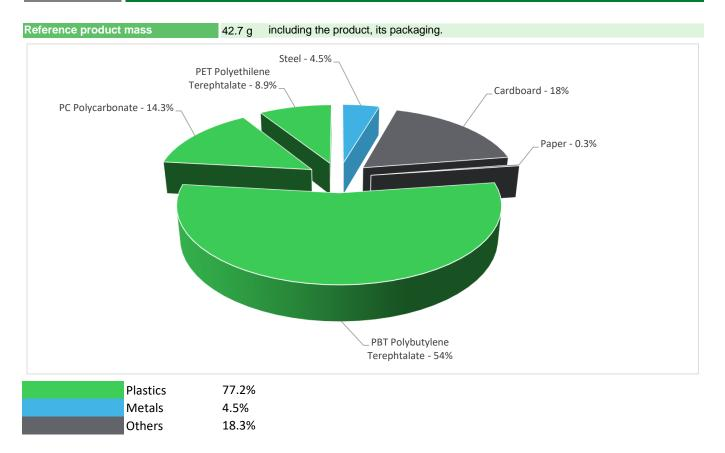






Representative product	ODACE SUSTAINABLE CABLE OUTLET - S510662				
Description of the product	The main function of Odace cable outlet is to easy valve access for cable entry.				
Functional unit	Protect persons during 20 years against direct contact with live parts and allow grouping monitoring, control and protection devices in a single enclosure having the following dimensions 71 x 71 x 39. This outlet conforms UTE C 61-392, EN 60669-1standards, its shock resistance is IK04 in accordance with the standard IEC 62262 and its degree of protection is IP21 in accordance with the standard IEC 60529.				

Constituent materials



Substance assessment

Products of this range are designed in conformity with the requirements of the RoHS directive (European Directive 2011/65/EU of 2 January 2013, amended in March 2015, 2015/863/EU and in November 2017, 2017/2102/EU) and do not contain, or only contain in the authorised proportions, lead, mercury, cadmium, hexavalent chromium or flame retardants (polybrominated biphenyls - PBB, polybrominated diphenyl ethers – PBDE), Bis (2-ethylhexyl)phthalate - DEHP, Benzyl butyl phthalate – BBP, Dibutyl phthalate - DBP, Diisobutyl phthalate - DIBP) as Details of ROHS and REACH substances information are available on the Schneider-Electric Green Premium website http://www2.schneider-electric.com/sites/corporate/en/products-services/green-premium/green-premium.page

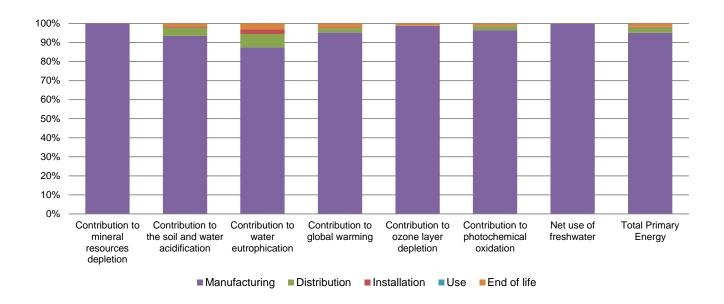


Th	ne ODACE SUSTAINABLE CABLE OUTLET presents the following relevent environmental aspects						
Manufacturing	Manufactured at a Schneider Electric production site ISO14001 certified						
	Weight and volume of the packaging optimized, based on the European Union's packaging directive						
Distribution	Packaging weight is 11.9 g, consisting of cardboard (66.68%), PE film (33.00%), paper (0.32%)						
	Product distribution optimised by setting up local distribution centres						
Installation	The product does not require special installation procedure and requires little to no energy to install. The disposal of the packaging materials are accounted during the installation phase (including transport to disposal).						
Use	The product does not require special maintenance operations.						
End of life	End of life optimized to decrease the amount of waste and allow recovery of the product components and materials						
	No special end-of-life treatment required. According to countries' practices this product can enter the usual end-of-life treatment process.						
	Recyclability potential: Based on "ECO'DEEE recyclability and recoverability calculation method" (version V1, 20 Sep. 2008 presented to the French Agency for Environment and Energy Management: ADEME).						

Environmental impacts

Reference life time	20 years					
Product category	Unequipped enclosures and cabinets					
Installation elements	No special components needed					
Use scenario	Non applicable for unequipped enclosures and cabinets					
Geographical representativeness	France					
Technological representativeness	The Modules of Technologies such as material production, manufacturing process and transport technology used in this PEP analysis (LCA-EIME in this case) are Similar and representative of the actual type of technologies used to make the product in production.					
Energy model used	Manufacturing	Installation	Use	End of life		
	Manufacturing plant: Puente la Reina, Spain			Electricity grid mix; AC; consumption mix, at consumer; 230V; FR		

Compulsory indicators	ODACE SUSTAINABLE CABLE OUTLET - S510662						
Impact indicators	Unit	Total	Manufacturing	Distribution	Installation	Use	End of Life
Contribution to mineral resources depletion	kg Sb eq	2.67E-06	2.67E-06	0*	0*	0*	0*
Contribution to the soil and water acidification	kg SO ₂ eq	5.83E-04	5.45E-04	2.52E-05	3.32E-06	0*	9.57E-06
Contribution to water eutrophication	kg PO ₄ 3- eq	8.21E-05	7.18E-05	5.79E-06	1.95E-06	0*	2.59E-06
Contribution to global warming	kg CO ₂ eq	2.28E-01	2.17E-01	5.51E-03	8.21E-04	0*	4.67E-03
Contribution to ozone layer depletion	kg CFC11 eq	1.86E-08	1.84E-08	1.12E-11	9.58E-12	0*	2.12E-10
Contribution to photochemical oxidation	kg C₂H₄ eq	8.67E-05	8.37E-05	1.80E-06	2.51E-07	0*	1.01E-06
Resources use	Unit	Total	Manufacturing	Distribution	Installation	Use	End of Life
Net use of freshwater	m3	2.47E-03	2.46E-03	4.93E-07	3.47E-07	0*	4.24E-06
Total Primary Energy	MJ	2.75E+00	2.61E+00	7.79E-02	1.01E-02	0*	4.69E-02



Optional indicators		ODACE SUS	TAINABLE CABL	E OUTLET - S	510662		
Impact indicators	Unit	Total	Manufacturing	Distribution	Installation	Use	End of Life
Contribution to fossil resources depletion	MJ	1.87E+00	1.75E+00	7.74E-02	9.63E-03	0*	3.76E-02
Contribution to air pollution	m³	2.89E+01	2.83E+01	2.34E-01	5.92E-02	0*	3.37E-01
Contribution to water pollution	m³	3.27E+01	3.13E+01	9.06E-01	1.12E-01	0*	3.97E-01
Resources use	Unit	Total	Manufacturing	Distribution	Installation	Use	End of Life
Use of secondary material	kg	1.02E-02	1.02E-02	0*	0*	0*	0*
Total use of renewable primary energy resources	MJ	7.67E-02	7.65E-02	1.04E-04	1.02E-04	0*	5.21E-05
Total use of non-renewable primary energy resources	MJ	2.67E+00	2.54E+00	7.78E-02	9.96E-03	0*	4.68E-02
Use of renewable primary energy excluding renewable primary energy used as raw material	MJ	5.11E-02	5.08E-02	1.04E-04	1.02E-04	0*	5.21E-05
Use of renewable primary energy resources used as raw material	MJ	2.57E-02	2.57E-02	0*	0*	0*	0*
Use of non renewable primary energy excluding non renewable primary energy used as raw material	MJ	1.94E+00	1.80E+00	7.78E-02	9.96E-03	0*	4.68E-02
Use of non renewable primary energy resources used as raw material	MJ	7.33E-01	7.33E-01	0*	0*	0*	0*
Use of non renewable secondary fuels	MJ	0.00E+00	0*	0*	0*	0*	0*
Use of renewable secondary fuels	MJ	0.00E+00	0*	0*	0*	0*	0*
Waste categories	Unit	Total	Manufacturing	Distribution	Installation	Use	End of Life
Hazardous waste disposed	kg	2.58E-01	2.13E-01	0*	0*	0*	4.48E-02
Non hazardous waste disposed	kg	2.16E-01	2.13E-01	1.96E-04	3.18E-03	0*	1.44E-04
Radioactive waste disposed	kg	1.11E-04	1.11E-04	1.39E-07	1.20E-07	0*	2.25E-07
Other environmental information	Unit	Total	Manufacturing	Distribution	Installation	Use	End of Life
Materials for recycling	kg	3.25E-02	4.08E-03	0*	9.04E-03	0*	1.94E-02
Components for reuse	kg	0.00E+00	0*	0*	0*	0*	0*
Materials for energy recovery	kg	5.51E-04	0*	0*	0*	0*	5.51E-04
Exported Energy	MJ	2.51E-05	2.36E-06	0*	2.28E-05	0*	0*

^{*} represents less than 0.01% of the total life cycle of the reference flow

Life cycle assessment performed with EIME version EIME v5.9.1, database version 2016-11 in compliance with ISO14044.

The manufacturing phase is the life cycle phase which has the greatest impact on the majority of environmental indicators (based on compulsory indicators).

Please note that the values given above are only valid within the context specified and cannot be used directly to draw up the environmental assessment of an installation.

Registration number: SCHN-00724-V01.01-EN

Verifier accreditation N°

VH39

Date of issue

10/2021

Drafting rules

Supplemented by
Information and reference documents
Validity period

PCR-ed3-EN-2015 04 02

Supplemented by
Information and reference documents
Validity period

5 years

Independent verification of the declaration and data, in compliance with ISO 14025 : 2010

nternal External X

The PCR review was conducted by a panel of experts chaired by Philippe Osset (SOLINNEN)

PEP are compliant with XP C08-100-1 :2016

The elements of the present PEP cannot be compared with elements from another program.

Document in compliance with ISO 14025 : 2010 « Environmental labels and declarations. Type III environmental

declarations »



Schneider Electric Industries SAS
Country Customer Care Center
http://www.schneider-electric.com/contact
35, rue Joseph Monier
CS 30323

F- 92506 Rueil Malmaison Cedex RCS Nanterre 954 503 439 Capital social 896 313 776 €

www.schneider-electric.com Published by Schneider Electric

SCHN-00724-V01.01-EN © 2019 - Schneider Electric – All rights reserved

10/2021