
Product Environmental Profile

ODACE SUSTAINABLE RJ45 INFRAPLUS CAT6



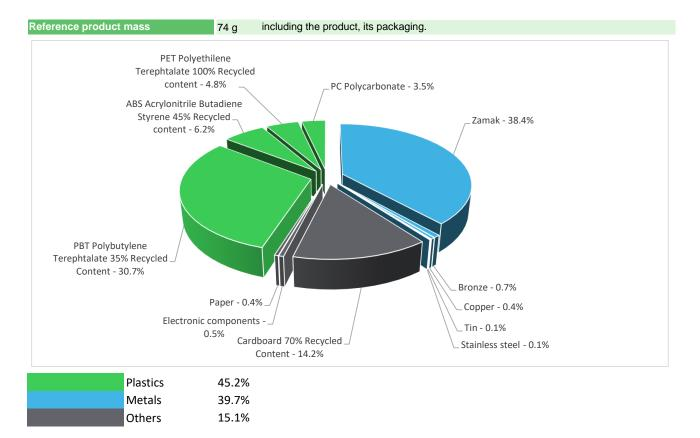




General information

Representative product	ODACE SUSTAINABLE RJ45 INFRAPLUS CAT6 - S510476				
Description of the product	The main function of Odace RJ45 intraplus CAT6 is as connecting hardware interface for the transmission over Ethernet protocols over LAN (Local Area Network) cabling installation within residential building application.				
Functional unit	To protect, link, splice or connect a connection point during 10 years with a 17% use rate for a LAN: residential building application in accordance with IEC 60603-7-4, while protecting against mechanical impacts IK04 in accordance with the standard IEC 62262 and the penetration of solid objects and liquids IP21 in accordance with the standard IEC 60529.				

Constituent materials



Substance assessment

Products of this range are designed in conformity with the requirements of the RoHS directive (European Directive 2011/65/EU of 2 January 2013, amended in March 2015, 2015/863/EU and in November 2017, 2017/2102/EU) and do not contain, or only contain in the authorised proportions, lead, mercury, cadmium, hexavalent chromium or flame retardants (polybrominated biphenyls - PBB, polybrominated diphenyl ethers – PBDE), Bis (2-ethylhexyl)phthalate - DEHP, Benzyl butyl phthalate– BBP, Dibutyl phthalate - DBP, Diisobutyl phthalate - DIBP) as mentioned in the Directive.

Details of ROHS and REACH substances information are available on the Schneider-Electric Green Premium website http://www2.schneider-electric.com/sites/corporate/en/products-services/green-premium/green-premium.page

Ē

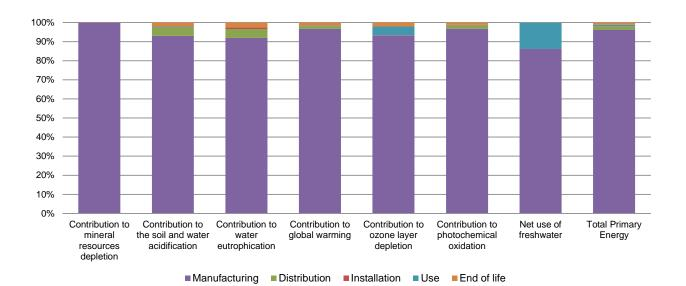
Additional environmental information

The C	DDACE SUSTAINABLE RJ45 INFRAPLUS CAT6 presents the following relevent environmental aspects					
Design	Odace Sus RJ45 CAT6 are made of at least 33% plastic recycled content.					
Manufacturing	Manufactured at a Schneider Electric production site ISO14001 certified					
	Weight and volume of the packaging optimized, based on the European Union's packaging directive					
Distribution	Packaging weight is 14.1 g, consisting of cardboard (74%), PET (25.7%), paper (0.3%)					
Distribution	Packaging recycled materials is 77% of total packaging mass.					
	Product distribution optimised by setting up local distribution centres					
Installation	The product does not require special installation procedure and requires little to no energy to install. The disposal of the packaging materials are accounted during the installation phase (including transport to disposal).					
Use	The product does not require special maintenance operations.					
	End of life optimized to decrease the amount of waste and allow recovery of the product components and materials					
End of life	This product contains electronic card (0.4g) that should be separated from the stream of waste so as to optimize end-of- life treatment.					
	The location of these components and other recommendations are given in the End of Life Instruction document which is available on the Schneider-Electric Green Premium website					
	http://www2.schneider-electric.com/sites/corporate/en/products-services/green-premium/green-premium.page					
	Recyclability potential: 40% Based on "ECO'DEEE recyclability and recoverability calculation method" (version V1, 20 Sep. 2008 presented to the French Agency for Environment and Energy Management: ADEME).					

D Environmental impacts

Reference life time	10 years				
Product category	Copper telecom accessory				
Installation elements	No special installation components need during installation phase.				
Use scenario	Product disspation is 0.000416 W @ 100% load rate with Use rate of 17% of the Real Life Time (10 Years).				
Geographical representativeness	France				
Technological representativeness	The Modules of Technologies such as material production, manufacturing process and transport technology used in this PEP analysis (LCA-EIME in this case) are Similar and representative of the actual type of technologies used to make the product in production.				
	Manufacturing	Installation	Use	End of life	
Energy model used	Manufacturing plant location: Puente la Reina, Spain	Electricity grid mix; AC; consumption mix, at consumer; 230V; FR	Electricity grid mix; AC; consumption mix, at consumer; 230V; FR	Electricity grid mix; AC; consumption mix, at consumer; 230V; FR	

Compulsory indicators	ODACE SUSTAINABLE RJ45 INFRAPLUS CAT6 - S510476						
Impact indicators	Unit	Total	Manufacturing	Distribution	Installation	Use	End of Life
Contribution to mineral resources depletion	kg Sb eq	3.86E-06	3.86E-06	0*	0*	0*	0*
Contribution to the soil and water acidification	kg SO_2 eq	9.80E-04	9.12E-04	4.36E-05	3.75E-06	2.51E-06	1.83E-05
Contribution to water eutrophication	kg PO4 ³⁻ eq	2.17E-04	1.99E-04	1.00E-05	1.93E-06	2.28E-07	5.21E-06
Contribution to global warming	kg $\rm CO_2$ eq	6.43E-01	6.21E-01	9.55E-03	9.22E-04	6.74E-04	1.01E-02
Contribution to ozone layer depletion	kg CFC11 eq	2.12E-08	1.98E-08	1.93E-11	8.98E-12	9.63E-10	4.38E-10
Contribution to photochemical oxidation	kg C_2H_4 eq	1.68E-04	1.62E-04	3.11E-06	2.83E-07	1.45E-07	1.89E-06
Resources use	Unit	Total	Manufacturing	Distribution	Installation	Use	End of Life
Net use of freshwater	m3	1.16E-01	9.96E-02	0*	0*	1.60E-02	0*
Total Primary Energy	MJ	7.60E+00	7.30E+00	1.35E-01	1.14E-02	6.15E-02	8.84E-02



Optional indicators		ODACE SUS	TAINABLE RJ45	INFRAPLUS C	AT6 - S51047	6	
Impact indicators	Unit	Total	Manufacturing	Distribution	Installation	Use	End of Life
Contribution to fossil resources depletion	MJ	5.61E+00	5.39E+00	1.34E-01	1.10E-02	7.75E-03	7.11E-02
Contribution to air pollution	m³	1.08E+02	1.07E+02	4.06E-01	6.04E-02	2.25E-02	6.40E-01
Contribution to water pollution	m³	4.63E+01	4.38E+01	1.57E+00	1.29E-01	3.41E-02	7.86E-01
Resources use	Unit	Total	Manufacturing	Distribution	Installation	Use	End of Life
Use of secondary material	kg	1.60E-02	1.60E-02	0*	0*	0*	0*
Total use of renewable primary energy resources	MJ	1.11E-01	1.06E-01	1.80E-04	9.47E-05	4.46E-03	9.74E-05
Total use of non-renewable primary energy resources	MJ	7.49E+00	7.20E+00	1.35E-01	1.14E-02	5.70E-02	8.83E-02
Use of renewable primary energy excluding renewable primary energy used as raw material	MJ	7.51E-02	7.02E-02	1.80E-04	9.47E-05	4.46E-03	9.74E-05
Use of renewable primary energy resources used as raw material	MJ	3.60E-02	3.60E-02	0*	0*	0*	0*
Use of non renewable primary energy excluding non renewable primary energy used as raw material	MJ	6.81E+00	6.52E+00	1.35E-01	1.14E-02	5.70E-02	8.83E-02
Use of non renewable primary energy resources used as raw material	MJ	6.78E-01	6.78E-01	0*	0*	0*	0*
Use of non renewable secondary fuels	MJ	0.00E+00	0*	0*	0*	0*	0*
Use of renewable secondary fuels	MJ	0.00E+00	0*	0*	0*	0*	0*
Waste categories	Unit	Total	Manufacturing	Distribution	Installation	Use	End of Life
Hazardous waste disposed	kg	1.72E-01	7.65E-02	0*	0*	0*	9.60E-02
Non hazardous waste disposed	kg	2.40E-01	2.36E-01	3.39E-04	2.87E-03	1.38E-03	2.70E-04
Radioactive waste disposed	kg	1.13E-04	9.23E-05	2.42E-07	1.12E-07	2.03E-05	4.33E-07
Other environmental information	Unit	Total	Manufacturing	Distribution	Installation	Use	End of Life
Materials for recycling	kg	4.25E-02	7.06E-03	0*	1.15E-02	0*	2.39E-02
Components for reuse	kg	0.00E+00	0*	0*	0*	0*	0*
Materials for energy recovery	kg	1.48E-03	0*	0*	0*	0*	1.48E-03
Exported Energy	MJ	3.34E-05	3.14E-06	0*	3.03E-05	0*	0*

* represents less than 0.01% of the total life cycle of the reference flow

Life cycle assessment performed with EIME version 5.9.3, database version 2020-12 in compliance with ISO14044.

The manufacturing phase is the life cycle phase which has the greatest impact on the majority of environmental indicators (based on compulsory indicators).

Please note that the values given above are only valid within the context specified and cannot be used directly to draw up the environmental assessment of an installation.

Registration number :	SCHN-00723-V01.01-EN	Drafting rules	PCR-ed3-EN-2015 04 02			
Verifier accreditation N°	VH39	Supplemented by	PSR-0005-ed2-EN-2016 03 29			
Date of issue	08/2022	Information and reference documents	www.pep-ecopassport.org			
		Validity period	5 years			
Independent verification of the declaration and data, in compliance with ISO 14025 : 2010						
Internal	External X					
The PCR review was condu	cted by a panel of experts chaired by Philippe	e Osset (SOLINNEN)				
PEP are compliant with XP	C08-100-1 :2016					
The elements of the present PEP cannot be compared with elements from another program.						
Document in compliance with ISO 14025 : 2010 « Environmental labels and declarations. Type III environmental						
declarations »			FOR			

Schneider Electric Industries SAS Country Customer Care Center http://www.schneider-electric.com/contact 35, rue Joseph Monier CS 30323 F- 92506 Rueil Malmaison Cedex RCS Nanterre 954 503 439 Capital social 896 313 776 €

www.schneider-electric.com

SCHN-00723-V01.01-EN

Published by Schneider Electric

© 2019 - Schneider Electric – All rights reserved

08/2022