
Product Environmental Profile

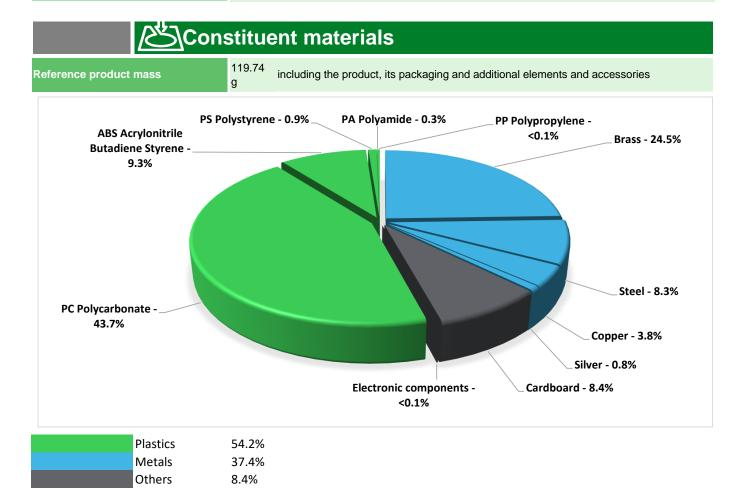
Electromechanical Sockets





📮 General information

Representative product	Electromechanical Sockets - C2025-WE
Description of the product	The main purpose of Electromechanical Sockets is to provide a power socket for the control of general purpose appliances and installations.
Functional unit	Connect/Disconnect during 20 years the plug of a load consuming 10A under a voltage of 250V while protecting the user from direct contact with live parts and with a protection of class IP66 in accordance with the standard IEC 60529 and IK05 in accordance with the standard IEC 62262.



Substance assessment

Products of this range are designed in conformity with the requirements of the RoHS directive (European Directive 2011/65/EU of 8 June 2011) and do not contain, or only contain in the authorised proportions, lead, mercury, cadmium, hexavalent chromium or flame retardants (polybrominated biphenyls - PBB, polybrominated diphenyl ethers - PBDE) as mentioned in the Directive

Details of ROHS and REACH substances information are available on the Schneider-Electric Green Premium website http://www2.schneider-electric.com/sites/corporate/en/products-services/green-premium/green-premium.page

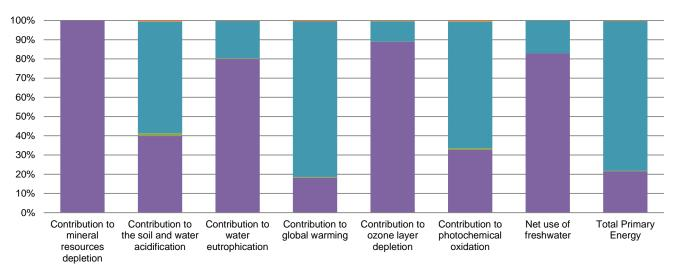
Additional environmental information

The Electromechanical Sockets presents the following relevent environmental aspects						
Manufacturing	Manufactured at a Schneider Electric production site ISO14001 certified					
	Weight and volume of the packaging optimized, based on the European Union's packaging directive					
Distribution	Packaging weight is 10.1 g, consisting of cardboard (100%)					
Installation	Ref C2025-WE does not require any installation operations					
Use	The product does not require special maintenance operations.					
	End of life optimized to decrease the amount of waste and allow recovery of the product components and materials					
End of life	No special end-of-life treatment required. According to countries' practices this product can enter the usual end-of-life treatment process.					
	Recyclability potential:39%Based on "ECO'DEEE recyclability and recoverability calculation method" (version V1, 20 Sep. 2008 presented to the French Agency for Environment and Energy Management: ADEME).					

P Environmental impacts

Reference life time	20 years						
Product category	Power socket						
Installation elements	No special components needed						
Use scenario	Load rate: 50 % of In Use rate: 50% of the RLT						
Geographical representativeness	China						
Technological representativeness	The main purpose of Electromechanical Sockets is to provide a power socket for the control of general purpose appliances and installations.						
	Manufacturing	Installation	Use	End of life			
Energy model used	Energy model used: Australia	Electricity mix; AC; consumption mix, at consumer; 220V; CN	Electricity mix; AC; consumption mix, at consumer; 220V; CN	Electricity mix; AC; consumption mix, at consumer; 220V; CN			

Compulsory indicators	Electromechanical Sockets - C2025-WE						
Impact indicators	Unit	Total	Manufacturing	Distribution	Installation	Use	End of Life
Contribution to mineral resources depletion	kg Sb eq	7.47E-04	7.47E-04	0*	0*	0*	0*
Contribution to the soil and water acidification	$kg SO_2 eq$	4.99E-03	1.99E-03	7.05E-05	2.27E-06	2.90E-03	3.35E-05
Contribution to water eutrophication	kg PO4 ³⁻ eq	3.94E-03	3.15E-03	1.62E-05	5.52E-07	7.65E-04	9.58E-06
Contribution to global warming	kg CO ₂ eq	3.30E+00	5.97E-01	1.54E-02	5.45E-04	2.67E+00	1.88E-02
Contribution to ozone layer depletion	kg CFC11 eq	1.99E-07	1.77E-07	3.13E-11	0*	2.13E-08	7.74E-10
Contribution to photochemical oxidation	kg C_2H_4 eq	5.21E-04	1.70E-04	5.03E-06	1.70E-07	3.42E-04	3.46E-06
Resources use	Unit	Total	Manufacturing	Distribution	Installation	Use	End of Life
Net use of freshwater	m3	1.75E-02	1.45E-02	0*	0*	2.98E-03	1.55E-05
Total Primary Energy	MJ	5.61E+01	1.20E+01	2.18E-01	7.12E-03	4.37E+01	1.61E-01



■ Manufacturing ■ Distribution ■ Installation ■ Use ■ End of life

Optional indicators		Electromech	anical Sockets -	C2025-WE			
Impact indicators	Unit	Total	Manufacturing	Distribution	Installation	Use	End of Life
Contribution to fossil resources depletion	MJ	5.01E+01	9.40E+00	2.17E-01	7.07E-03	4.04E+01	1.30E-01
Contribution to air pollution	m³	4.99E+02	2.20E+02	6.57E-01	0*	2.77E+02	1.17E+00
Contribution to water pollution	m³	2.82E+02	1.45E+02	2.54E+00	8.27E-02	1.33E+02	1.44E+00
Resources use	Unit	Total	Manufacturing	Distribution	Installation	Use	End of Life
Use of secondary material	kg	4.45E-03	4.45E-03	0*	0*	0*	0*
Total use of renewable primary energy resources	MJ	2.70E+00	4.54E-01	2.91E-04	0*	2.24E+00	0*
Total use of non-renewable primary energy resources	MJ	5.34E+01	1.16E+01	2.18E-01	7.11E-03	4.15E+01	1.61E-01
Use of renewable primary energy excluding renewable primary energy used as raw material	MJ	2.50E+00	2.54E-01	2.91E-04	0*	2.24E+00	0*
Use of renewable primary energy resources used as raw material	MJ	2.00E-01	2.00E-01	0*	0*	0*	0*
Use of non renewable primary energy excluding non renewable primary energy used as raw material	MJ	5.11E+01	9.23E+00	2.18E-01	7.11E-03	4.15E+01	1.61E-01
Use of non renewable primary energy resources used as raw material	MJ	2.34E+00	2.34E+00	0*	0*	0*	0*
Use of non renewable secondary fuels	MJ	0.00E+00	0*	0*	0*	0*	0*
Use of renewable secondary fuels	MJ	0.00E+00	0*	0*	0*	0*	0*
Waste categories	Unit	Total	Manufacturing	Distribution	Installation	Use	End of Life
Hazardous waste disposed	kg	5.88E+00	5.61E+00	0*	0*	8.62E-02	1.77E-01
Non hazardous waste disposed	kg	1.34E+00	8.54E-01	5.49E-04	0*	4.85E-01	4.93E-04
Radioactive waste disposed	kg	4.19E-04	4.01E-04	3.91E-07	0*	1.60E-05	7.85E-07
Other environmental information	Unit	Total	Manufacturing	Distribution	Installation	Use	End of Life
Materials for recycling	kg	6.48E-02	1.18E-02	0*	1.00E-02	0*	4.29E-02
Components for reuse	kg	0.00E+00	0*	0*	0*	0*	0*
Materials for energy recovery	kg	2.79E-03	0*	0*	0*	0*	2.79E-03
Exported Energy	MJ	3.18E-05	2.99E-06	0*	2.88E-05	0*	0*

* represents less than 0.01% of the total life cycle of the reference flow

Life cycle assessment performed with EIME version EIME v5.8.1, database version 2016-11 in compliance with ISO14044.

The Modify manually the text to mention the equal impacting phases phase is the life cycle phase which has the greatest impact on the majority of environmental indicators (based on compulsory indicators).

Please note that the values given above are only valid within the context specified and cannot be used directly to draw up the environmental assessment of an installation.

ENVPEP120506EN_V1 - Product Environmental Profile - Electromechanical Sockets

Registration numb	ber	ENVPEP120506EN V1	Drafting rules	PCR-ed3-EN-2015 04 02		
0		_	0			
Date of issue		10/2019	Supplemented by	PSR-0005-ed2-EN-2016 03 29		
Validity period		5 years	Information and reference documents	www.pep-ecopassport.org		
Independent verifi	ication of	the declaration and data				
Internal	х	External				
The elements of the	he prese	nt PEP cannot be compared with elem	nents from another program.			
Document in com environmental lab		vith ISO 14021:2016 « Environmental i	labels and declarations - Self-declared	l environmental claims (Type II		
<u></u>						
Schneider Electric II	ndustries	SAS				
Country Customer C http://www.schneide						

35, rue Joseph Monier

CS 30323

F- 92506 Rueil Malmaison Cedex RCS Nanterre 954 503 439 Capital social 896 313 776 €

www.schneider-electric.com

ENVPEP120506EN_V1

Published by Schneider Electric

© 2019 - Schneider Electric – All rights reserved

10/2019