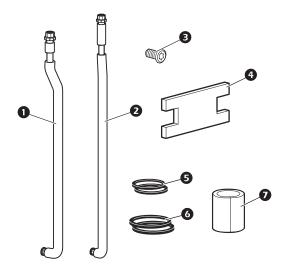


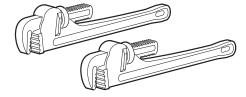
# Upper Piping Kit for ACRC301H—Installation

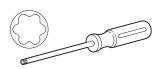
## Inventory



ltem	Description	Quantity
0	Outlet pipe .	1
2	Inlet pipe	1
8	M6 × 12 screw	4
4	Pipe clamp insulation	2
6	Gasket, unit	2
6	Gasket, client connection	2
<b>7</b>	Insulation	2

## **Tools Required**





# Safety

### A A DANGER

HAZARD OF ELECTRIC SHOCK, EXPLOSION, OR ARC FLASH

Turn off all electrical power before working on or near this equipment.

Failure to follow these instructions will result in death or serious injury.

## **ACAUTION**

#### **SHARP EDGES**

Wear protective gloves during assembly.

Failure to follow these instructions can result in minor or moderate injury

## **AWARNING**

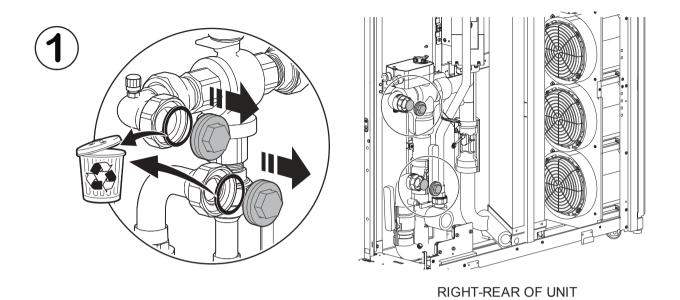
#### **TIP HAZARD**

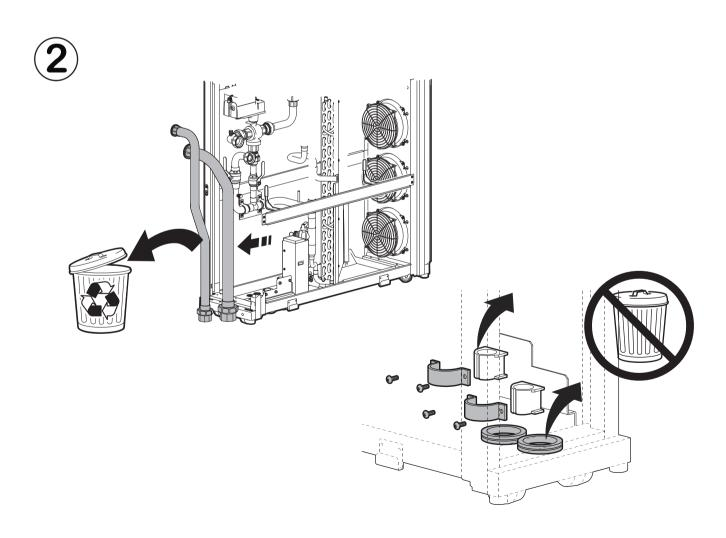
Risk of tip hazard during assembly. Be sure to secure unit or use two people during the assembly process.

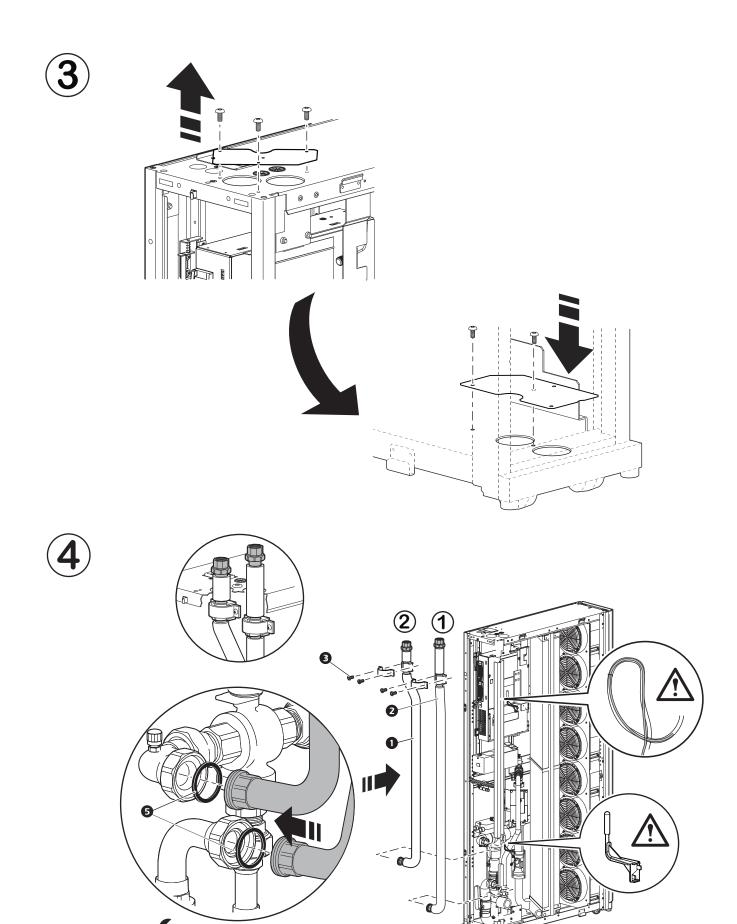
Failure to follow these instructions can result in death or serious injury.

# Installation

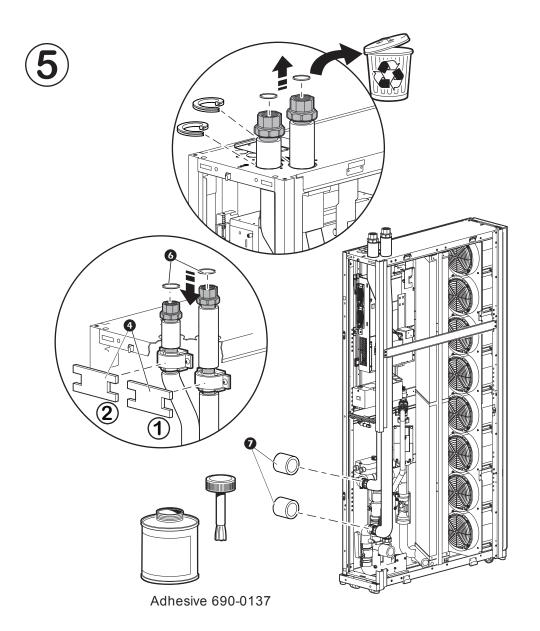
**NOTE:** Some parts not shown for better visibility of the installation process.







40 Nm (29 ft/lbs)





Refer to the manuals that come with your equipment for further installation instructions.