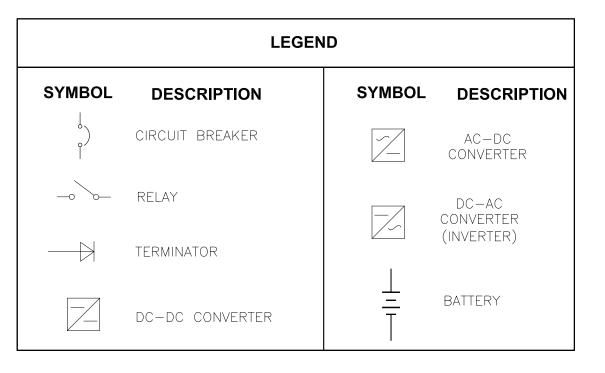
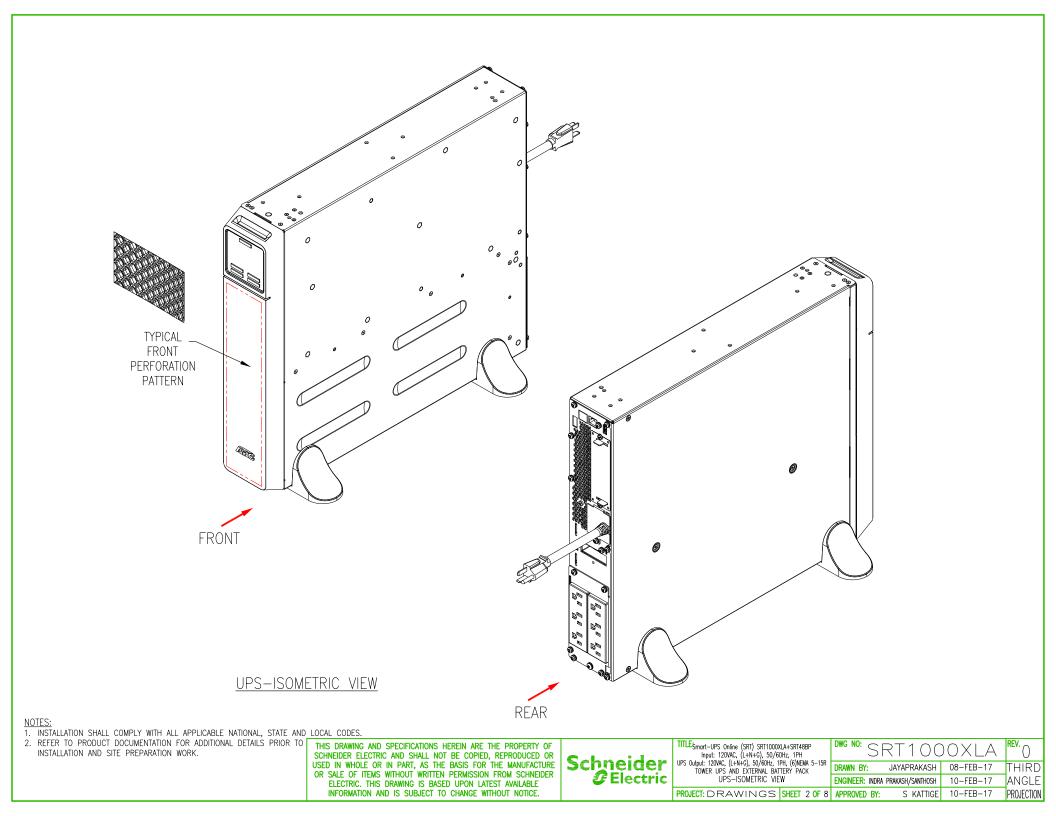
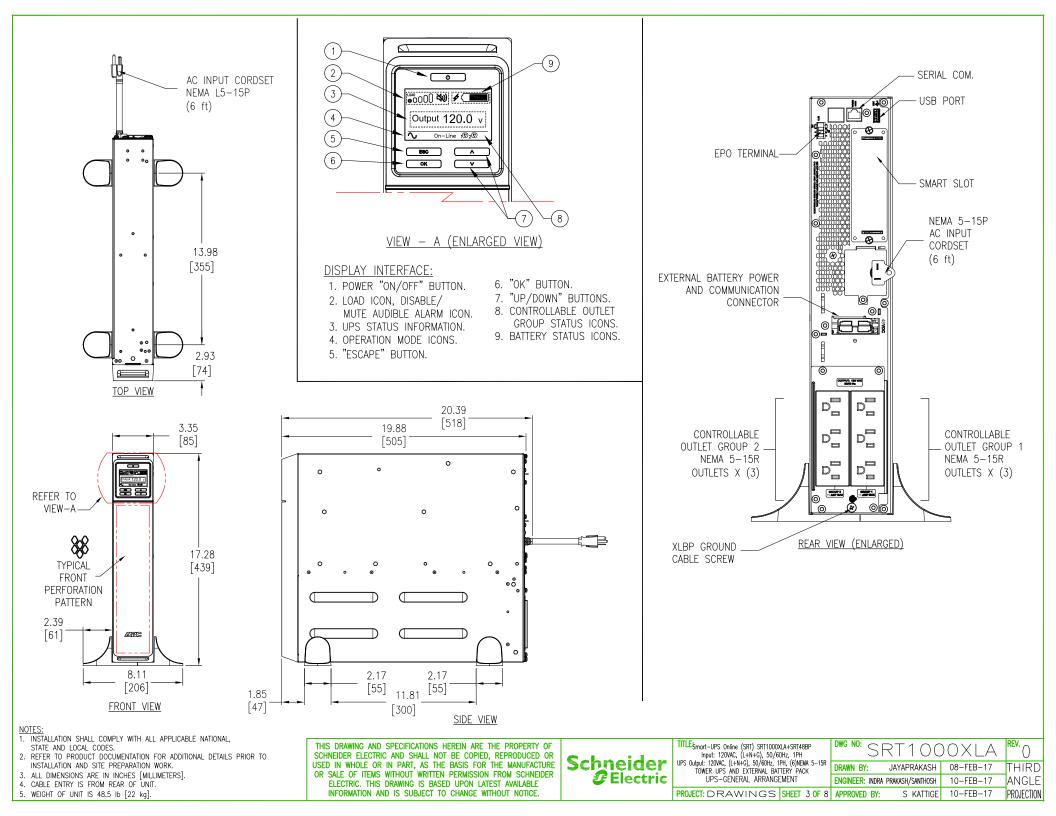
DRAWING GUIDE - Smart - UPS On-line

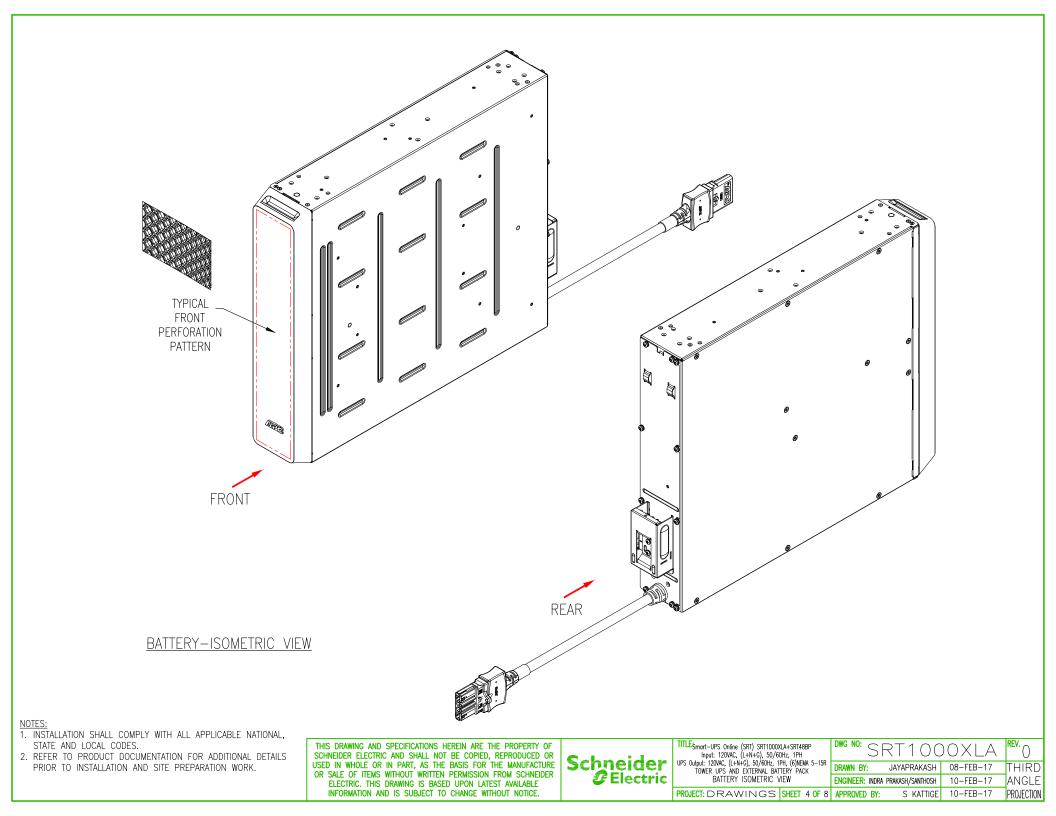
Sheet No.	Component /Detail	Description
1	Drawing Guide	Smart-UPS-Online SRT1000XLA+SRT48BP 120VAC Drawing Guide
2	UPS Isometric View	Smart-UPS-Online SRT1000XLA+SRT48BP 120VAC UPS Isometric View
3	UPS General Arrangement	Smart-UPS-Online SRT1000XLA+SRT48BP 120VAC UPS General Arrangement
4	Battery Isometric View	Smart-UPS-Online SRT1000XLA+SRT48BP 120VAC UPS Isometric View
5	Battery General Arrangement	Smart-UPS-Online SRT1000XLA+SRT48BP 120VAC Battery General Arrangement
6	Solution Isometric View	Smart-UPS-Online SRT1000XLA+SRT48BP 120VAC Solution Isometric View
7	Solution General Arrangement	Smart-UPS-Online SRT1000XLA+SRT48BP 120VAC Solution General Arrangement
8	System One Line Diagram	Smart-UPS-Online SRT1000XLA+SRT48BP 120VAC System One Line Diagram

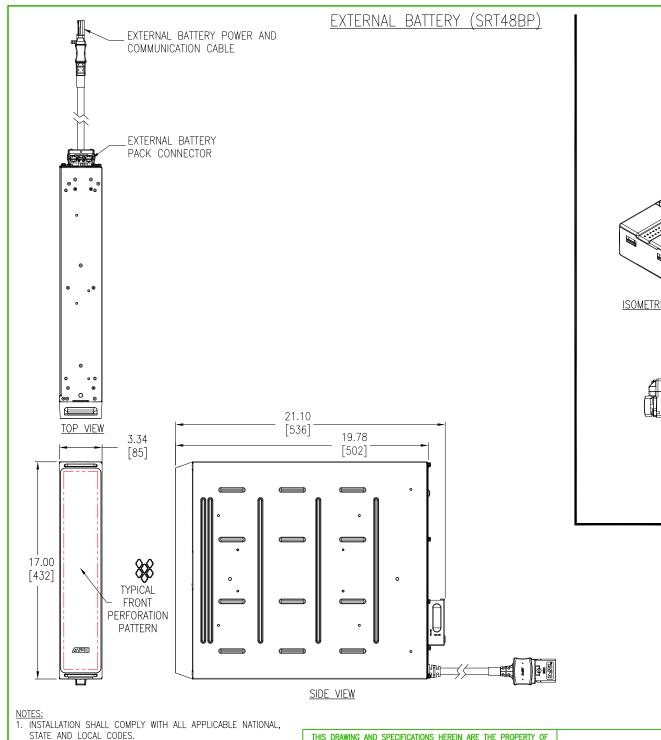


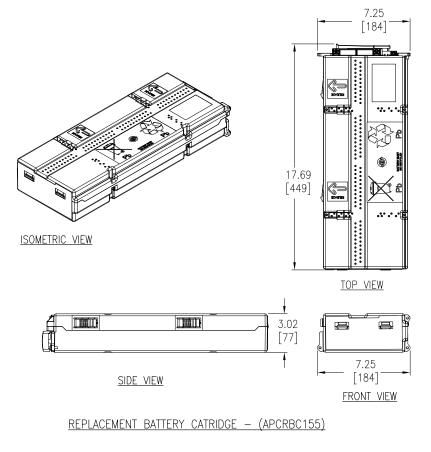












2. REFER TO PRODUCT DOCUMENTATION FOR ADDITIONAL DETAILS PRIOR TO INSTALLATION AND SITE PREPARATION WORK.

3. ALL DIMENSIONS ARE IN INCHES [MILLIMETERS].

4. WEIGHT OF UNIT 69 lb [31.3kg]

THIS DRAWING AND SPECIFICATIONS HEREIN ARE THE PROPERTY OF SCHNEIDER ELECTRIC AND SHALL NOT BE COPIED, REPRODUCED OR USED IN WHOLE OR IN PART, AS THE BASIS FOR THE MANUFACTURE OR SALE OF ITEMS WITHOUT WRITTEN PERMISSION FROM SCHNEIDER ELECTRIC. THIS DRAWING IS BASED UPON LATEST AVAILABLE INFORMATION AND IS SUBJECT TO CHANGE WITHOUT NOTICE.

Schneider @Electric PROJECT: DRAWINGS SHEET 5 OF 8 APPROVED BY:



