

LEFT SIDE VIEW

1. INSTALLATION SHALL COMPLY WITH ALL APPLICABLE NATIONAL, STATE AND LOCAL ELECTRICAL REGULATIONS.
2. REFER TO PRODUCT DOCUMENTATION FOR ADDITIONAL DETAILS PRIOR TO INSTALLATION AND SITE PREPARATION WORK.

3. ALL DIMENSIONS ARE IN MILLIMETERS [INCHES].

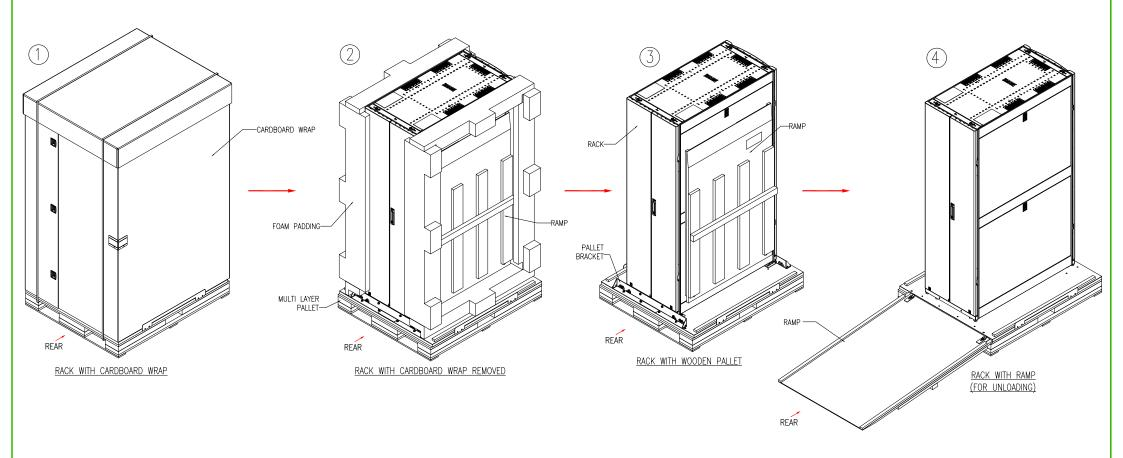
4. SHIPPING WEIGHT OF UNIT IS 246.3 Kg [543 LBS].

THIS DRAWING AND SPECIFICATIONS HEREIN ARE THE PROPERTY OF SCHNEIDER ELECTRIC AND SHALL NOT BE COPIED, REPRODUCED OR USED IN WHOLE OR IN PART, AS THE BASIS FOR THE MANUFACTURE OR SALE OF ITEMS WITHOUT WRITTEN PERMISSION FROM SCHNEIDER ELECTRIC. THIS DRAWING IS BASED UPON LATEST AVAILABLE INFORMATION AND IS SUBJECT TO CHANGE WITHOUT NOTICE



| NetShelter SX 42U<br>600mm WIDE X 1200mm DEEP | DWG NO:     | DWG NO: AR3300SP |        |            |            |
|---|-------------|------------------|--------|------------|------------|
| NCLOSURE WITH SIDES-SHOCK PACKAGIN            | G DRAWN BY: | JAYAPRAK         | (ASH   | 03-JULY-15 | FIRST      |
| PACKING DETAILS                               | ENGINEER: D | HUDSON/ R PHI    | ILLIPS | 06-JUL-15  | ANGLE      |
| PROJECT: SUBMITTAL DRAWINGS SHEET 1 OF        | 6 APPROVED  | RY: GREG         | IVFY   | 06-JUI -15 | PROJECTION |

## UNPACKING AND UNLOADING STEPS



- 1. INSTALLATION SHALL COMPLY WITH ALL APPLICABLE NATIONAL, STATE AND LOCAL ELECTRICAL REGULATIONS.
  2. REFER TO PRODUCT DOCUMENTATION FOR ADDITIONAL DETAILS PRIOR TO INSTALLATION AND SITE PREPARATION WORK.

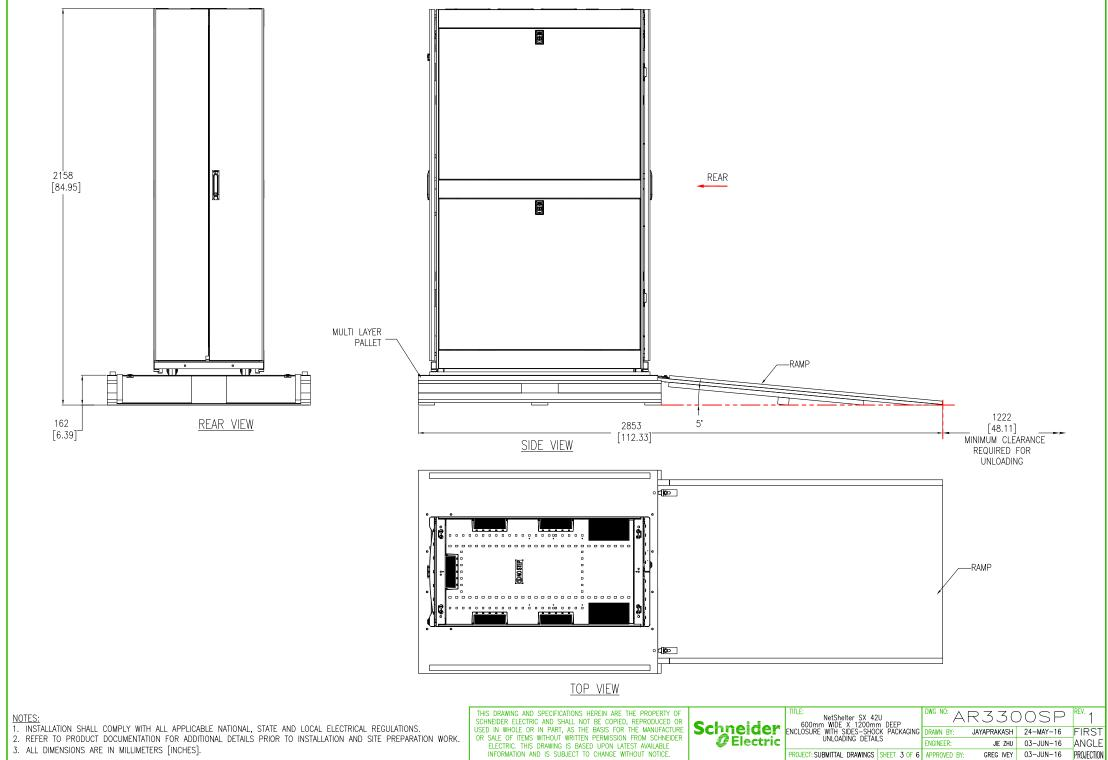
THIS DRAWING AND SPECIFICATIONS HEREIN ARE THE PROPERTY OF SCHNEIDER ELECTRIC AND SHALL NOT BE COPIED, REPRODUCED OR USED IN WHOLE OR IN PART, AS THE BASIS FOR THE MANUFACTURE OR SALE OF ITEMS WITHOUT WRITTEN PERMISSION FROM SCHNEIDER ELECTRIC. THIS DRAWING IS BASED UPON LATEST AVAILABLE INFORMATION AND IS SUBJECT TO CHANGE WITHOUT NOTICE



| TITLE:  NetShelter SX 42U  600mm WIDE X 1200mm DEEP ENCLOSURE WITH SIDES-SHOCK PACKAGING ISOMETRIC VIEWS |  | DWG NO: AR3300SP |             |           |  |
|--|--|------------------|-------------|-----------|--|
|  |  | DRAWN BY:        | JAYAPRAKASH | 24-MAY-16 |  |
|  |  | ENGINEER:        | JIE ZHU     | 03-JUN-16 |  |
|  | PROJECT: SUBMITTAL DRAWINGS SHEET 2 OF 6 | APPROVED BY:     | GREG IVEY   | 03-JUN-16 |  |

24-MAY-16 FIRST 03-JUN-16 ANGLE

03-JUN-16 PROJECTION



ENGINEER:

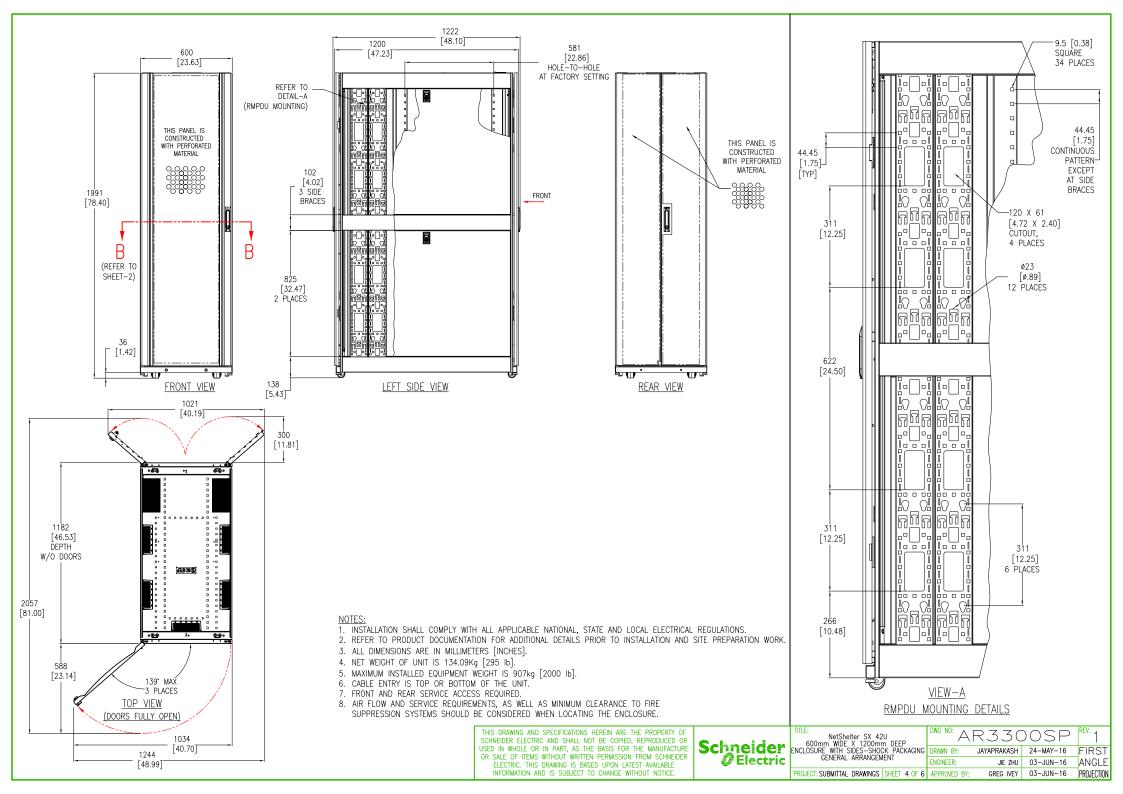
PROJECT: SUBMITTAL DRAWINGS | SHEET 3 OF 6 | APPROVED BY:

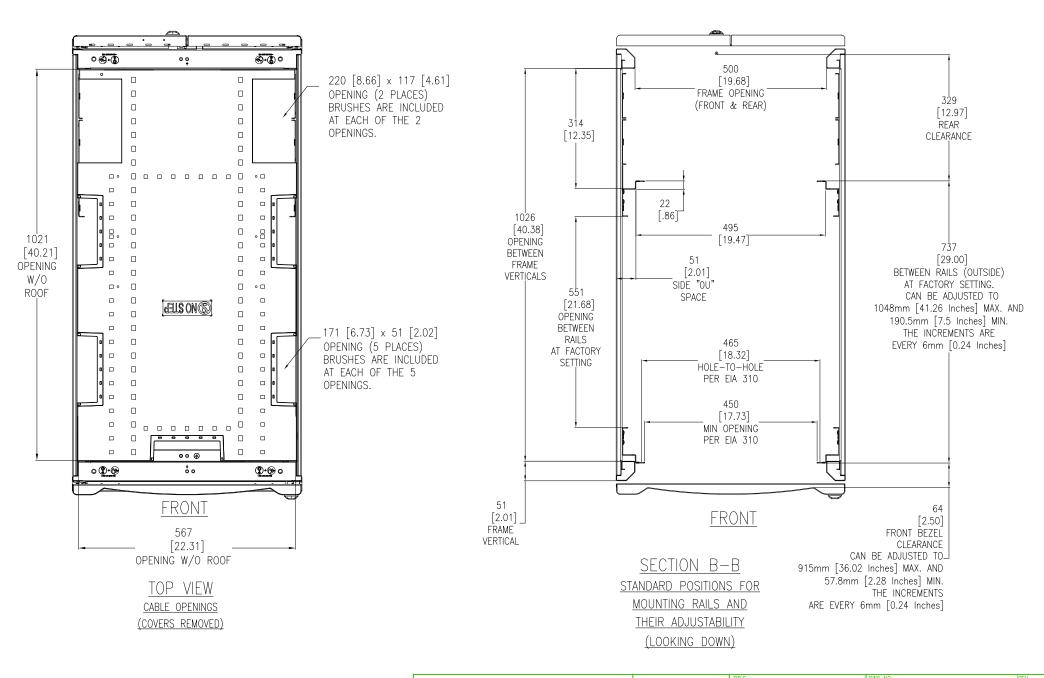
JIE ZHU

03-JUN-16

GREG IVEY

3. ALL DIMENSIONS ARE IN MILLIMETERS [INCHES].





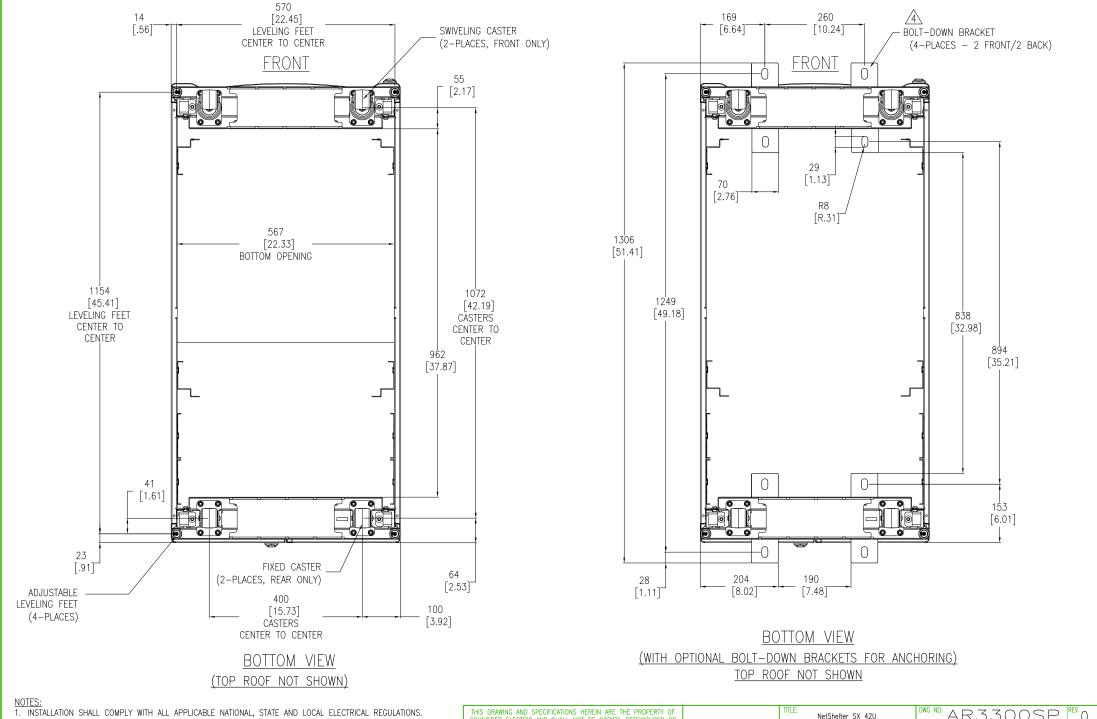
- 1. INSTALLATION SHALL COMPLY WITH ALL APPLICABLE NATIONAL, STATE AND LOCAL ELECTRICAL REGULATIONS.
- 2. REFER TO PRODUCT DOCUMENTATION FOR ADDITIONAL DETAILS PRIOR TO INSTALLATION AND SITE PREPARATION WORK.
- 3. ALL DIMENSIONS ARE IN MILLIMETERS [INCHES].

THIS DRAWING AND SPECIFICATIONS HEREIN ARE THE PROPERTY OF SCHNEIDER ELECTRIC AND SHALL NOT BE COPIED, REPRODUCED OR USED IN WHOLE OR IN PART, AS THE BASIS FOR THE MANUFACTURE OR SALE OF ITEMS WITHOUT WRITTEN PERMISSION FROM SCHNEIDER ELECTRIC. THIS DRAWING IS BASED UPON LATEST AVAILABLE INFORMATION AND IS SUBJECT TO CHANGE WITHOUT NOTICE



| I IIII E*                       |
|---------------------------------|
| NetShelter SX 42U               |
|                                 |
| 600mm WIDE X 1200mm DEEP        |
| ENCLOSURE WITH SIDES-SHOCK PACK |
|                                 |
| TOP VIEW & SECTION VIEW         |
| TOT TIEM & SECTION TIEM         |
|                                 |
|                                 |

AR3300SP KAGING DRAWN BY: JAYAPRAKASH 24-MAY-16 ENGINEER: JIE ZHU 03-JUN-16 ANGLE PROJECT: SUBMITTAL DRAWINGS SHEET 5 OF 6 APPROVED BY: GREG IVEY 03-JUN-16



2. REFER TO PRODUCT DOCUMENTATION FOR ADDITIONAL DETAILS PRIOR TO INSTALLATION AND SITE PREPARATION WORK.

3. ALL DIMENSIONS ARE IN MILLIMETERS [INCHES].

△4. BOLT-DOWN KIT (SKU# AR7701) IS OPTIONAL AND HAS TO BE ORDERED SEPARATELY.

THIS DRAWING AND SPECIFICATIONS HEREIN ARE THE PROPERTY OF SCHNEIDER ELECTRIC AND SHALL NOT BE COPIED, REPRODUCED OR "USED IN WHOLE OR IN PART, AS THE BASIS FOR THE MANUFACTURE OR SALE OF ITEMS WITHOUT WRITTEN PERMISSION FROM SCHNEIDER ELECTRIC. THIS DRAWING IS BASED UPON LATEST AVAILABLE INFORMATION AND IS SUBJECT TO CHANGE WITHOUT NOTICE.

