# Cloud connected sensor XIOT range

# **Catalogue**



Simply easy!™



# **Cloud connected sensor** XIOT range For remote device monitoring

Cloud connected switch	
□ General presentation	page 2
□ References	page :
□ Functions	page 4
□ Presentation of the transmitter	page :
□ Characteristics of the transmitter	page (
□ Dimensions of the transmitter	page
□ Connections of the transmitter	page
Product reference index	nage



#### Cloud connected switch

#### XIOT range

For remote device monitoring

### Cloud connected switch XIOT range



XIOT Cloud connected sensor Click to view video (1 min 36 s)

The Internet of Things (IoT) is the extension of the Internet to connected devices. Telemecanique Sensors offers a wireless solution to collect data from remote equipment and use this data, via the Internet, on a PC or mobile device.

The XIOT Cloud connected switch from Telemecanique Sensors is based on LPWAN (low power wide area network) technology, operated by Sigfox.

The Sigfox network covers 32 countries and is already very extensive in Europe. It is also being rapidly deployed in the US and Asia-Pacific.

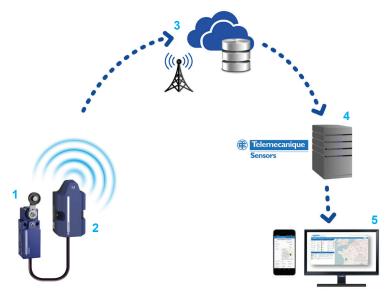
It uses antennas with a range of around 50 km.

The map on the Sigfox website shows exactly which areas are covered by the network (see <a href="https://sigfox.com/en/coverage">https://sigfox.com/en/coverage</a>).

When the contacts on a switch installed on your site change state 1, the transmitter 2 sends a message to the IoT network (LPWAN) 3, which is then routed to our secure servers 4.

This message is then delivered to one or more recipients as an alert on PC, tablet, or smartphone 5.





### For areas without electricity or difficult-to-access areas

The XIOT Cloud connected switch is used to signal a significant or abnormal change of state on your devices.

- > Agricultural applications
- > Irrigation systems (pressure threshold monitoring)
- > Buildings and hoisting equipment (hatch and door positions)
- > HVAC
- > Water treatment applications (pumping, tank monitoring)
- > Water treatment plants
- > Valves
- > Flood gates
- > Mining and quarrying applications (Emergency stop monitoring)
- > Conveyors



Manage your equipment remotely, in real time, from your mobile devices.




<sup>\*</sup> EcoStruxure™ is Schneider Electric's IoT platform.

#### Cloud connected switch

#### XIOT range

For remote device monitoring



#### Real-time alerts via the Cloud

The XIOT Cloud connected switch gives you precise, reliable data about your installations in real time.

You can configure this data to suit your requirements for:

- > Operation
- > Receiving alerts
- > Event history, etc.

The information can be received by one or more recipients on a PC, tablet, or smartphone in the form of e-mails and notifications.

Connections are also offered for integrating data in SCADA (supervisory control and data acquisition) systems.

#### Reduce operational downtime

- > Optimized production
- > Direct alert delivered to the relevant recipients
- > Easy diagnostics

#### Prevent and reduce maintenance

- > For greater machine availability
- > For greater process reliability





3 options to choose from				
Description	Transmitter only	Prepaid 5-year access to Cloud	Subscription services (1)	
	XIOT11SE0MRCL	XIOT11SE5MRCL	XIOT11SERMRCL	
<ul> <li>1 standalone transmitter</li> <li>Activation magnet</li> <li>Instruction sheet</li> </ul>			✓	
> 5-year subscription to Sigfox LPWAN (2)	_	$\square$	_	
<ul> <li>Web interface to configure and display data</li> </ul>	_	$\square$	$\square$	
<ul> <li>Smartphone apps for alert notifications (iOS and Android)</li> </ul>	_	M	M	
<ul> <li>Connection to         Telemecanique Sensors         secure servers via external         SCADA system for data         processing     </li> </ul>	_	_	✓	



References		
Description	Reference	Weight kg
Transmitter only	XIOT11SE0MRCL	0.216
Prepaid 5-year access to Cloud	XIOT11SE5MRCL	
Subscription services	XIOT11SERMRCL	

(1) Pricing and terms and conditions available on the online payment site: https://godigital.schneider-electric.com/smp/home/home.page (2) LPWAN: Low power wide area network



#### Cloud connected switch

#### XIOT range

For remote device monitoring

#### **Operating tools**

#### Configuration/Access to user data from a web browser

(https://xiot.tesensors.com)

- > Creation of a password-protected user account
- > Enrollment and configuration of transmitters linked to the account:
- > Configuration of alerts:
- □ Opening and/or closing of contacts connected to the transmitter
- □ Discharge of internal battery
- ☐ Abnormal frequency of transmission
- ☐ Type (e-mail, notification on smartphone)
- □ Recipient(s)
- Geographical location of transmitter (manual entry)



#### **Operation**

- > State of each contact connected to each transmitter
- > History of events transmitted by each transmitter
- > Quality of signal received from each transmitter
- Online purchase of services at https://godigital.schneider-electric.com/smp/ home/home.page (for XIOT11SE0MRCL reference only)



#### **Dedicated smartphone app**

- Available for iOS and Android, this app can be used to receive alert notifications from transmitters (requires Internet access).
- The app can also be used to display the state of all transmitters linked to the user account and to enroll a transmitter to an account by scanning its QR code.





#### Standalone transmitter connected via LPWAN radio link (1)

XIOT range For remote device monitoring

IP66 transmitter for indoor or outdoor applications (-25 °C to +70 °C)



- 1: PBT case
- 2 holes for screw mounting 2 m PVC cable for connection

to the switch

#### Rugged standalone transmitter

#### Up to 10 years of standalone operation

- Powered by built-in Lithium battery with a lifespan of over 5 years (up to 10 years for 2 frames/day)
- > IP 66 protection provided by a sealed case with one cable outlet (PVC, 5-wire, for connecting 4 volt-free contacts)
- Transmitter can be enrolled from a smartphone app or via a web page
- > Supplied with external magnet for activation purposes
- > Screw mounting

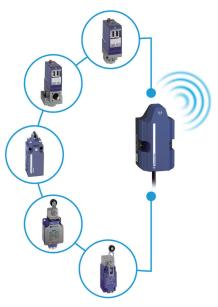
#### A complete offer of associated switches (2)

#### XM pressure switches

- > Electromechanical pressure and vacuum switches for control circuits
- > Fluids detected: air, fresh water, sea water, hydraulic oils, corrosive fluids, and viscous fluids

#### **XC limit switches**

- Metal or plastic limit switches, miniature or standard format, industrial EN 50041 format, compact CENELEC EN 50047 format, etc.
- > Dedicated limit switches for hoisting, material handling, and conveyor belt shift monitoring applications



NB: The XIOT Cloud connected switches are operated on radio networks which can be perturbated by external sources. In addition, a permanent access to data and services through internet is dependent to third party operators and cannot be ensured at 100%. Therefore, the system must not be used for critical alerts.

- (1) LPWAN: Low power wide area network
- (2) Please consult our website www.tesensors.com.



# Standalone transmitter connected via LPWAN radio link (1)

XIOT range For remote device monitoring

Power supply	Туре		Transmitter
Power supply	Туре		
			Built-in Lithium battery
	Voltage	٧	3.6
	Battery life		13.6 years for 2 frames/day 4.2 years for 10 frames/day 2.3 years for 20 frames/day
Inputs	Туре		4 low-level inputs (3 V/6 μA), volt-free contacts
	Filtering		100 ms
	Detection level		State 1 > 1.7 V State 0 > 0.7 V
Compatibility	With limit switches		XCM, XCKM, XCKL, XCKS, XCKJ, XCKN, XCKP, XCKT, XCKD, and XCRT (2)
	With pressure switches		XMLA, XMLB, XMLC, and XMLD (2)
Mechanical charac	cteristics		
Connection			Via 2 m PVC cable Number of wires and cross sectional area: 5 x 0.34 mm²/AWG 22
Materials			PBT and PA case
Mounting			Screws (2 x 4 mm) Maximum tightening torque: 3 Nm/26.6 lb-in
Dimensions (W x H x D)		mm	50 x 100 x 45
		in.	1.96 x 3.94 x 1.77
Weight			0.216 kg/0.478 lb
Radio characterist	ics		
Power			14 dBm (25 mW)
Frequency	Europe		868 MHz
Range			Up to 10 km
Network coverage			See the map on the following website: https://sigfox.com/en/coverage The XIOT smartphone app also offers a network coverage checker to find out the signal strength: https://xiot.tesensors.com
Transmission	Sending		On change of state of inputs + 1 status frame per day
	Frame transmission frequency		6/hour and 50/day maximum (1 frame for each change of state of one of the inputs)
	Frames		Sigfox format: 12 bytes, 100 bps
	Reception		No
	Activation		By external magnet supplied with the transmitter
<b>Environment chara</b>	acteristics		
Product certifications			C€, Sigfox ready
Radio standards			EN 62368-1, EN 300-220, EN 301-489
Ambient temperature	For operation	°C	-25+70 Do not exceed +65 °C and 85% relative humidity in permanent exposure conditions outdoors
Degree of protection			IP 66

<sup>(1)</sup> LPWAN: Low power wide area network



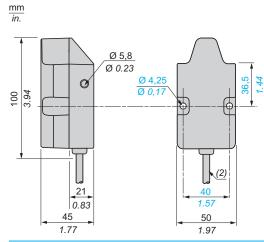
<sup>(2)</sup> Please consult our website: www.tesensors.com.

# Dimensions, connections, mounting

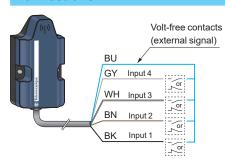
# Standalone transmitter connected via LPWAN radio link (1)

XIOT range For remote device monitoring

#### **Dimensions**



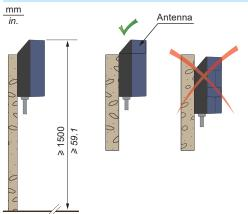
#### **Connections**



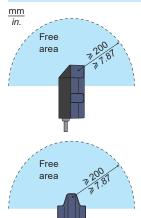
BU: Blue GY: Grey WH: White BN: Brown BK: Black

#### **Mounting precautions**

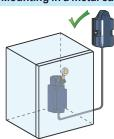
#### Flat surface mounting



#### Free area



#### Mounting in a metal cabinet





#### Signal attenuation according to the material







Material	Signal attenuation (3)	Material attenuation	
	%	db	
Glass window	1020	2	
Plaster wall	2030	3	
Brick wall	50	6	
Concrete wall	7080	15	
Metal structure	70100	30	
High voltage grid	5090	20	

- (1) LPWAN: Low Power Wide Area Network
- (2) 2 m/6.6 ft cable
- (3) Values for indication purposes only. Actual values depend on the thickness and nature of the material

**NB**: If you wish to extend the cable to an overall length of more than 3 meters, you need to take the necessary installation precautions if there is any electrical equipment nearby. Keep the cable away from any equipment generating electromagnetic interference, such as transformers, power supply lines, electrical welding equipment, etc.

### **Product reference index**

X	
XIOT11SE0MRCL	3
XIOT11SE5MRCL	3
XIOT11SERMRCL	3

#### www.tesensors.com

The information provided in this catalogue contains description of products sold by TMSS France, its subsidiaries and other affiliated companies ('Offer') with technical specifications and technical characteristics of the performance of the corresponding Offer.

The content of this document is subject to revision at any time without notice due to continued progress in methodology, design and manufacturing.

To the extent permitted by applicable law, no responsibility or liability is assumed by TMSS France, its subsidiaries and other affiliated companies for any type of damage arising out of or in connexion with (a) informational content of this catalogue not conforming with or exceeding the technical specifications, or (b) any error contained in this catalogue, or (c) any use, decision, act or omission made or taken on the basis of or in reliance on any information contained or referred to in this catalogue.

NEITHER TMSS FRANCE, ITS SUBSIDIARIES, NOR ITS OTHER AFFILIATES, AS THE CASE MAYBE, MAKE NO WARRANTY OR REPRESENTATION OF ANY KIND, WHETHER EXPRESS OR IMPLIED, AS TO WHETHER THIS CATALOGUE OR ANY INFORMATION CONTAINED THEREIN SUCH AS PRODUCTS WILL MEET REQUIREMENTS, EXPECTATIONS OR PURPOSE OF ANY PERSON MAKING USE THEREOF.

Telemecanique  $^{TM}$  Sensors is a trademark of Schneider Electric Industries SAS used under license by TMSS France. Any other brands or trademarks referred to in this catalogue are property of TMSS France or, as the case may be, of its subsidiaries or other affiliated companies. All other brands are trademarks of their respective owners.

This catalogue and its content are protected under applicable copyright laws and provided for informative use only.

No part of this catalogue may be reproduced or transmitted in any form or by any means (electronic, mechanical, photocopying, recording, or otherwise), for any purpose, without the prior written permission of TMSS France. Copyright, intellectual, and all other proprietary rights in the content of this catalogue (including but not limited to audio, video, text, and photographs) rests with TMSS France, its subsidiaries, and other affiliated companies or its licensors. All rights in such content not expressly granted herein are reserved. No rights of any kind are licensed or assigned or shall otherwise pass to persons accessing this information.

As standards, specifications and design change from time to time, please ask for confirmation of the information given in this publication.

©2024, TMSS France, All Rights Reserved.

#### **TMSS France SAS**