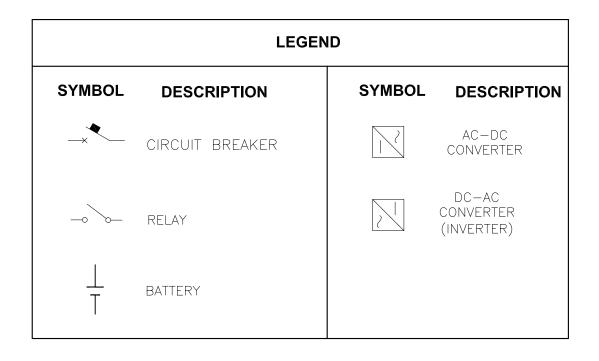
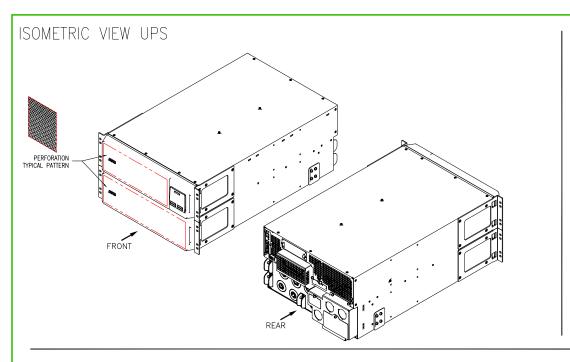
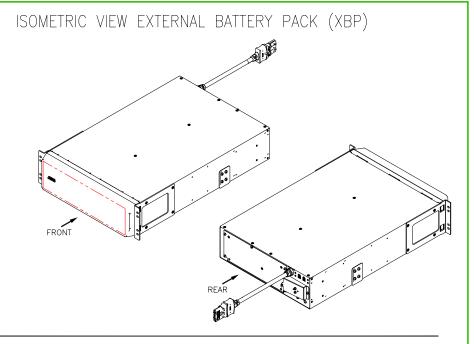
DRAWING GUIDE - Smart-UPS On-Line (SRT)

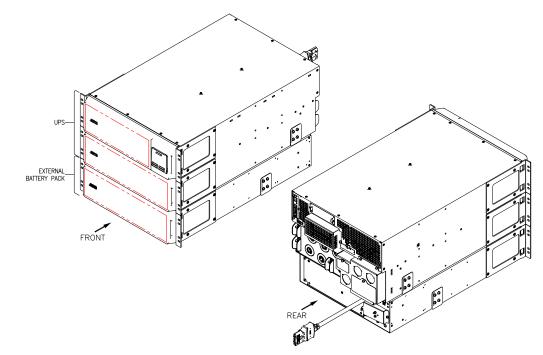
Sheet No.	Component /Detail	Description
1	Drawing Guide	APC Smart-UPS SRT 8000VA Rack Mount 208V+192V Battery Pack Drawing Guide
2	Isometric Views	APC Smart-UPS SRT 8000VA Rack Mount 208V+192V Battery Pack Isometric View
3	General Arrangement-UPS	APC Smart-UPS SRT 8000VA Rack Mount 208V+192V Battery Pack General Arrangement-UPS
4	Rear View-UPS	APC Smart-UPS SRT 8000VA Rack Mount 208V+192V Battery Pack Rear View-UPS
5	General Arrangement-XBP	APC Smart-UPS SRT 8000VA Rack Mount 208V+192V Battery Pack General Arrangement-XBP
6	General Arrangement-UPS+XBP	APC Smart-UPS SRT 8000VA Rack Mount 208V+192V Battery Pack General Arrangement-UPS+XBP
7	System One Line Diagram	APC Smart-UPS SRT 8000VA Rack Mount 208V+192V Battery Pack System One Line Diagram







ISOMETRIC VIEW UPS+ EXTERNAL BATTERY PACK



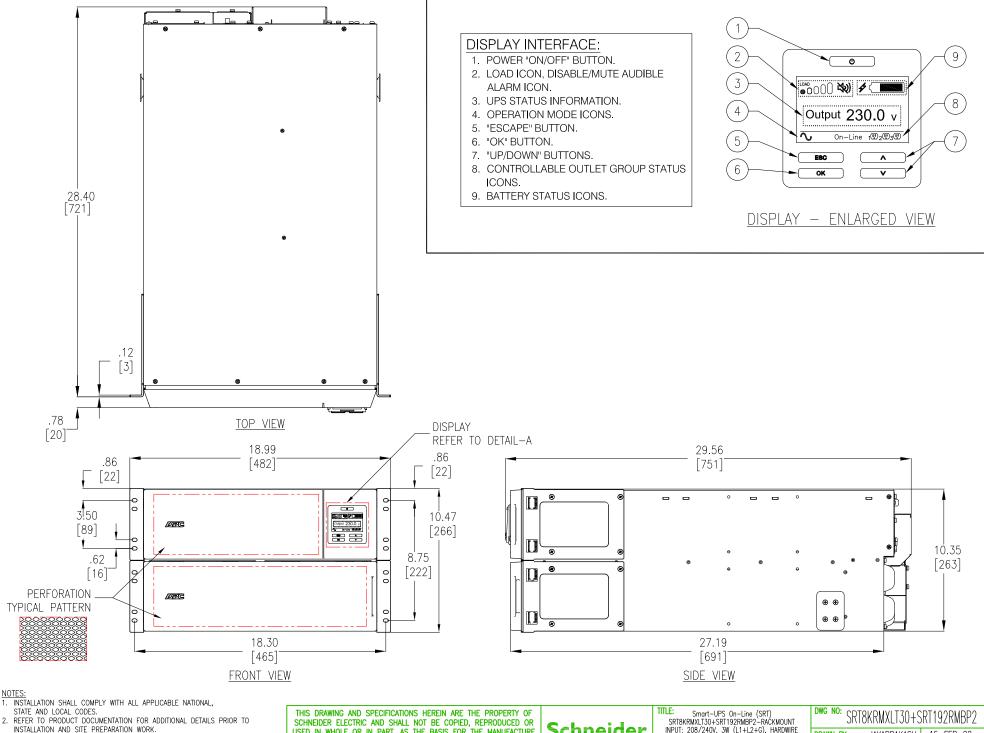
- 1. INSTALLATION SHALL COMPLY WITH ALL APPLICABLE NATIONAL, STATE AND LOCAL CODES.
- 2. REFER TO PRODUCT DOCUMENTATION FOR ADDITIONAL DETAILS PRIOR TO INSTALLATION AND SITE PREPARATION WORK.

THIS DRAWING AND SPECIFICATIONS HEREIN ARE THE PROPERTY OF SCHNEIDER ELECTRIC AND SHALL NOT BE COPIED, REPRODUCED OR USED IN WHOLE OR IN PART, AS THE BASIS FOR THE MANUFACTURE OR SALE OF ITEMS WITHOUT WRITTEN PERMISSION FROM SCHNEIDER ELECTRIC. THIS DRAWING IS BASED UPON LATEST AVAILABLE INFORMATION AND IS SUBJECT TO CHANGE WITHOUT NOTICE.



	TITLE: Smart-UPS On-Line (SRT)
	SRT8KRMXLT30+SRT192RMBP2-RACKMOUNT
r	INPUT: 208/240V, 3W (L1+L2+G), HARDWIRE
	OUTPUT: 208/240V, (6) NEMA L6-30R, (1) HARDWIRE
c	UPS-ISOMETRIC VIEW `

TITLE: Smart-UPS On-Line (SRT) SRT8KRMXLT30+SRT192RMBP2-RACKMOU	NT T	DWG NO: SRT8KRMXLT30+SRT192RMBP2			REV.
INPUT: 208/240V, 3W (L1+L2+G), HARDWIR OUTPUT: 208/240V, (6) NEMA L6-30R, (1)	E HARDWIRE D	DRAWN BY:	JAYAPRAKASH	15-FEB-22	THIRD
UPS-ISOMETRIC VIEW `		ENGINEER:	M. LIPARE	16-FEB-22	ANGLE
PROJECT: DRAWINGS SHEET	2 OF 7 A	APPROVED BY	: M. LIPARE	16-FEB-22	PROJECTION



4. CABLE ENTRY IS FROM REAR SIDE OF UNIT. 5. WEIGHT OF UNIT IS 246 lb [111.82 kg].

3. ALL DIMENSIONS ARE IN INCHES [MILLIMETERS].

USED IN WHOLE OR IN PART, AS THE BASIS FOR THE MANUFACTURE OR SALE OF ITEMS WITHOUT WRITTEN PERMISSION FROM SCHNEIDER ELECTRIC. THIS DRAWING IS BASED UPON LATEST AVAILABLE INFORMATION AND IS SUBJECT TO CHANGE WITHOUT NOTICE.

Schneider Electric

TITLE: Smart-UPS On-Line (SRT)
SRT8KRMXLT30+SRT192RMBP2-RACKMOUNT
INPUT: 208/240V, 3W (L1+L2+G), HARDWIRE
OUTPUT: 208/240V, (6) NEMA L6-30R, (1) HARDWIRE
GENERAL ARRANGEMENT-UPS

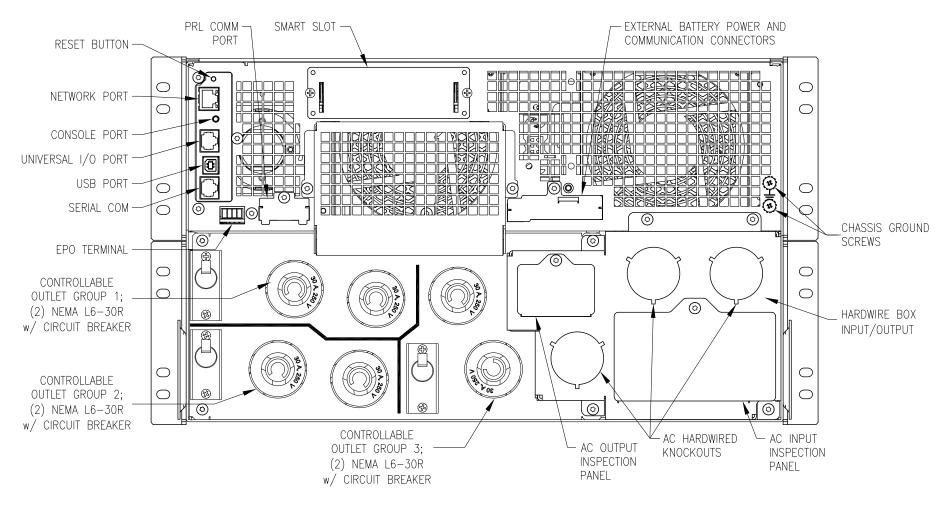
PROJECT: DRAWINGS SHEET 3 OF 7 APPROVED BY:

DRAWN BY: JAYAPRAKASH 15-FEB-22 THIRD M. LIPARE 16-FEB-22 ANGLE **ENGINEER:**

M. LIPARE

16-FEB-22

PROJECTION



REAR VIEW

NOTES

1. INSTALLATION SHALL COMPLY WITH ALL APPLICABLE NATIONAL, STATE AND LOCAL CODES.

REFER TO PRODUCT DOCUMENTATION FOR ADDITIONAL DETAILS PRIOR TO INSTALLATION AND SITE PREPARATION WORK.

THIS DRAWING AND SPECIFICATIONS HEREIN ARE THE PROPERTY OF SCHNEIDER ELECTRIC AND SHALL NOT BE COPIED, REPRODUCED OR USED IN WHOLE OR IN PART, AS THE BASIS FOR THE MANUFACTURE OR SALE OF ITEMS WITHOUT WRITTEN PERMISSION FROM SCHNEIDER ELECTRIC. THIS DRAWING IS BASED UPON LATEST AVAILABLE INFORMATION AND IS SUBJECT TO CHANGE WITHOUT NOTICE.



TTLE: Smart-UPS On-Line (SR SRT8KRMXLT30+SRT192RMBP2-F	DWG NO: SRT8KRMXLT30+SRT192RMBP2			
INPUT: 208/240V, 3W (L1+L2+G), OUTPUT: 208/240V, (6) NEMA L6-30	DRAWN BY:	JAYAPRAKASH	15-FEB-22	
REAR VIEW-UPS	. ()	ENGINEER:	M. LIPARE	16-FEB-22
ROJECT: DRAWINGS	SHEET 4 OF 7	APPROVED BY:	M. LIPARE	16-FEB-22

THIRD

ANGLE

PROJECTION

