APC [™] Smart-UPS [™] Ultra Power Distribution Unit (PDU) SRTL003, SRTL004, and SRTL005

Important Safety Instructions

SAVE THESE INSTRUCTIONS - This manual contains important instructions that should be followed during installation and maintenance of the Smart-UPS PDUs.



This is the "Read user manual" symbol. Read the user documentation to become familiar with the equipment.

Read these instructions carefully and look at the equipment to become familiar with the device before trying to install or operate it.

The following special messages may appear throughout this bulletin or on the equipment to warn of potential hazards or to call attention to information that clarifies or simplifies a procedure.



The addition of this symbol either to a "Danger" or "Warning" safety label indicates that an electrical hazard exists which will result in personal injury if the instructions are not followed.



This is the safety alert symbol. It is used to alert you to potential personal injury hazards. Obey all safety messages that follow this symbol to avoid possible injury or death.

DANGER indicates a hazardous situation which, if not avoided, will result in death or serious injury.

WARNING indicates a hazardous situation which, if not avoided, **could result in** death or serious injury.

CAUTION indicates a hazardous situation which, if not avoided, **could result in** minor or moderate injury.

NOTICE

NOTICE is used to address practices not related to physical injury.

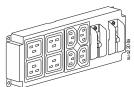
Electrical equipment should be installed and operated only by qualified personnel. No responsibility is assumed by Schneider Electric for any consequences arising out of the use of this material.

Schneider Electric 35 rue Joseph Monier 92500 Rueil Malmaison - France Phone: +33 (0) 1 41 29 70 00 www.apc.com As standards, specifications, and design change from time to time, please ask for confirmation of the information given in this publication. © 2023 Schneider Electric.All rights reserved.

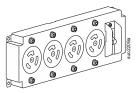


Inspect the contents upon receipt. Notify the carrier and dealer if there is damage.

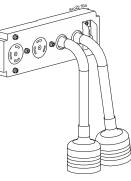
IEC PDU (SRTL003)



PDU with 4x L6-20R receptacles (SRTL004)



PDU with 2x L6-30R and 2x L6-20R receptacles (SRTL005)



PDU Replacement



RISK OF DAMAGE TO EQUIPMENT OR PERSONNEL

- PDU must replaced by a qualified electrician or a service personnel.
- Adhere to all local and national electrical codes.

Failure to follow these instructions could result in equipment damage and minor or moderate injury.

The PDU in the following illustrations is only for representation. The replacement procedure is applicable for all the PDUs, SRTL003, SRTL004, and SRTL005.

Remove the existing PDU

