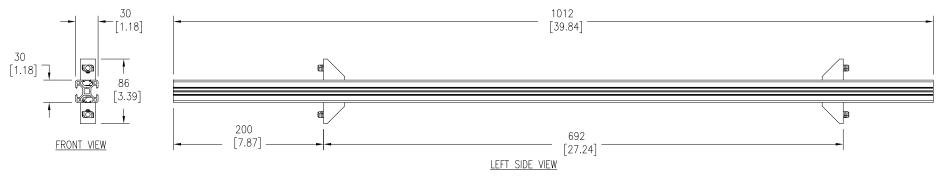
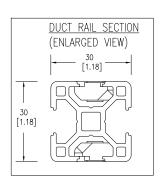
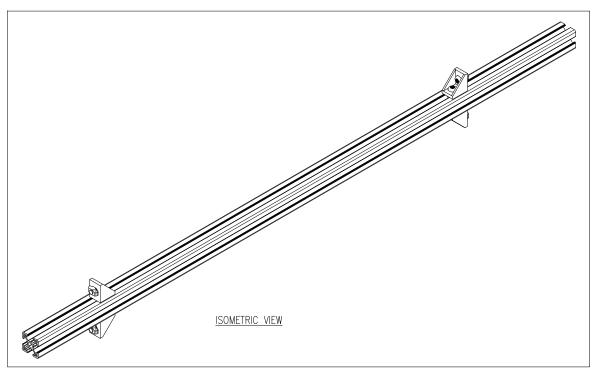
DUCT RAIL WITH ANGLE CONNECTOR-1012mm

ACDC2300-2301







NOTES:

- 1. COMPLY WITH ALL APPLICABLE NATIONAL AND LOCAL ELECTRICAL REGULATIONS.
- 2. REFER TO PRODUCT DOCUMENTATION FOR ADDITIONAL DETAILS PRIOR TO INSTALLATION AND SITE PREPARATION WORK.
- 3. ALL DIMENSIONS ARE IN MILLIMETERS [INCHES].
- 4. NET WEIGHT ACDC2300 (ALL INCLUDED) IS 27.67kg [60.88lbs]

 ACDC2301 (ONLY EXPANSION) IS 2.90kg [6.39lbs]

THIS DRAWING AND SPECIFICATIONS HEREIN ARE THE PROPERTY OF SCHNEIDER ELECTRIC AND SHALL NOT BE COPIED, REPRODUCED OR USED IN WHOLE OR IN PART, AS THE BASIS FOR THE MANUFACTURE OR SALE OF ITEMS WITHOUT WRITTEN PERMISSION FROM SCHNEIDER ELECTRIC. THIS DRAWING IS BASED UPON LATEST AVAILABLE INFORMATION AND IS SUBJECT TO CHANGE WITHOUT NOTICE.



HILL.					
Eco-Aisle	(TM)	Aisle	Conta	inment	System
	DUCT	MOU	NTING	RAIL	-,
DUCT	RAIL W	ITH A	NGLE	CONNE	CTOR

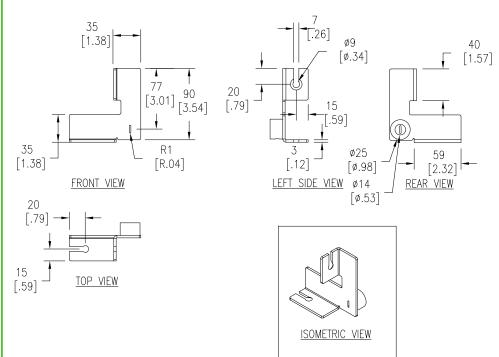
DWG NO: A(CDC2300	0-2301	REV.
DRAWN BY:	K.NAGENDRA	04-JUL-13	FIR:
ENCINEEDMETIN	CHI /MADIZ MENO	04 1111 17	ANIO

PROJECT: SUBMITTAL DRAWINGS SHEET 1 OF 5 APPROVED BYAARON GRAFF

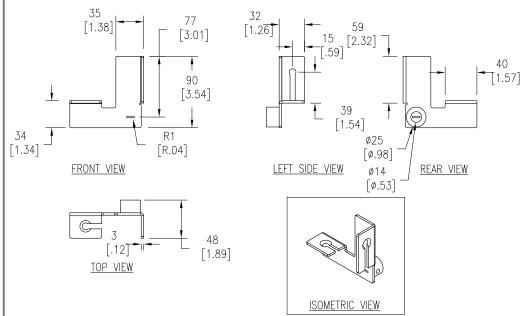
ENGINEERUSTIN SHI/MARK MENG 04-JUL-13

APPROVED BYAARON GRAFF 04-JUL-13

ASSEMBLY BRKT STD LH RACK MOUNT KIT



ASSEMBLY BRKT STD RH RACK MOUNT KIT



- 1. COMPLY WITH ALL APPLICABLE NATIONAL AND LOCAL ELECTRICAL REGULATIONS.
- 2. REFER TO PRODUCT DOCUMENTATION FOR ADDITIONAL DETAILS PRIOR TO INSTALLATION AND SITE PREPARATION WORK.
- 3. ALL DIMENSIONS ARE IN MILLIMETERS [INCHES].

THIS DRAWING AND SPECIFICATIONS HEREIN ARE THE PROPERTY OF SCHNEIDER ELECTRIC AND SHALL NOT BE COPIED, REPRODUCED OR USED IN WHOLE OR IN PART, AS THE BASIS FOR THE MANUFACTURE OR SALE OF ITEMS WITHOUT WRITTEN PERMISSION FROM SCHNEIDER ELECTRIC. THIS DRAWING IS BASED UPON LATEST AVAILABLE INFORMATION AND IS SUBJECT TO CHANGE WITHOUT NOTICE.



III CC	
Eco-Aisle (TM) Aisle Containment Syst	em
DUCT MOUNTING RAIL	
ASSY BRKT STD LH&RH, RACK MTG K	(IT)

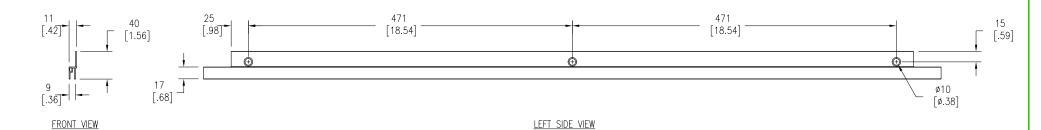
DWG NO: A(CDC2300	0-2301	REV.
DRAWN BY:	K.NAGENDRA	04-JUL-13	FIR
EMOINEEDMOTIN	CUI /MADIZ MENO	04 1111 17	1 1 1 1 1

PROJECT: SUBMITTAL DRAWINGS SHEET 2 OF 5 APPROVED BYAARON GRAFF

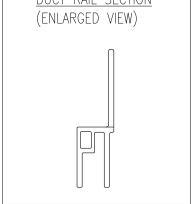
04-JUL-13

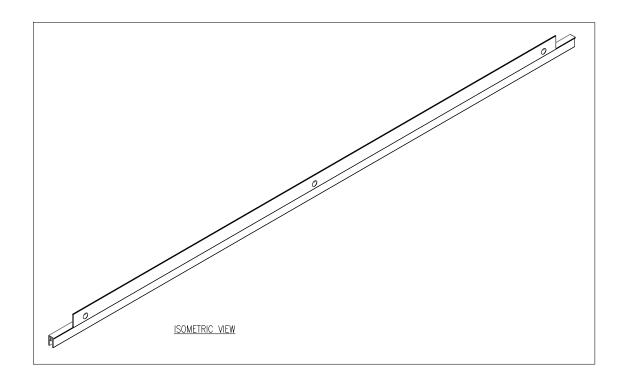


AIR BLOCK MOUNTING RAIL



DUCT RAIL SECTION





NOTES:

- 1. COMPLY WITH ALL APPLICABLE NATIONAL AND LOCAL ELECTRICAL REGULATIONS.
- 2. REFER TO PRODUCT DOCUMENTATION FOR ADDITIONAL DETAILS PRIOR TO INSTALLATION AND SITE PREPARATION WORK.
- 3. ALL DIMENSIONS ARE IN MILLIMETERS [INCHES].

THIS DRAWING AND SPECIFICATIONS HEREIN ARE THE PROPERTY OF SCHNEIDER ELECTRIC AND SHALL NOT BE COPIED, REPRODUCED OR USED IN WHOLE OR IN PART, AS THE BASIS FOR THE MANUFACTURE OR SALE OF ITEMS WITHOUT WRITTEN PERMISSION FROM SCHNEIDER ELECTRIC. THIS DRAWING IS BASED UPON LATEST AVAILABLE INFORMATION AND IS SUBJECT TO CHANGE WITHOUT NOTICE.



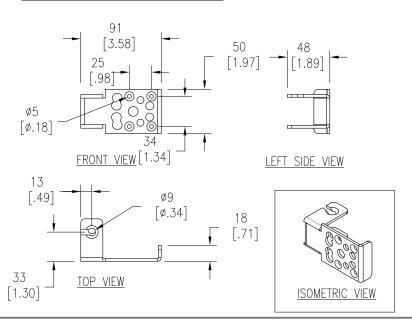
THEE	
Eco-Aisle (TM) Aisle Containment	System
DUCT MOUNTING RAIL	,
AIR BLOCK MOUNTING RAIL	

DWG NO: AC	DC2300	0-2301	REV.
DRAWN BY:	K.NAGENDRA	04-JUL-13	FIR
ENGINEER USTIN	SHI/MARK MENG	04-JUL-13	AN(

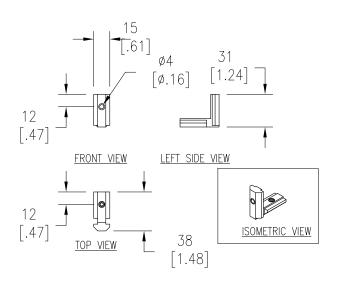
PROJECT: SUBMITTAL DRAWINGS SHEET 3 OF 5 APPROVED BYAARON GRAFF

04-JUL-13

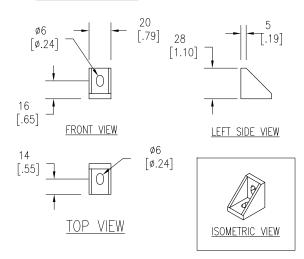
BRKT MOUNT VERTICAL PANEL



DUCT CORNER BRKT

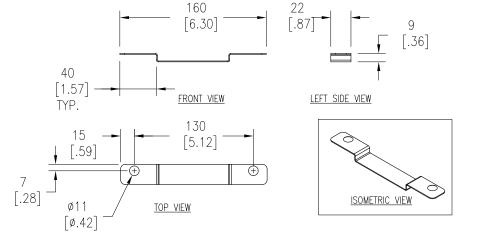


CORNER BRACKET



ACDC2300-2301

DUCT WIRE HARNESS COVER



- 1. COMPLY WITH ALL APPLICABLE NATIONAL AND LOCAL ELECTRICAL REGULATIONS.
- 2. REFER TO PRODUCT DOCUMENTATION FOR ADDITIONAL DETAILS PRIOR TO INSTALLATION AND SITE PREPARATION WORK.
- 3. ALL DIMENSIONS ARE IN MILLIMETERS [INCHES].

THIS DRAWING AND SPECIFICATIONS HEREIN ARE THE PROPERTY OF SCHNEIDER ELECTRIC AND SHALL NOT BE COPIED, REPRODUCED OR USED IN WHOLE OR IN PART, AS THE BASIS FOR THE MANUFACTURE OR SALE OF ITEMS WITHOUT WRITTEN PERMISSION FROM SCHNEIDER ELECTRIC. THIS DRAWING IS BASED UPON LATEST AVAILABLE INFORMATION AND IS SUBJECT TO CHANGE WITHOUT NOTICE.

Schneider Electric

Eco—Aisle (TM) Aisle Containment System DUCT MOUNTING RAIL BRKT MTG VERTICAL PANEL & BRKTS

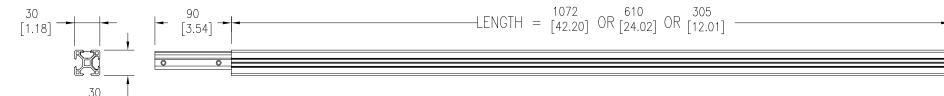
DRAWN BY: K.NAGENDRA 04-JUL-13 FIRS: ENGINEERUSTIN SHI/MARK MENG 04-JUL-13 ANGLE PRO

PROJECT: SUBMITTAL DRAWINGS SHEET 4 OF 5

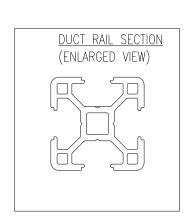
APPROVED BYAARON GRAFF 04-JUL-13



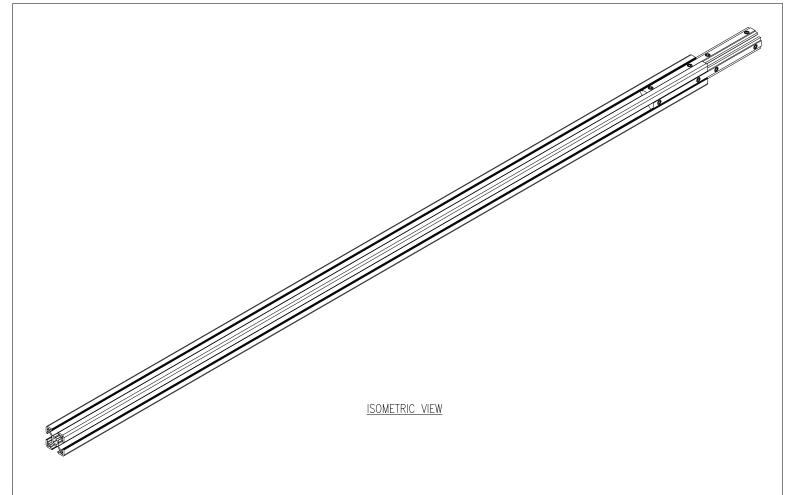
ACDC2300-2301



LEFT SIDE VIEW



[1.18] FRONT VIEW



- 1. COMPLY WITH ALL APPLICABLE NATIONAL AND LOCAL ELECTRICAL REGULATIONS.
- 2. REFER TO PRODUCT DOCUMENTATION FOR ADDITIONAL DETAILS PRIOR TO INSTALLATION AND SITE PREPARATION WORK.
- 3. ALL DIMENSIONS ARE IN MILLIMETERS [INCHES].

THIS DRAWING AND SPECIFICATIONS HEREIN ARE THE PROPERTY OF SCHNEIDER ELECTRIC AND SHALL NOT BE COPIED, REPRODUCED OR USED IN WHOLE OR IN PART, AS THE BASIS FOR THE MANUFACTURE OR SALE OF ITEMS WITHOUT WRITTEN PERMISSION FROM SCHNEIDER ELECTRIC. THIS DRAWING IS BASED UPON LATEST AVAILABLE INFORMATION AND IS SUBJECT TO CHANGE WITHOUT NOTICE.



o-Aisle	(TM) DUCT	Aisle MOU	Conto NTING	inment RAII	Sy

DUCT RAIL WITH 180mm CORNER

DWG NO:	ACDC2300-2301	REV.

FIRST DRAWN BY: K.NAGENDRA 04-JUL-13 ENGINEERUSTIN SHI/MARK MENG

PROJECT: SUBMITTAL DRAWINGS SHEET 5 OF 5 APPROVED BYAARON GRAFF

ANGLE 04-JUL-13