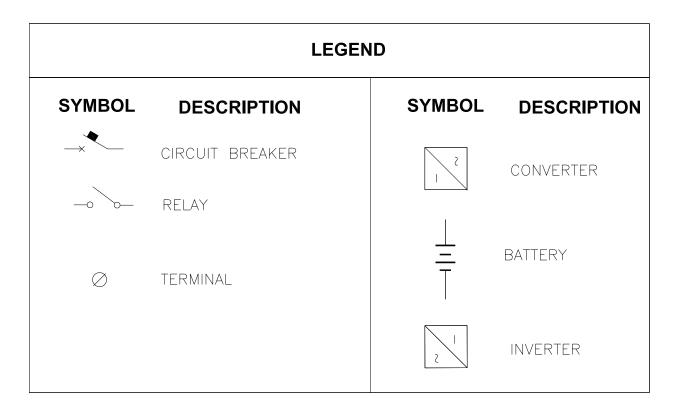
Smart-UPS On-Line

Sheet No.	Component /Detail	Description
1	Draw ing Guide	Smart-UPS-Online SRT2200RMXLI+SRT72RMBP 220/230/240V
2	Isometric View	Smart-UPS-Online SRT2200RMXLI+SRT72RMBP 220/230/240V
3	Main Mechanical	Smart-UPS-Online SRT2200RMXLI+SRT72RMBP 220/230/240V
4	XBP Isometric View	Smart-UPS-Online SRT2200RMXLI+SRT72RMBP 220/230/240V
5	XBP Main Mechanical	Smart-UPS-Online SRT2200RMXLI+SRT72RMBP 220/230/240V
6	Bayed Isometric View	Smart-UPS-Online SRT2200RMXLI+SRT72RMBP 220/230/240V
7	Bayed Main Mechanical	Smart-UPS-Online SRT2200RMXLI+SRT72RMBP 220/230/240V
8	System One Line Diagram	Smart-UPS-Online SRT2200RMXLI+SRT72RMBP 220/230/240V



THIS DRAWING AND SPECIFICATIONS HEREIN ARE THE PROPERTY OF SCHNEIDER ELECTRIC AND SHALL NOT BE COPIED, REPRODUCED OR USED IN WHOLE OR IN PART, AS THE BASIS FOR THE MANUFACTURE OR SALE OF ITEMS WITHOUT WRITTEN PERMISSION FROM SCHNEIDER ELECTRIC. THIS DRAWING IS BASED UPON LATEST AVAILABLE INFORMATION AND IS SUBJECT TO CHANGE WITHOUT NOTICE.

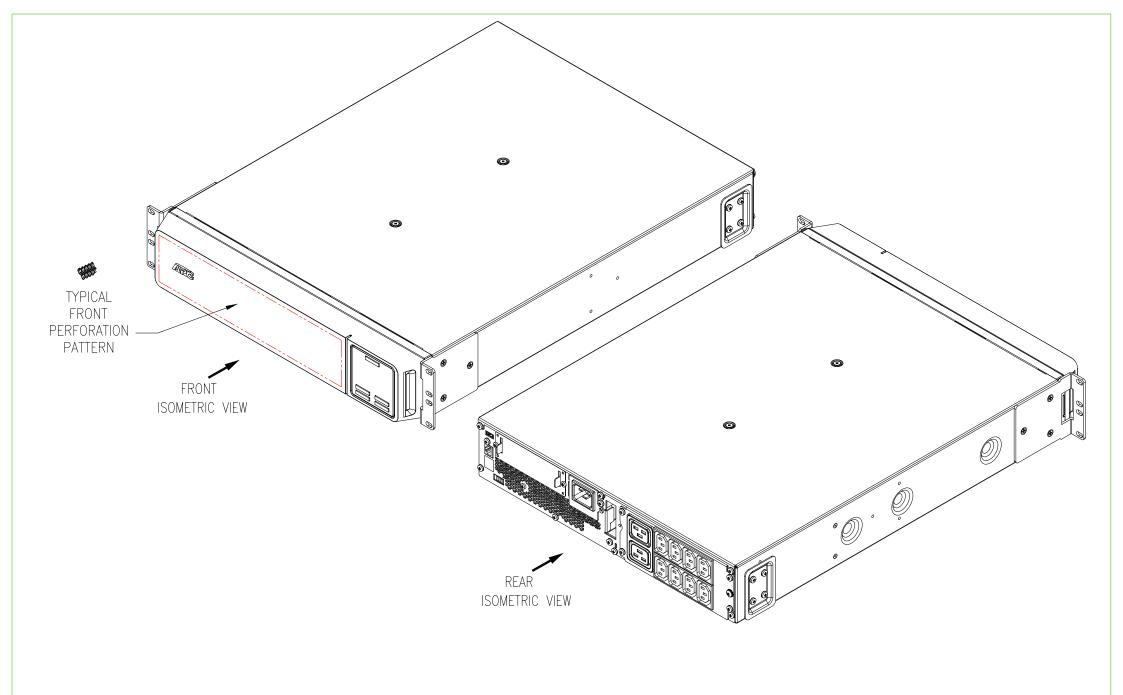


INPUT: 220/230/240V, 3W (L+N+G) OUTPUT: 220/230/240V, (8)IEC 320 C13, (2)IEC 320 C19		DWG NO: SRT2200RMXLI+SRT72RMBP		
		DRAWN: C KRISHNA	04-N0V-15	
		ENGINEER: SHANE LEE/WILSON CHEN	04-N0V-15	
	PROJECT: DRAWINGS SHEET 1 OF 8	APPROVED: SHANE LEE/WILSON CHEN	04-N0V-15	

04-NOV-15 FIRST

04-NOV-15 ANGLE

04-NOV-15 PROJECTION



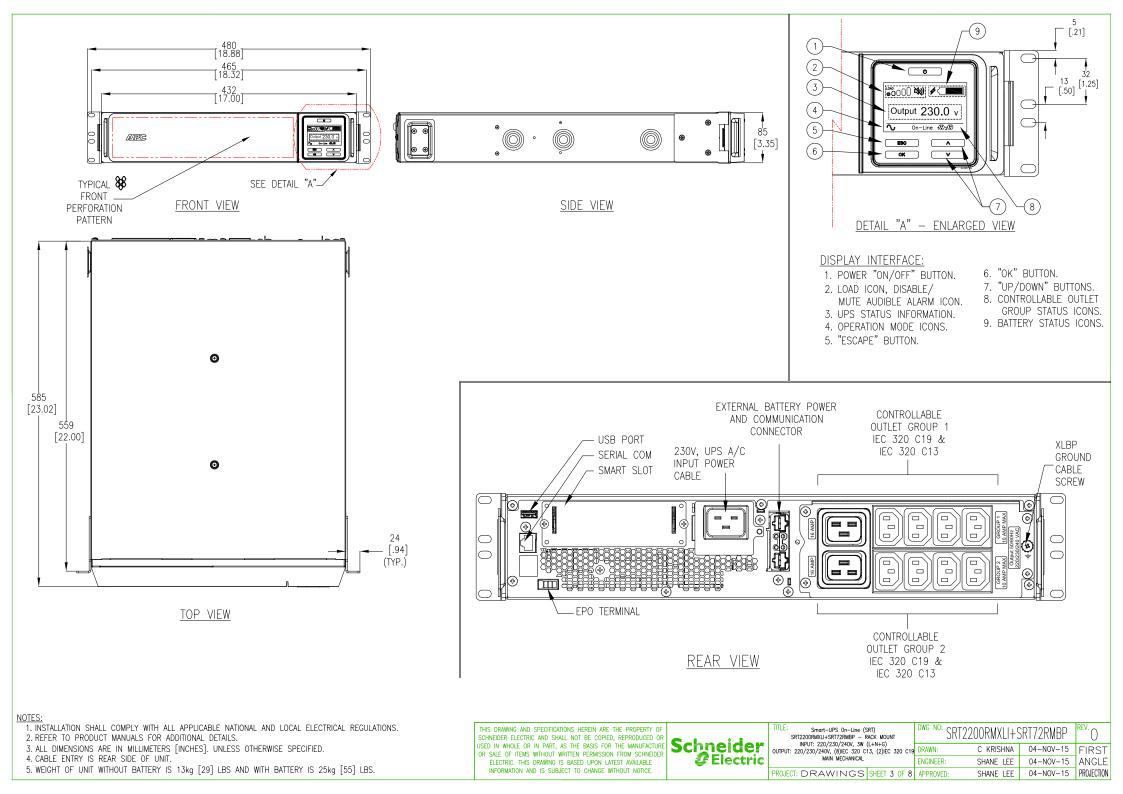
NOTES:

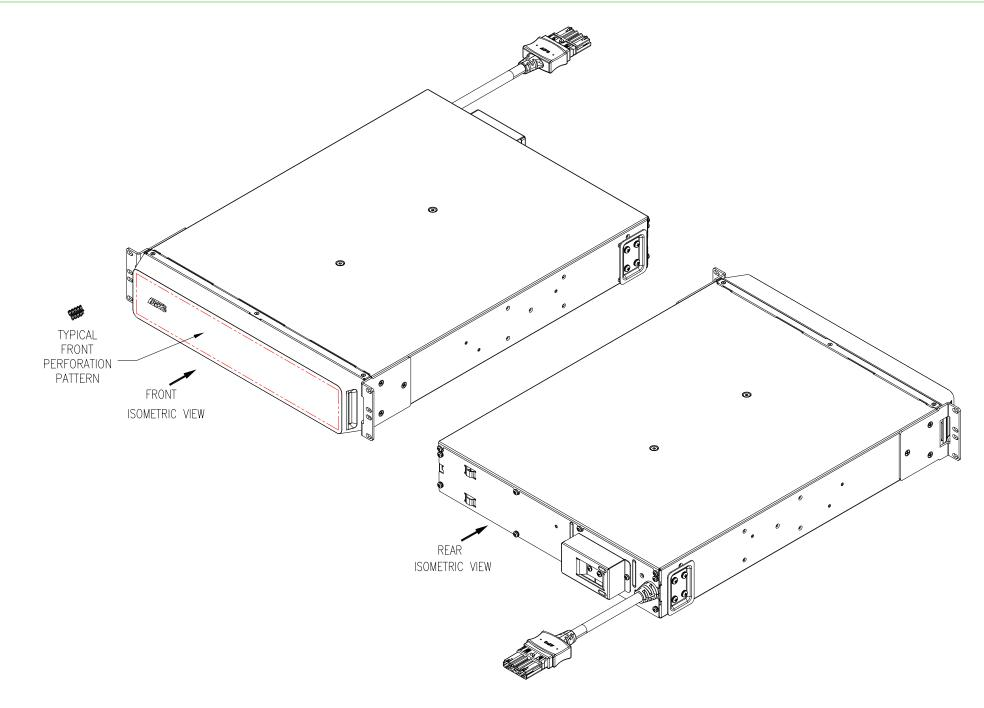
1. INSTALLATION SHALL COMPLY WITH ALL APPLICABLE NATIONAL AND LOCAL ELECTRICAL REGULATIONS.
2. REFER TO PRODUCT MANUALS FOR ADDITIONAL DETAILS.

THIS DRAWING AND SPECIFICATIONS HEREIN ARE THE PROPERTY OF SCHNEIDER ELECTRIC AND SHALL NOT BE COPIED, REPRODUCED OR USED IN WHOLE OR IN PART, AS THE BASIS FOR THE MANUFACTURE OR SALE OF ITEMS WITHOUT WRITTEN PERMISSION FROM SCHNEIDER ELECTRIC. THIS DRAWING IS BASED UPON LATEST AVAILABLE INFORMATION AND IS SUBJECT TO CHANGE WITHOUT NOTICE.



	DWG NO: SRT22	REV.		
INPUT: 220/230/240V, 3W (L+N+G) DUTPUT: 220/230/240V, (8)IEC 320 C13, (2)IEC 320 C19	DRAWN:	C KRISHNA	04-NOV-15	FIRS
ISOMETRIC VIEWS	ENGINEER:	SHANE LEE	04-N0V-15	ANGL
PROJECT: DRAWINGS SHEET 2 OF 8	APPROVED:	SHANE LEE	04-N0V-15	PROJECTIO





NOTES:

1. INSTALLATION SHALL COMPLY WITH ALL APPLICABLE NATIONAL AND LOCAL ELECTRICAL REGULATIONS.

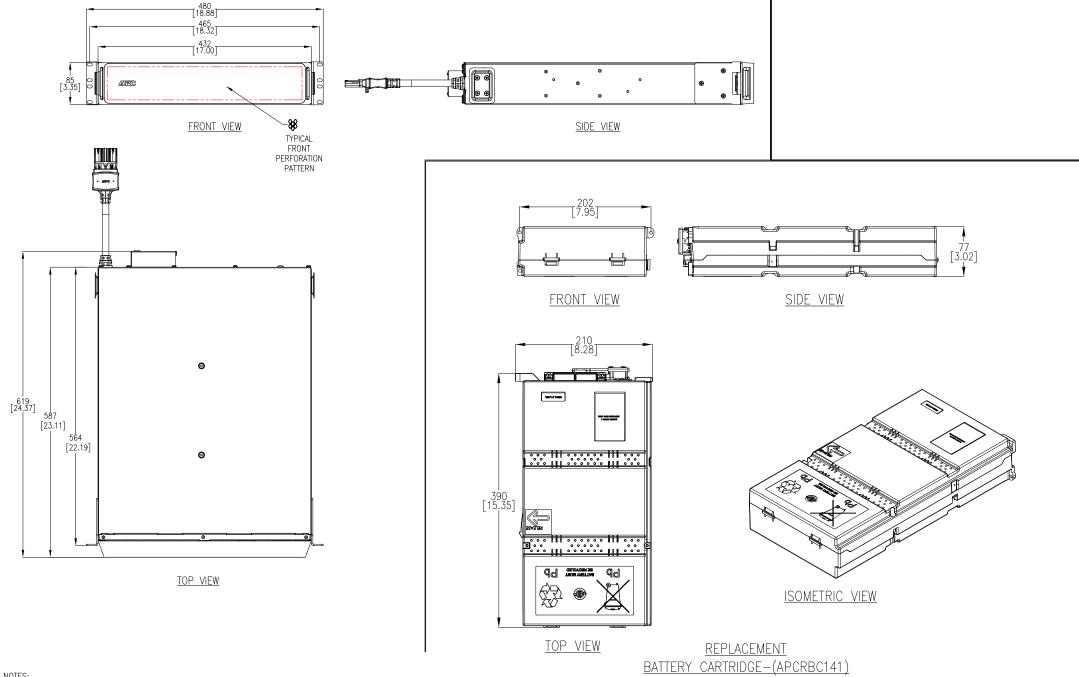
2. REFER TO PRODUCT MANUALS FOR ADDITIONAL DETAILS.

3. ALL DIMENSIONS ARE IN MILLIMETERS [INCHES]. UNLESS OTHERWISE SPECIFIED.

THIS DRAWING AND SPECIFICATIONS HEREIN ARE THE PROPERTY OF SCHNEIDER ELECTRIC AND SHALL NOT BE COPIED, REPRODUCED OR USED IN WHOLE OR IN PART, AS THE BASIS FOR THE MANUFACTURE OR SALE OF ITEMS WITHOUT WRITTEN PERMISSION FROM SCHNEIDER ELECTRIC. THIS DRAWING IS BASED UPON LATEST AVAILABLE INFORMATION AND IS SUBJECT TO CHANGE WITHOUT NOTICE.



TITLE: Smart-UPS On-Line (SRT) SRT12200RMXLI+SRT72RMBP - RACK MOUNT INPUT: 220/230/240V, (SW (L+N+G) OUTPUT: 220/230/240V, (SIGE 320 C13, (2))EC 320 C19 XBP SOMETRIC VIEWS		DWG NO: SRT2200RMXLI+SRT72RMBP			REV.
		DRAWN:	C KRISHNA	04-NOV-15	FIRST
		ENGINEER:	SHANE LEE	04-NOV-15	ANGLE
PROJECT: DRAWINGS	SHEET 4 OF 8	APPROVED:	SHANE LEE	04-N0V-15	PROJECTION



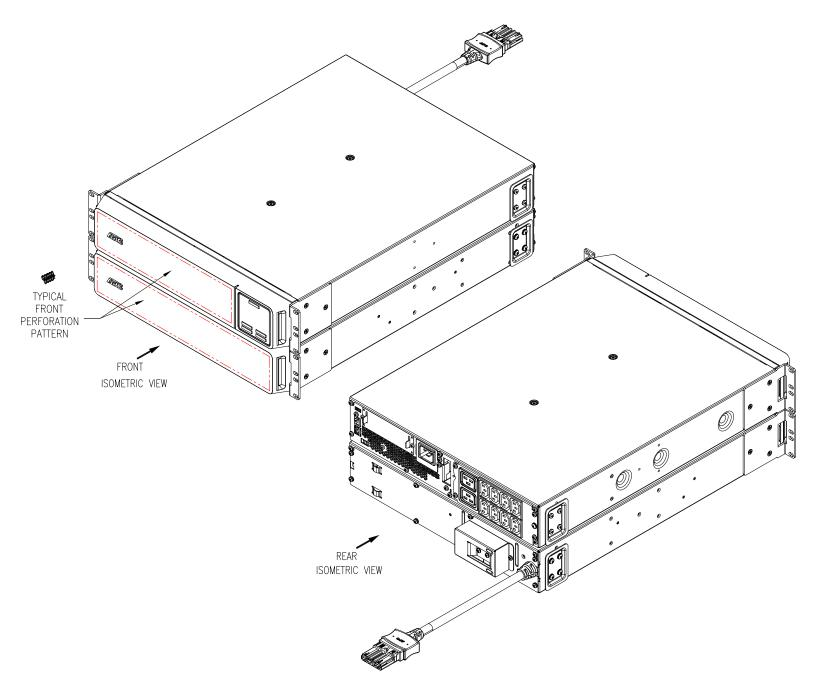
- 1. INSTALLATION SHALL COMPLY WITH ALL APPLICABLE NATIONAL AND LOCAL ELECTRICAL REGULATIONS.
- 2. REFER TO PRODUCT MANUALS FOR ADDITIONAL DETAILS.
- 3. ALL DIMENSIONS ARE IN MILLIMETERS [INCHES]. UNLESS OTHERWISE SPECIFIED. 4. CABLE ENTRY IS REAR SIDE OF UNIT.
- 5. WEIGHT OF UNIT IS 33.9kg [74.7] LBS.
- 6. THE BATTERY PACK HARNESS LENGTH IS 500 mm [19.7 INCHES]

THIS DRAWING AND SPECIFICATIONS HEREIN ARE THE PROPERTY OF SCHNEIDER ELECTRIC AND SHALL NOT BE COPIED, REPRODUCED OR JSED IN WHOLE OR IN PART, AS THE BASIS FOR THE MANUFACTURE OR SALE OF ITEMS WITHOUT WRITTEN PERMISSION FROM SCHNEIDER ELECTRIC. THIS DRAWING IS BASED UPON LATEST AVAILABLE INFORMATION AND IS SUBJECT TO CHANGE WITHOUT NOTICE.



,	ITLE:	
:	XBP MAIN MECHANICAL & REPLACEMENT BATTERY CARTRIDGE-(APCRBC141)	
	PROJECT: DRAWINGS SHEET 5 OF 8	ĺ

SRT	NEV. ()		
DRAWN:	C KRISHNA	04-NOV-15	FIRST
ENGINEER:	SHANE LEE	04-NOV-15	ANGLE
APPROVED:	SHANE LEE	04-N0V-15	PROJECTION



- NOTES:

 1. INSTALLATION SHALL COMPLY WITH ALL APPLICABLE NATIONAL AND LOCAL ELECTRICAL REGULATIONS.

 2. REFER TO PRODUCT MANUALS FOR ADDITIONAL DETAILS.

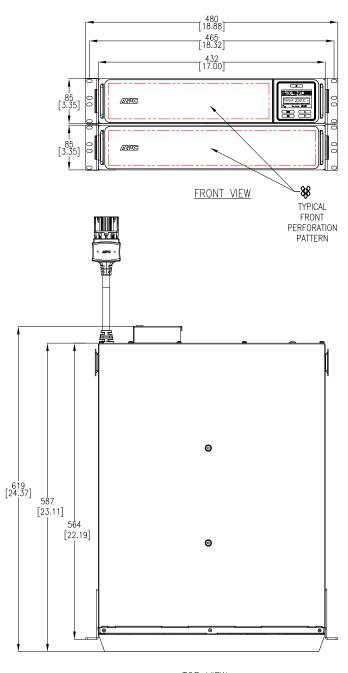
 3. ALL DIMENSIONS ARE IN MILLIMETERS [INCHES]. UNLESS OTHERWISE SPECIFIED.

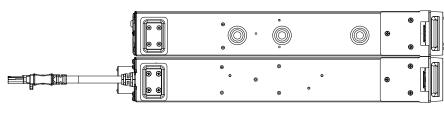
THIS DRAWING AND SPECIFICATIONS HEREIN ARE THE PROPERTY OF SCHNEIDER ELECTRIC AND SHALL NOT BE COPIED, REPRODUCED OR USED IN WHOLE OR IN PART, AS THE BASIS FOR THE MANUFACTURE OR SALE OF ITEMS WITHOUT WRITTEN PERMISSION FROM SCHNEIDER ELECTRIC. THIS DRAWING IS BASED UPON LATEST AVAILABLE INFORMATION AND IS SUBJECT TO CHANGE WITHOUT NOTICE.



TITLE:		DWG NO: SRT2200RMXLI+SRT72RMBP			REV.
		DRAWN:	C KRISHNA	04-NOV-15	FIRST
BAYED ISOMETRIC VIEW	rs .	ENGINEER:	SHANE LEE	04-NOV-15	ANGLE
PROJECT: DRAWINGS	SHEET 6 OF 8	APPROVED:	SHANE LEE	04-N0V-15	PROJECTION

FIRST ANGLE PROJECTION





SIDE VIEW

TOP VIEW

- NOTES:

 1. INSTALLATION SHALL COMPLY WITH ALL APPLICABLE NATIONAL AND LOCAL ELECTRICAL REGULATIONS.
- 2. REFER TO PRODUCT MANUALS FOR ADDITIONAL DETAILS.
- 3. ALL DIMENSIONS ARE IN MILLIMETERS [INCHES]. UNLESS OTHERWISE SPECIFIED.

THIS DRAWING AND SPECIFICATIONS HEREIN ARE THE PROPERTY OF SCHNEIDER ELECTRIC AND SHALL NOT BE COPIED, REPRODUCED OR USED IN WHOLE OR IN PART, AS THE BASIS FOR THE MANUFACTURE OR SALE OF ITEMS WITHOUT WRITTEN PERMISSION FROM SCHNEIDER ELECTRIC. THIS DRAWING IS BASED UPON LATEST AVAILABLE INFORMATION AND IS SUBJECT TO CHANGE WITHOUT NOTICE.



TITLE: Smart-UPS On-Line (SRT) SRT2200RMXL+SRT72RMBP - RACK MOUNT INPUT: 220/230/240V, 3W (L+N+C) OUTPUT: 220/230/240V, (8) EC 320 C13, (2) EC 320 C19	DWG NO: SRT220
	DRAWN:
BAYED MAIN MECHANICAL	ENGINEER:

200RMXLI+SRT72RMBP 04-NOV-15 FIRST C KRISHNA SHANE LEE 04-NOV-15 ANGLE 04-NOV-15 PROJECTION PROJECT: DRAWINGS SHEET 7 OF 8 APPROVED: SHANE LEE

UTILITY SOURCE (PROVIDED BY OTHERS) 220/230/240VAC (L+N+G), 50/60Hz, 1ø 16A EXTERNAL BATTERY PACK UPS MODULE (XBP) (OPTIONAL) ! UPTO 10 ! PACKS BYP. RELAY 主 Τ INV. INTERNAL RELAY BATTERY OUTPUT DISTRIBUTION PANEL 220/230/240VAC (L+N+G), 50/60Hz,1ø SOG1 SOG2 RELAY RELAY 16AMP 16AMP IEC C19 -0 (Yoy) (0.0)IEC C13 GROUP 2 GROUP 1 10AMP MAX 10AMP MAX OUTPUT 50/60Hz 220/230/240 VAC

- 1. INSTALLATION MUST COMPLY WITH ALL APPLICABLE NATIONAL, STATE AND LOCAL CODES.
- 2. REFER TO PRODUCT DOCUMENTATION FOR ADDITIONAL DETAILS PRIOR TO INSTALLATION AND SITE PREPARATION WORK.
- 3. DRAWING DEPICTS POWER SYSTEM CONNECTIONS AND IS NOT REPRESENTATIVE OF PHYSICAL LAYOUT. PLEASE REFER TO MECHANICAL DRAWINGS FOR MORE SPECIFIC PHYSICAL DATA.
- \triangle 4. UTILITY SOURCE MUST BE 1¢, 220/230/240VAC (L+N+G), 50/60Hz PROVIDED BY OTHERS.
- Δ 5. DASHED LINES BETWEEN UTLITY SOURCE AND THE UNIT REPRESENTS THE IEC C20 INPUT CORD SET PROVIDED WITH THE UNIT.
- Δ6. ADDITIONAL EXTERNAL BATTERY PACKS (UP TO 10), CAN BE CONNECTED TO INCREASE THE RUN TIME FURTHER.
- Δ7. OUTPUT DISTRIBUTION PANEL CONTAINS SWITCHABLE OUTPUT GROUPS. REFER TO INSTALLATION MANUAL FOR DETAILED INSTRUCTIONS.
- Δ8. OPTIONAL PDU PANELS CAN BE PURCHASED SEPARATELY & INSTALLED TO PROVIDE ALTERNATIVE LOAD CONNECTIONS.
- 9. INPUT I THD < 5% AT FULL LOAD
- 10. OUTPUT V THD < 2% LINEAR LOAD, <5% NON LINEAR LOAD
- 11. OUTPUT POWER-FACTOR IS 0.9 AT FULL LOAD

THIS DRAWING AND SPECIFICATIONS HEREIN ARE THE PROPERTY OF SCHNEIDER ELECTRIC AND SHALL NOT BE COPIED, REPRODUCED OR JSED IN WHOLE OR IN PART, AS THE BASIS FOR THE MANUFACTURE OR SALE OF ITEMS WITHOUT WRITTEN PERMISSION FROM SCHNEIDER ELECTRIC. THIS DRAWING IS BASED UPON LATEST AVAILABLE INFORMATION AND IS SUBJECT TO CHANGE WITHOUT NOTICE.



(L+N+G), 1ø

			DWG NO: SRT2200RMXLI+SRT72RMBP		
INPUT: 220/230/240V, 3W (L+N+G) OUTPUT: 220/230/240V, (8)IEC 320 C13, (2)IEC 320 C19 SYSTEM ONE LINE DIAGRAM		DRAWN:	C KRISHNA	04-NOV-15	
		ENGINEER:	WILSON CHEN	04-NOV-15	
	PROJECT: DRAWINGS	SHEET 8 OF 8	APPROVED:	WILSON CHEN	04-N0V-15

04-NOV-15 ANGLE

04-NOV-15 PROJECTION

04-N0V-15 NA