# **Product Environmental Profile**

### **2G 10AX 2WAY SWITCH**





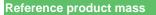


09/2017 ENVPEP1709002\_V1-EN

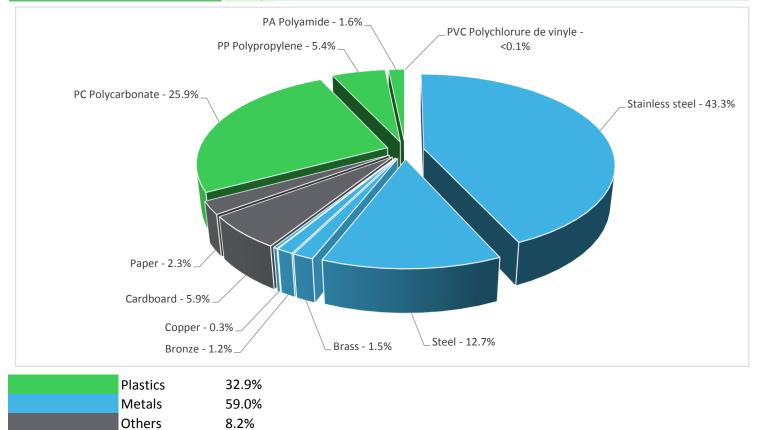
## **General information**

Representative product	2G 10AX 2WAY SWITCH - GGBL1022
Description of the product	The main purpose of the Lisse 2 gang 2 way switch, rated at 10AX 230V AC product range is to give a solution for the control of Electricity.
Functional unit	Establish, support and interrupt for 20 years rated currents in normal conditions of circuit characterized by the current lth = 10A, including any conditions specified for overload in operation characterized by the current le = 10A, for the operating voltage Ue = 230V for a specified time with IP20 protection in accordance BS EN 60669-1 standard.

## Constituent materials



131.7 g including the product, its packaging and additional elements and accessories



# **Substance assessment**

Products of this range are designed in conformity with the requirements of the RoHS directive (European Directive 2011/65/EU of 8 June 2011) and do not contain, or only contain in the authorised proportions, lead, mercury, cadmium, hexavalent chromium or flame retardants (polybrominated biphenyls - PBB, polybrominated diphenyl ethers - PBDE) as mentioned in the Directive

As the products of the range are designed in accordance with the RoHS Directive (European Directive 2002/95/EC of 27 January 2003), they can be incorporated without any restriction in an assembly or an installation subject to this Directive.

Details of ROHS and REACH substances information are available on the Schneider-Electric Green Premium website <a href="http://www2.schneider-electric.com/sites/corporate/en/products-services/green-premium/green-premium.page">http://www2.schneider-electric.com/sites/corporate/en/products-services/green-premium/green-premium.page</a>

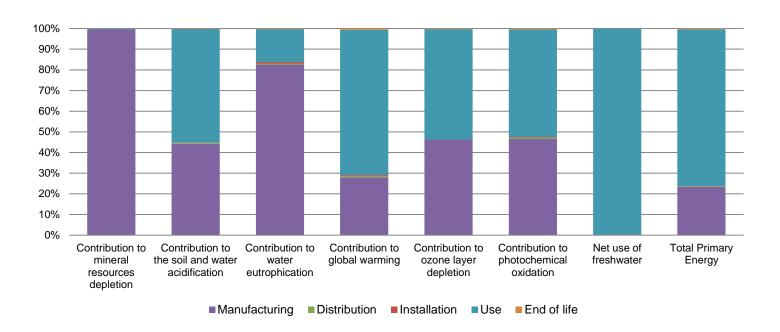
# Additional environmental information

The 2G 10AX 2WAY SWITCH presents the following relevent environmental aspects							
Manufacturing	Manufactured at a Schneider Electric production site ISO14001 certified						
	timized, based on the European Union's packaging directive						
Distribution	stribution Packaging weight is 10.8 g, consisting of cardboard (72.39%), PVC seal tape (0.01%), paper (27.60%)						
	Product distribution optimised by setting up local distribution centres						
Installation	The product does not require special installation procedure and requires little to no energy to install. The disposal of the packaging materials is accounted during the installation phase (including transport to disposal).						
Use	The product does not require special maintenance operations.						
	End of life optimized to decrease the amount of waste and allow recovery of the product components and materials						
End of life	No special end-of-life treatment required. According to countries' practices this product can enter the usual end-of-life treatment process.						
	Recyclability potential: 65%	Based on "ECO'DEEE recyclability and recoverability calculation method" (version V1, 20 Sep. 2008 presented to the French Agency for Environment and Energy Management: ADEME).					

# **Environmental impacts**

Reference life time	20 years					
Product category	Switches					
Installation elements	No special components needed					
Use scenario	oad rate: 50% of In lse time rate: 30% of RLT					
Geographical representativeness	Europe					
Technological representativeness	The main purpose of the Lisse 2 gang 2 way switch, rated at 10AX 230V AC product range is to give a solution for the control of Electricity.					
	Manufacturing	Installation	Use	End of life		
Energy model used	Energy model used: T&J Electric Shenzhen Limited, China	Electricity grid mix; AC; consumption mix, at consumer; < 1kV; EU-27	Electricity grid mix; AC; consumption mix, at consumer; < 1kV; EU-27	Electricity grid mix; AC; consumption mix, at consumer; < 1kV; EU-27		

Compulsory indicators	2G 10AX 2WAY SWITCH - GGBL1022						
Impact indicators	Unit	Total	Manufacturing	Distribution	Installation	Use	End of Life
Contribution to mineral resources depletion	kg Sb eq	7.13E-05	7.11E-05	0*	0*	1.78E-07	0*
Contribution to the soil and water acidification	kg SO <sub>2</sub> eq	1.56E-02	6.89E-03	7.76E-05	1.68E-06	8.57E-03	3.60E-05
Contribution to water eutrophication	kg PO <sub>4</sub> 3- eq	3.25E-03	2.69E-03	1.79E-05	2.29E-05	5.17E-04	9.62E-06
Contribution to global warming	kg CO <sub>2</sub> eq	2.92E+00	8.17E-01	1.70E-02	1.34E-02	2.05E+00	1.70E-02
Contribution to ozone layer depletion	kg CFC11 eq	2.51E-07	1.16E-07	3.44E-11	3.55E-11	1.34E-07	7.91E-10
Contribution to photochemical oxidation	kg C₂H₄ eq	9.05E-04	4.21E-04	5.54E-06	3.16E-06	4.71E-04	3.79E-06
Resources use	Unit	Total	Manufacturing	Distribution	Installation	Use	End of Life
Net use of freshwater	m3	7.47E+00	1.89E-02	0*	0*	7.45E+00	0*
Total Primary Energy	MJ	5.41E+01	1.27E+01	2.40E-01	0*	4.10E+01	1.77E-01



Optional indicators		2G 10AX 2W	AY SWITCH - GG	BL1022			
Impact indicators	Unit	Total	Manufacturing	Distribution	Installation	Use	End of Life
Contribution to fossil resources depletion	MJ	3.48E+01	1.11E+01	2.39E-01	5.04E-03	2.33E+01	1.61E-01
Contribution to air pollution	m³	2.41E+02	1.51E+02	7.23E-01	1.07E-01	8.84E+01	1.27E+00
Contribution to water pollution	m³	2.09E+02	1.19E+02	2.79E+00	5.96E-01	8.47E+01	1.48E+00
Resources use	Unit	Total	Manufacturing	Distribution	Installation	Use	End of Life
Use of secondary material	kg	3.77E-03	3.77E-03	0*	0*	0*	0*
Total use of renewable primary energy resources	MJ	5.63E+00	4.17E-01	0*	0*	5.22E+00	0*
Total use of non-renewable primary energy resources	MJ	4.85E+01	1.22E+01	2.40E-01	0*	3.58E+01	1.77E-01
Use of renewable primary energy excluding renewable primary energy used as raw material	MJ	5.47E+00	2.56E-01	0*	0*	5.22E+00	0*
Use of renewable primary energy resources used as raw material	MJ	1.61E-01	1.61E-01	0*	0*	0*	0*
Use of non renewable primary energy excluding non renewable primary energy used as raw material	MJ	4.68E+01	1.06E+01	2.40E-01	0*	3.58E+01	1.77E-01
Use of non renewable primary energy resources used as raw material	MJ	1.63E+00	1.63E+00	0*	0*	0*	0*
Use of non renewable secondary fuels	MJ	0.00E+00	0*	0*	0*	0*	0*
Use of renewable secondary fuels	MJ	0.00E+00	0*	0*	0*	0*	0*
Waste categories	Unit	Total	Manufacturing	Distribution	Installation	Use	End of Life
Hazardous waste disposed	kg	5.51E+00	5.34E+00	0*	0*	1.07E-03	1.64E-01
Non hazardous waste disposed	kg	8.18E+00	5.10E-01	0*	1.11E-02	7.66E+00	0*
Radioactive waste disposed	kg	5.43E-03	3.12E-04	0*	0*	5.11E-03	8.49E-07
Other environmental information	Unit	Total	Manufacturing	Distribution	Installation	Use	End of Life
Materials for recycling	kg	9.14E-02	1.30E-02	0*	0*	0*	7.84E-02
Components for reuse	kg	0.00E+00	0*	0*	0*	0*	0*
Materials for energy recovery	kg	2.16E-03	2.74E-04	0*	0*	0*	1.88E-03
Exported Energy	MJ	1.70E-03	0*	0*	1.70E-03	0*	0*

<sup>\*</sup> represents less than 0.01% of the total life cycle of the reference flow

Life cycle assessment performed with EIME version EIME v5.6.0.1, database version 2016-11 in compliance with ISO14044.

The use phase is the life cycle phase which has the greatest impact on the majority of environmental indicators (based on compulsory indicators).

#### ENVPEP1709002\_V1-EN - Product Environmental Profile - 2G 10AX 2WAY SWITCH

Please note that the values given above are only valid within the context specified and cannot be used directly to draw up the environmental assessment of an installation.

Registration number ENVPEP1709002\_V1-EN Drafting rules PCR-ed3-EN-2015 04 02

Date of issue 09/2017 Supplemented by PSR-0005-ed2-EN-2016 03 29

Validity period 5 years Information and reference documents www.pep-ecopassport.org

Independent verification of the declaration and data

nternal X External

The elements of the present PEP cannot be compared with elements from another program.

Document in compliance with ISO 14021:2016 « Environmental labels and declarations - Self-declared environmental claims (Type II environmental labelling) »

Schneider Electric Industries SAS

Country Customer Care Center http://www.schneider-electric.com/contact

35, rue Joseph Monier

CS 30323

F- 92506 Rueil Malmaison Cedex

RCS Nanterre 954 503 439 Capital social 896 313 776 €

www.schneider-electric.com

Published by Schneider Electric

ENVPEP1709002\_V1-EN © 2017 - Schneider Electric – All rights reserved

09/2017