
Product Environmental Profile

10A 250V 5 PIN SOCKET WITH 2A USB CHARGER

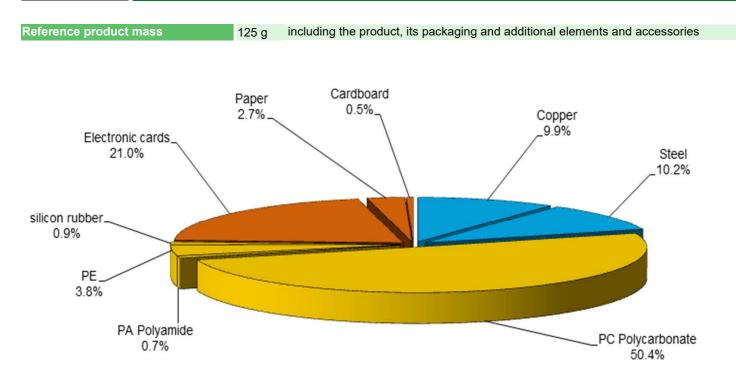




General information

Representative product	10A 250V 5 PIN SOCKET WITH 2A USB CHARGER -E8342610USB_WD_C1
Description of the product	10A 250V 5 Pin Socket with 2A USB Charger
Functional unit	Make available during 20 years which to convert power for 10A 250V 5 pin socket into 2A, 5V USB charger

Constituent materials



Substance assessment

Products of this range are designed in conformity with the requirements of the RoHS directive (European Directive 2011/65/EU of 8 June 2011) and do not contain, or only contain in the authorised proportions, lead, mercury, cadmium, hexavalent chromium or flame retardants (polybrominated biphenyls - PBB, polybrominated diphenyl ethers - PBDE) as mentioned in the Directive

As the products of the range are designed in accordance with the RoHS Directive (European Directive 2002/95/EC of 27 January 2003), they can be incorporated without any restriction in an assembly or an installation subject to this Directive.

Details of ROHS and REACH substances information are available on the Schneider-Electric Green Premium website http://www2.schneider-electric.com/sites/corporate/en/products-services/green-premium/green-premium.page

E

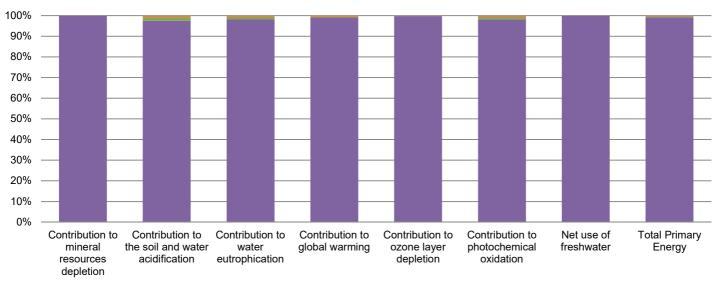
Additional environmental information

The 10A 250V 5 PIN SOCKET WITH 2A USB CHARGER presents the following relevent environmental aspects						
Manufacturing	Manufactured at a Schneider Electric production site ISO14001 certified					
	Weight and volume of the packaging optimized, based on the European Union's packaging directive					
Distribution	Packaging weight is 8.4 g, consisting of PE bag(48%),Cardboard(9%),paper(43%)					
	Product distribution optimised by setting up local distribution centres					
Installation	Reference E8342610USB_WD_C1 does not require any installation operations.					
	End of life optimized to decrease the amount of waste and allow recovery of the product components and materials					
End of life	No special end-of-life treatment required. According to countries' practices this product can enter the usual end-of- life treatment process.					
	Recyclability potential:16%Based on "ECO'DEEE recyclability and recoverability calculation method" (version V1, 20 Sep. 2008 presented to the French Agency for Environment and Energy Management: ADEME).					

Q Environmental impacts

Reference life time	20 years						
Product category	Passive products - non-continuous operation						
Installation elements	No special components needed						
Use scenario	Product dissipation is 4.5 W full load, loading rate is 43% and service uptime percentage is 80						
Geographical representativeness	China						
Technological representativeness	10A 250V 5 Pin Socket with 2A USB Charger						
	Manufacturing	Installation	Use	End of life			
Energy model used	Energy model used: China	Electricity mix; AC; consumption mix, at consumer; 220V; CN	Electricity mix; AC; consumption mix, at consumer; 220V; CN	Electricity mix; AC; consumption mix, at consumer; 220V; CN			

Compulsory indicators	10A 250V 5 PIN SOCKET WITH 2A USB CHARGER - E8342610USB_WD_C1							
Impact indicators	Unit	Total	Manufacturing	Distribution	Installation	Use	End of Life	
Contribution to mineral resources depletion	kg Sb eq	7.79E-04	7.79E-04	0*	0*	0*	0*	
Contribution to the soil and water acidification	$kg SO_2 eq$	4.41E-03	4.30E-03	7.36E-05	1.99E-06	0*	3.59E-05	
Contribution to water eutrophication	kg PO4 ³⁻ eq	1.63E-03	1.61E-03	1.70E-05	4.98E-07	0*	1.05E-05	
Contribution to global warming	kg CO ₂ eq	3.81E+00	3.77E+00	1.61E-02	7.74E-04	0*	2.08E-02	
Contribution to ozone layer depletion	kg CFC11 eq	4.28E-07	4.27E-07	0*	4.48E-11	0*	8.73E-10	
Contribution to photochemical oxidation	$kg \ C_2 H_4 \ eq$	5.16E-04	5.07E-04	5.25E-06	2.12E-07	0*	3.68E-06	
Resources use	Unit	Total	Manufacturing	Distribution	Installation	Use	End of Life	
Net use of freshwater	m3	2.09E-02	2.09E-02	0*	0*	0*	1.68E-05	
Total Primary Energy	MJ	5.48E+01	5.44E+01	2.28E-01	1.10E-02	0*	1.91E-01	



■Manufacturing ■Distribution ■Installation ■Use ■End of life

Optional indicators		10A 250V 5	PIN SOCKET WIT	H 2A USB CH	ARGER - E83	42610USB_	_WD_C1
Impact indicators	Unit	Total	Manufacturing	Distribution	Installation	Use	End of Life
Contribution to fossil resources depletion	MJ	4.42E+01	4.38E+01	2.27E-01	9.01E-03	0*	1.57E-01
Contribution to air pollution	m³	3.51E+02	3.49E+02	6.86E-01	7.05E-02	0*	1.26E+00
Contribution to water pollution	m³	6.70E+02	6.66E+02	2.65E+00	7.84E-02	0*	1.56E+00
Resources use	Unit	Total	Manufacturing	Distribution	Installation	Use	End of Life
Use of secondary material	kg	1.16E-02	1.16E-02	0*	0*	0*	0*
Total use of renewable primary energy resources	MJ	1.42E+00	1.42E+00	3.04E-04	0*	0*	1.89E-04
Total use of non-renewable primary energy resources	MJ	5.34E+01	5.29E+01	2.28E-01	1.09E-02	0*	1.90E-01
Use of renewable primary energy excluding renewable primary energy used as raw material	MJ	1.35E+00	1.35E+00	3.04E-04	0*	0*	1.89E-04
Use of renewable primary energy resources used as raw material	MJ	6.69E-02	6.69E-02	0*	0*	0*	0*
Use of non renewable primary energy excluding non renewable primary energy used as raw material	MJ	5.07E+01	5.03E+01	2.28E-01	1.09E-02	0*	1.90E-01
Use of non renewable primary energy resources used as raw material	MJ	2.68E+00	2.68E+00	0*	0*	0*	0*
Use of non renewable secondary fuels	MJ	0.00E+00	0*	0*	0*	0*	0*
Use of renewable secondary fuels	MJ	0.00E+00	0*	0*	0*	0*	0*
Waste categories	Unit	Total	Manufacturing	Distribution	Installation	Use	End of Life
Hazardous waste disposed	kg	3.55E+00	3.33E+00	0*	9.41E-03	0*	2.14E-01
Non hazardous waste disposed	kg	7.16E-01	7.15E-01	5.73E-04	0*	0*	5.23E-04
Radioactive waste disposed	kg	5.77E-04	5.76E-04	4.08E-07	0*	0*	8.47E-07
Other environmental information	Unit	Total	Manufacturing	Distribution	Installation	Use	End of Life
Materials for recycling	kg	2.62E-02	3.33E-03	0*	4.14E-03	0*	1.87E-02
Components for reuse	kg	0.00E+00	0*	0*	0*	0*	0*
Materials for energy recovery	kg	3.75E-03	4.76E-04	0*	4.60E-05	0*	3.23E-03
Exported Energy	MJ	0.00E+00	0*	0*	0*	0*	0*

* represents less than 0.01% of the total life cycle of the reference flow

Life cycle assessment performed with EIME version EIME v5.5, database version 2015-04.

The manufacturing phase is the life cycle phase which has the greatest impact on the majority of environmental indicators (based on compulsory indicators).

Please note that the values given above are only valid within the context specified and cannot be used directly to draw up the environmental assessment of an installation.

Registration N°		ENVPEP1610004_V1	Drafting rules	PCR-ed3-EN-2015 04 02		
Date of issue		10/2016	Supplemented by	PSR-0005-ed2-EN-2016 03 29		
Validity period		5 years	Information and reference	www.pep-ecopassport.org		
Independent verifica	ation of	the declaration and data, in complia	nce with ISO 14025 : 2010			
nternal X External						
The elements of the	preser	nt PEP cannot be compared with ele	ements from another program.			
Document in compli declarations »	ance w	ith ISO 14025 : 2010 « Environment	tal labels and declarations. Type III env	vironmental		

http://www2.schneider-electric.com/sites/corporate/en/support/operations/local-operations/local-operations.page

35, rue Joseph Monier

CS 30323

F- 92506 Rueil Malmaison Cedex RCS Nanterre 954 503 439 Capital social 896 313 776 €

www.schneider-electric.com

ENVPEP1610004_V1

Published by Schneider Electric

© 2016 - Schneider Electric – All rights reserved

10/2016