
Lexcom / Infraplus CL-C5e Copper LAN Cable CAT.5e U/UTP 4P LSZH

Product Environmental Profile







Product Environmental Profile - PEP

Product overview

The main function of the LexCom / Infraplus Copper LAN Cable product range is to cover transmission needs for the of gigabit over Ethernet protocols over LAN (Local Area Network) cabling installation within Buildings & Data Centres.

This range consists of copper cable designed & manufactured to transmit the following categories protocols in accordance with the international standards for Cat 3, Cat 5, Cat 5e, Cat 6, Cat 6_A & Cat 7_A at 100Ohms at the appropriate MHz frequencies.

The representative product used for the analysis is the Copper LAN Cable Cat.5e U/UTP 4P LSZH, 500m reel, Ref: VDIC115218.

The environmental impacts of this referenced product are representative of the impacts of the other products of the range which are developed with the similar technology.

The extrapolation rules are described in the following chapters.

The environmental analysis was performed in conformity with ISO14040.

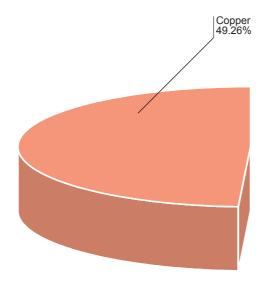
This analysis takes the stages of the life cycle of the product into account.

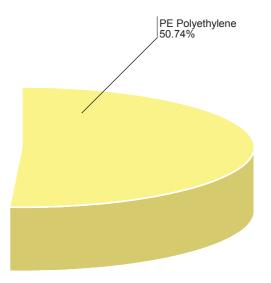
Constituent materials •

The weight of the Copper LAN cable product range is from 25g and 31g per metre not including packaging.

It is 28,42g for the Copper LAN Cable Cat.5e U/UTP 4P LSZH, 500m reel. (Ref: VDIC115218)

The constituent materials are distributed as follows:





Substance assessment

Products of this range are designed in conformity with the requirements of the ROHS directive (European Directive 2002/95/EC of 27 January 2003) and do not contain, or in the authorised proportions, lead, mercury, cadmium, chromium hexavalent, flame retardant (polybromobiphenyles PBB, polybromodiphenylthers PBDE) as mentionned in the Directive.

Manufacturing

Copper LAN Cable Cat.5e U/UTP 4P LSZH, 500m reel is manufactured at a production site which complies with the regulations governing industrial sites

Distribution

The weight and volume of the packaging have been reduced, in compliance with the European Union's packaging directive.

The Copper LAN Cable Cat.5e U/UTP 4P LSZH, 500m reel packaging weight is 2,7g per cable meter.

It consists of Steel (Electrogalvanised Coil) 0,62g, Wood (Glued laminated timber) 1,44g, Cardboard (Duplex-Triplex) 0,64g.

The product distribution flows have been optimised by setting up local distribution centres close to the market areas.



Product Environmental Profile - PEP

Utilization i

The products of the LexCom / Infraplus Copper LAN Cable range do not generate environmental pollution requiring special precautionary measures (noise, emissions, and so on) in using phase.

The dissipated power depends on the conditions under which the product is implemented and used.

This dissipated power is insignificant versus power used by the customer application for the LexCom / Infraplus Copper LAN Cable product range.

End of life

At end of life, the products in the LexCom / Infraplus Copper LAN Cable have been optimized to decrease the amount of waste and valorise the components and materials of the product in the usual end of life treatment process.

The design has been achieved so as components are able to enter the usual end of life treatment. The product doesn't need any specific depollution process.

The potential of recyclability of the products has been evaluated using the Codde" recyclability and recoverability calculation method" (version V1, 20 Sep. 2008) and published by ADEME (French Agency for Environment and Energy Management).

By this method, this product range doesn't contain recyclable materials as the lack of processes for recycling these plastics types.

Environmental impacts

This product range is included in the category Energy passing product (assumed lifetime service is 20 years and using scenario: Loading rate is 100% and uptime percentage is 100%).

The EIME (Environmental Impact and Management Explorer) software, version 4.0, and its database, version 10.0 were used for the life cycle assessment (LCA).

The calculation has been done on one metre of Copper LAN Cable Cat.5e U/UTP 4P LSZH, 500m reel, Ref: VDIC115218. The electrical power model used is European.

The environmental impacts were analysed for the Manufacturing (M) phases, including the processing of raw materials, and for the Distribution (D) and Utilisation (U) phases.

Presentation of the environmental impacts

Environmental indicators	Short	Unit	For 1 metre of Copper LAN Cable Cat.5e U/UTP 4P LSZH, 500m reel, Ref: VDIC115218			
			S = M + D + U	M	D	U
Raw material depletion	RMD	Y-1	4.037E ⁻¹⁶	3.997E ⁻¹⁶	4.003E ⁻¹⁸	0.00E+00
Energy depletion	ED	MJ	2.835	2.598	2.364E-01	0.00E+00
Water depletion	WD	dm³	1.611	1.58	3.098E ⁻⁰²	0.00E ⁺⁰⁰
Global warming potential	GWP	g ~CO ₂	1.499E ⁺⁰²	1.365E ⁺⁰²	13.452	0.00E ⁺⁰⁰
Ozone depletion	OD	g ~CFC-11	6.468E ⁻⁰⁵	5.664E ⁻⁰⁵	8.039E ⁻⁰⁶	0.00E ⁺⁰⁰
Air toxicity	AT	m³	8.226E ⁺⁰⁴	7.947E ⁺⁰⁴	2.786E ⁺⁰³	0.00E ⁺⁰⁰
Photochemical ozone creation	POC	g ~C ₂ H ₄	9.365E ⁻⁰²	8.170E ⁻⁰²	1.194E ⁻⁰²	0.00E ⁺⁰⁰
Air acidification	AA	g ~H⁺	7.267E ⁻⁰²	7.077E ⁻⁰²	1.904E ⁻⁰³	0.00E ⁺⁰⁰
Water toxicity	WT	dm³	1.186E ⁺⁰²	20.659	97.977	0.00E+00
Water Eutrophication	WE	g ~PO ₄	2.246E ⁻⁰³	1.951E ⁻⁰³	2.951E ⁻⁰⁴	0.00E ⁺⁰⁰
Hazardous waste production	HWP	kg	4.303E ⁻⁰⁴	4.240E ⁻⁰⁴	6.341E ⁻⁰⁶	0.00E ⁺⁰⁰

The life cycle analysis shows that the manufacturing phase (M) is the life cycle phase which has the greatest impact on the majority of environmental indicators. The environmental parameters of this phase have been optimized at the design stage.



Product Environmental Profile - PEP

System approach i

As the product of the range are designed in accordance with the ROHS Directive (European Directive 2002/95/EC of 27 January 2003), they can be incorporated without any restriction within an assembly or an installation submitted to this Directive.

Please note that the environmental impacts of the product depend on the use and installation conditions of the product. Impacts values given above are only valid within the context specified and cannot be directly used to draw up the environmental assessment of the installation.

Glossary i

Raw Material Depletion (RMD)

Energy Depletion (ED)

Water Depletion (WD)

Global Warming Potential (GWP)

Ozone Depletion (OD)

Photochemical Ozone Creation (POC)

Air Acidification (AA)

Hazardous Waste Production (HWP)

Air Toxicity (AT)

Water Toxicity (WT)

Water Eutrophication (WE)

This indicator quantifies the consumption of raw material during the life cycle of the product. It is expressed as the fraction of natural resources that disappear each year, with respect to all the annual reserves of this material.

This indicator gives the quantity of energy consumed, whether it will be from fossil, hydroelectric, nuclear or other resources. This indicator takes into account the energy from the material produced during combustion. It is expressed in MJ.

This indicator calculates the volume of water consumed, including drinking water and water from industrial resources. It is expressed in m³.

The global warming of the planet is the results of the increase of the green house effect due to the sunlight reflected by the earth's surface being absorbed by certain gases known as "greenhouse-effect" gases. This effect is quantified in gram equivalent CO_{\circ} .

This indicator defines the contribution to the phenomenon of the disappearance of the stratospheric ozone layer due to the emission of certain specific gases. This effect is expressed in gram equivalent of CFC-11

This indicator quantifies the contribution to the smog phenomenon (the photochemical oxidation of certain gases which generates ozone) and is expressed in gram equivalent of ethylene (C_2H_4) .

The acid substances present in the atmosphere are carried by the rains. A high level of acidity in rain can cause damage to forests. The contribution of acidification is calculated using the acidification potentials of the substances concerned and is expressed in mole equivalent of H*.

This indicator gives the quantity of waste, produced along the life cycle of the product (manufacturing, distribution, use, including production of energy), that requires special treatments. It is expressed in kg.

This indicator calculates the air toxicity in a human environment, taking into account the usually accepted concentrations tolerated for several gases ant the quantity released. It gives a volume of bad air, expressed in m³.

This indicator calculates the water toxicity taking into consideration the usually accepted concentrations tolerated for several substances and the quantity released. It is expressed as a volume of bad water in dm³.

Eutrophication is a natural process defined, as the enrichment in mineral salts of marine or lake waters, or a process accelerated by human intervention, defined as the enrichment in nutritive elements (phosphorous compounds, nitrogen compounds and organic matter). This indicator calculates the water eutrophication of lakes and marine waters by the release of specific substances in the effluents. It is expressed in grams equivalency of PO43-(phosphate).



We are committed to safeguarding our planet by "Combining innovation and continuous improvement to meet the new environmental challenges".

Schneider Electric Industries SAS 35 rue Joseph Monier 92500 Rueil-Malmaison France www.schneider-electric.com This document is based on ISO14020 which relates to the general principles of environmental declarations and the ISO14025 relating to type III environmental declarations.

Produced according to the instructions in the Product Environmental Profiles Drafting Guide version V5.