
Catalog | June 2024





Modicon M262

IIoT-ready logic/motion controller for performance machines



Life Is On



Modicon

Discover Modicon

Edge control for Industrial IoT

Modicon IIoT-native edge controllers manage complex interfaces across assets and devices or directly into the cloud, with embedded safety and cybersecurity. Modicon provides performance and scalability for a wide range of industrial applications up to highperformance multi-axis machines and high-available redundant processes.

Explore our offer

- Modicon HVAC Controllers
- Modicon PLC
- Modicon Motion Controllers
- Modicon PAC
- <u>Modicon I/O</u>
- Modicon Networking
- Modicon Power Supply
- Modicon Wiring
- Modicon Safety


Life Is 🛈 n





Quick access to product information

Get technical information about your product



Each commercial reference presented in a catalog contains a hyperlink. Click on it to obtain the technical information of the product:

- Characteristics, Dimensions and drawings, Mounting and clearance, Connections and schemas, Performance curves
- Product image, Instruction sheet, User guide, Product certifications, End of life manual

Find your catalog

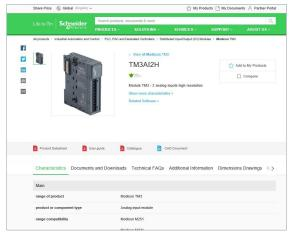


- > With just 3 clicks, you can access the Industrial Automation and Control catalogs, in both English and French
- > Consult digital automation catalogs at Digi-Cat Online

Select your training



Find the right <u>Training</u> for your needs on our Global website
 Locate the training center with the selector tool, using this <u>link</u>





- Up-to-date catalogs
- Embedded product selectors,360° pictures
- Optimized search by commercial references

Life Is On



Schn

Content

Modicon® M262

IIoT-ready logic/motion controller for performance machines

Int	roduction to EcoStruxure Machine page 2
Se	election guide: controllers for industrial machines
Ma	achine automation
	Presentation
-	Digitization, Flexibility and scalability
	Efficiency, Motion, Protection
	Targeted applications
	Embedded I/O page 10
	Extended I/O with modular I/O systems page 10
	Equipment page 10
	Performancepage 11
	Certifications and Standardspage 11
	Environmental characteristicspage 11
	Power supply characteristicspage 11
	Programmingpage 11
	Housing
	Connecting a Modicon M262 controller
	- to devicespage 12
	- to Modicon TM3 optimized I/O system page 12
	- to Modicon TM5 and Modicon TM7 High-performance I/O systems
	 to Modicon TM5 and Modicon TM7 safety I/O systems
	Embedded communication (Ethernet services)
	Additional communication (Smart communication modules) page 15
	Motion centric machine application development
	Scalable safety
	Selection guide for Modicon M262 controllers pages 18 and 19
-	Description Modicon M262 logic/motion controllers
	Modicon TMS Smart communication modules
	References
	Modicon M262 logic/motion controllers page 23
	Modicon TMS smart communication modules page 21
	Accessories
	Related product offers page 21
	Architectures
	with Modicon M262 logic controller page 22
	with Modicon M262 motion controller page 22
	Regulated power supply for industrial use, rail mounting page 23
	Product reference index

To be competitive in today's digital era, machine builders must be innovative. Smart machines, those that are better connected, more flexible, more efficient, and safe, are enabling machine builders to innovate in ways never before possible.

EcoStruxure, Schneider Electric's open, IoT-enabled architecture and platform, offers powerful solutions for the digital era. As part of this, EcoStruxure Machine brings powerful opportunities for machine builders and OEMs, empowering them to offer smart machines and compete in the new, digital era.

EcoStruxure Machine brings together key technologies for product connectivity and edge control on premises, and cloud technologies to provide analytics and digital services. EcoStruxure Machine helps you bring more innovation and added value to your customers throughout the entire machine life cycle.

Innovation at Every Level for Machines is full systems across three layers:

- Connected products

Our connected products for measuring, actuating, device level monitoring, and control adhere to open standards to provide unmatched integration opportunities and flexibility

Edge Control

We are IIoT-ready with a proven set of tested and validated reference architectures that enable the design of end-to-end open, connected, and interoperable systems based on industry standards. Ethernet and OPC UA facilitates IT/OT convergence meaning machine builders reap benefits from web interfaces and cloud.

- Apps, Analytics & Services

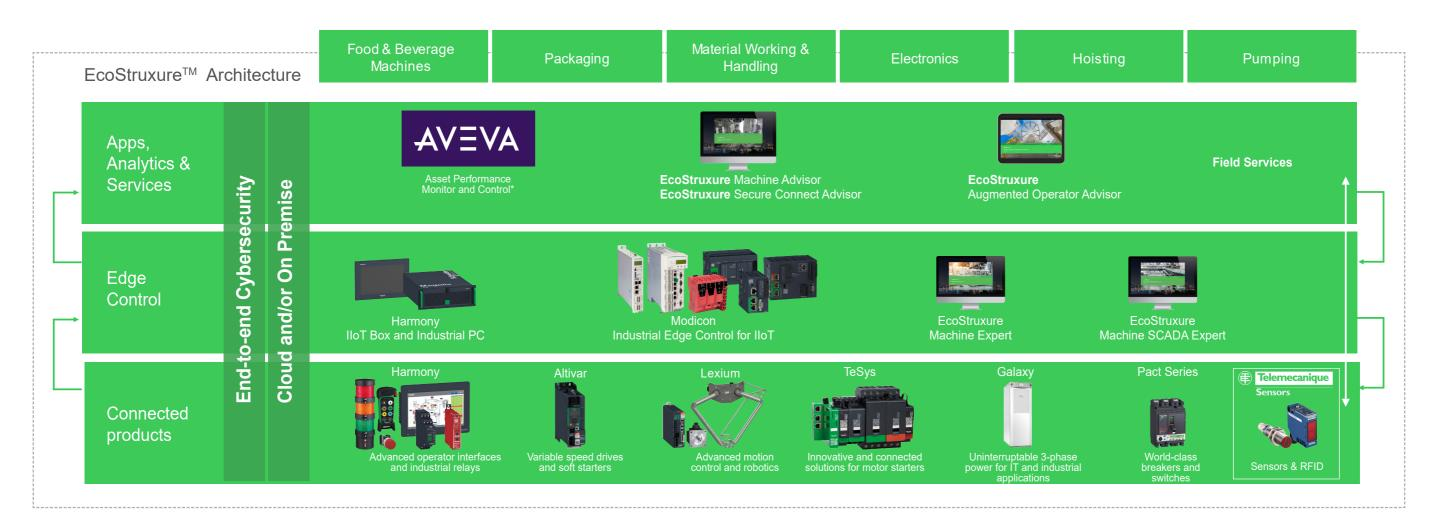
Seamless integration of machines to the IT layer allows the collection and aggregation of data ready for analysis – for machine builders and end users alike this means increased uptime and the ability to find information faster for more efficient operations and maintenance.

These levels are completely integrated from shop floor to top floor. And we have cloud offer and end-to-end cybersecurity wrapped around.

EcoStruxure Machine makes it easier for OEMs/ machine builders to offer their customers smarter machines. The advent of smart machines is driven by the changing needs of end users:

- Evolving workforce
- Reducing costs
- Dynamic markets
- Shorter life cycles
- Prioritizing safety and cybersecurity

Eco Struxure Machine



* The Schneider Electric industrial software business and AVEVA have merged to trade as AVEVA Group plc, a UK listed company. The Schneider Electric and Life is On trademarks are owned by Schneider Electric and are being licensed to AVEVA by Schneider Electric.

ers	EcoStruxure Machine provides one solution for the whole machine life cycle:
	 With Smart Design & Engineering the time to market is reduced by up to 30% using our automated engineering and the simulation capabilities
r :N	- During Commissioning & Operation of the machine, resources such as energy, material and loss can be improved, and with seamless integration to the IT world efficiency can be improved by up to 40%
	 Smart Maintenance & Services reduces the time

 Smart Maintenance & Services reduces the time for corrective actions up to 50% Selection guide

Modicon M262

IIoT-ready logic/motion controller for performance machines

Controllers for industrial machines

Applications	Туре	Logic controller			Logic/motion controller
	Specification	For hardwired architectures	For performance-demanding applications	For modular and distributed architectures	IIoT ready for performance machine
Performance		0.2 μs/inst	22 ns/inst	22 ns/inst	35 ns/inst
Memory		640 KB RAM, 2 MB Flash	64 MB RAM, 128 MB Flash	64 MB RAM, 128 MB Flash	192 MB RAM, 256 MB Flash
Supply voltage		24 V $=$ or 100240 V \sim	24 V $=$ or 100240 V \sim	24 V	24 V
Communication fieldbus and networks	Embedded	 EtherNet/IP Adapter Modbus TCP RS 232/RS 485 Serial Line USB mini-B programming port 	 EtherNet/IP Modbus TCP CANopen (master) and SAE J1939 Serial Line USB mini-B programming port 	 EtherNet/IP Modbus TCP CANopen (master) and SAE J1939 Serial Line USB mini-B programming port 	 EtherNet/IP Modbus TCP Sercos III Serial Line USB mini-B programming port
	OPC Unified Architecture (OPC UA)	-	Server	Server	Server (encrypted)Client (encrypted)
	Optional	1 Serial Line	EthernetProfibus DP	EthernetProfibus DP	Ethernet, EtherNet/IP Adapter CANopen Master
Embedded I/O	Input types	Up to 40 logic inputs 2 analog inputs	Up to 24 logic inputs	-	4 fast digital inputs
	Output types	Up to 16 relay outputs Up to 16 tansistor outputs	Up to 16 tansistor outputs	-	4 fast digital outputs
Synchronized axes		-	-	-	Up to 24 synchronized axes
Configuration software		EcoStruxure Machine Expert-Basic	EcoStruxure Machine Expert		
Compatible expansion I/O mo (Consult the catalog)	odule ranges				
(consult ine suiting)	Local I/O	 Modicon TM3 (<u>DIA3ED2140109EN</u>) 	 Modicon TM3 (<u>DIA3ED2140109EN</u>) 	 Modicon TM3 (<u>DIA3ED2140109EN</u>) 	 Modicon TM3 (<u>DIA3ED2140109EN</u>)
	Remote I/O	Modicon TM3 (<u>DIA3ED2140109EN)</u>	Modicon TM3 (DIA3ED2140109EN)	Modicon TM3 (DIA3ED2140109EN)	Modicon TM3 (DIA3ED2140109EN)
	Distributed I/O on Ethernet	 Modicon TM3 (<u>DIA3ED2140109EN</u>) 	 Modicon TM3 (<u>DIA3ED2140109EN</u>) Modicon TM5 (<u>DIA3ED2131204EN</u>) 	 Modicon TM3 (<u>DIA3ED2140109EN</u>) Modicon TM5 (<u>DIA3ED2131204EN</u>) 	 Modicon TM3 (<u>DIA3ED2140109EN</u>) Modicon TM5 (<u>DIA3ED2131204EN</u>)
	Distributed I/O on CANopen	-	Modicon TM3 (<u>DIA3ED2140109EN</u>)	Modicon TM3 (<u>DIA3ED2140109EN</u>)	Modicon TM5 (<u>DIA3ED2140109EN</u>) Modicon TM5 (<u>DIA3ED2131204EN</u>) Modicon TM5 (<u>DIA3ED2131204EN</u>) Modicon TM7 (<u>DIA3ED2140405EN</u>)
	Distributed I/O on Sercos	-	_	_	Modicon TM5 (DIA3ED2131204EN)
	 Distributed I/O on Modbus Serial Line 	Modicon TM3 (<u>DIA3ED2140109EN)</u>	 Modicon TM3 (<u>DIA3ED2140109EN</u>) 	Modicon TM3 (<u>DIA3ED2140109EN)</u>	Modicon TM3 (DIA3ED2140109EN)
	Safety I/O	Modicon TM3 (<u>DIA3ED2140109EN)</u>	Modicon TM3 (<u>DIA3ED2140109EN)</u>	Modicon TM3 (<u>DIA3ED2140109EN)</u>	 Modicon TM3 (DIA3ED2140109EN) Modicon TM5 (DIA3ED2131204EN) Modicon TM7 (DIA3ED2140405EN)
Controller range		Modicon M221/M221 Book	Modicon M241	Modicon M251	Modicon M262
More details on our website	Consult the catalogs	DIA3ED2140106EN	DIA3ED2140107EN	DIA3ED2140108EN	DIA3ED2180503EN
	Try the configuration tool		 Select your architecture of cont Usage and application Connectivity, services and IIOT and communication services) I/O and power supply 		

	Motion controller
nes	For automating machines/lines with 0 - 130 servo or robot axes
	0.52 ns/inst
	128 KB to 256 KB NV RAM, 512 MB DDR2 to 1 GB DDR3L
	24 V
	 EtherNet/IP Sercos III CANopen Profibus Profinet EtherCAT
	Server (encrypted)Client (encrypted)
	CANopenProfibus DPRT-Ethernet
	Up to 20 digital inputs Up to 16 touch probe inputs Up to 4 interrupt inputs Up to 2 analog inputs
	Up to 16 digital outputs Up to 2 analog outputs
	Up to 130 synchronized axes
	_
	-
	Modicon TM5 (<u>DIA3ED2131204EN</u>)
	Modicon TM3 (<u>DIA3ED2140109EN</u>) Modicon TM5 (<u>DIA3ED2131204EN</u>) Modicon TM7 (<u>DIA3ED2140405EN</u>)
	Modicon TM5 (DIA3ED2131204EN)
	-
	Modicon TM5 (<u>DIA3ED2131204EN</u>) Modicon TM7 (<u>DIA3ED2140405EN</u>)
	PacDrive LMC Eco, LMC Pro2

Presentation

Modicon M262

IIoT-ready logic/motion controller for performance machines Machine Automation

Mac	nine Automation			
Software	EcoStruxure Machi Advisor		sor Code Analysis	
Controllers	Expert - Basic For basic and compact machines	Expert For modular and distributed machines	Modicon M262	For Motion-centric machines, robots and lines
0/1	Modicon TM3 Optimize			icon TM5 and Modicon TM7 Performance I/O systems
Safety	Harmony XPS Universa safety module	al Modicon TM3 functional safety module	Modicon MCM modular safety controller	icon TM5 and Modicon TM7 Performance Safe I/O systems
The sallow	hine control scalability and consister y you to select the right on needs		 controllers and solutions bring a cons flexibility, performance, productivity at Modicon TM3 Optimized I/O system Modicon TM5 for more performance harsh environments: Both Performance 	ric machines with the PacDrive 3 offer, Modicon istent and scalable response to achieving nd digitization. for more compact and modular machines -demanding machines, with Modicon TM7 for nce I/O ranges (Modicon TM5 and Modicon olemented using Modicon TM5CSLC safety
Modi incre	edded Safety provides I icon M262 and PacDriv asing overall safety der mation	e 3 LMC controllers,	 suitable for small applications with 4-provided to controllers via a single with Modicon TM3 safety functional modul covering E-Stop functions and diagnet Modicon MCM modular safety control 	Iles are suitable for small applications ostics via TM3 I/O bus ollers are suitable for medium size applications ctions and diagnostics via Modbus TCP,
softw powe	those devices are mana vare, EcoStruxure Mac erful and collaborative er conment	hine Expert, a	 logic controllers EcoStruxure Machine Expert – Basic: logic controllers, an intuitive standalor technicians EcoStruxure Machine Advisor: a cloud 	r: an optional addon for programming safety a software for programming Modicon M221 ne environment accessible to basic skilled d-based services platform designed for machine n worldwide, monitor performance data and icing support costs by up to 50%

Modicon M262

IIoT-ready logic/motion controller for performance machines

Machine Automation

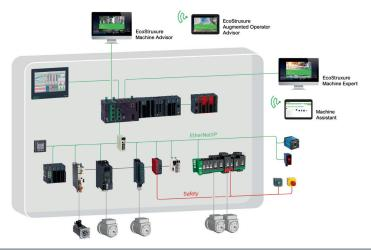
Machine Automation

Comprehensive Schneider offers for machine builders

> Lexium servo drives, motors and robotics are designed to control applications ranging from a single independent axis up to high-performance synchronized multi-axis machines requiring high-speed and precise positioning and movements



- > The Lexium offer is designed for a broad range of motion-centric machines in applications such as Packaging, Material Handling, Material Working, Food and **Beverage** and Electronics
- > Schneider Electric has developed Tested Validated & Documented Architectures (TVDA) applicable for generic machine control applications as well as for dedicated segment applications such as Packaging, Material Working, Material Handling, Hoisting, Pumping, or generic Machine Control applications



Choose Schneider Electric to help secure your investment and benefit from worldwide services at every step of your project



- > From planning and inception to modernization, we help ensure optimal technical and business performance. Our field service engineers combine 30+ years of manufacturer-level experience with the latest technology to bring innovation to every level of our offer and every step of your project.
- > Our machine control dedicated services empower you to maximize your business infrastructure and face increasingly stringent demands on productivity, safety, equipment availability and performance optimization.

Schneider



Modicon M262

IIoT-ready logic/motion controller for performance machines

Modicon M262, the IIoT-ready logic/motion controller for performance machines

As a Machine Builder, manufacturing machines with logic or motion control and moving into the Industry 4.0 era, you are looking for a controller with embedded cloud connectivity that offers cybersecurity capabilities and supports monitoring, analytics and predictive maintenance.

- > As the latest polyvalent controller for logic and motion with cloud protocols (MQTT(s), HTTP(s), JSON, OPC UA (Client/Server) and encryption (TLS), Modicon M262 is ready for you
- Modicon controllers are a key part of our EcoStruxure Machine that provides complete architectures from Connected Products, Edge Control to Apps, Analytics and services
- > Modicon M262 controllers embed Industrial Internet of Things (IIoT) protocols and encryption to provide direct cloud connectivity and digital services

Digitization

Integrate your machine in any cloud and on-premise environment



Machine to Plant

- Easily integrate machines into the production line and plant, thanks to open protocols
- Allow direct communication with the IT system: Connect to SCADA, MES, ERP, CMMS, Web browser, etc.

Via OPC UA, SQL, FTPs, HTTPs, SNMP, SNTP and PackML

0



Direct Machine to Cloud o

- Without additional gateway, benefit from cloud apps, analytics and services with EcoStruxure Machine Advisor
- MQTT and HTTP protocols, JSON and TLS encryption allow connection to other Schneider platforms or third-party cloud platforms
 Use HTTPs Methods (API) to exchange with cloud apps and take

Use https://documents.com/ advantage of IT capabilities such as email exchange, event management in calendar, interaction with social networks, weather information and much more Machine to Machine

 Improve machine interaction with bi-directional exchange between machines
 OPC UA Client/Server, NVL with Machine Expert protocol

> Machine to Human > Improve and reduce commissioning and maintenance times Web visu and Machine Assistant running on the Web server

 Machine to Device
 Connect to large number of devices thanks to open protocols
 EtherNet/IP, Modbus TCP, Sercos, Modbus SL and CANopen

Structured networking with up to 5 separate Ethernet ports (2 embedded in Modicon M262 and up to 3 additional ports with TMSES4) to allow easy integration into your plant, production line or cloud based solution, keeping networks separated and safe.

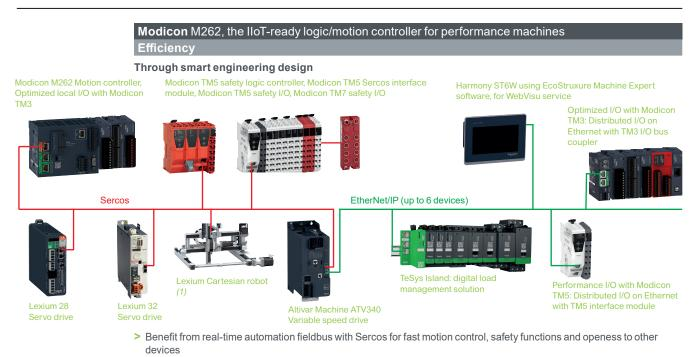


Performance I/O with Modicon TM5 I/O bus couplers (distributed I/O on Sercos, Ethernet, or CANopen)

- > Scalable performance Manage logic applications, synchronized motion, embedded safety and cloud connectivity in one controller
- I/O system adjusted to your needs, Optimized (Modicon TM3) for just enough architecture, or Performance (Modicon TM5) with high resolution, hot swap capability, etc.

Modicon M262

IIoT-ready logic/motion controller for performance machines



> One cable simplifies the architecture and fieldbus wiring. Manage EtherNet/IP and Sercos devices on the same cable





Machine Assistant: Web server



> Simplified commissioning and diagnostics without software installation – "Machine Assistant"

Motion

Overview of Modicon M262 motion controllers for CNC applications

> 3D / G-code editor according to DIN 66025 for motion design with parallel textual and graphical display and DXF import

- > CNC library with all function blocks for CNC editing
- > Interpolation functions from linear to spline
- > Path processing, including tool radius compensation, loop suppression, and angle rounding
- > Different speed profiles: Trapezoidal, Sigmoidal, Quadratic (Jerk-limited, S profile)
- > Definition of necessary path velocity (feed) and limits for acceleration, deceleration, and jerk
- > Online visualization for operating CNC machine tools
- Solution available on Modicon M262 motion controllers: TM262M05MESS8T, TM262M15MESS8T, TM262M25MESS8T and TM262M35MESS8T

Protection

Embedded safety and security functions: Help to protect people, machines, data and the environment



Meet safety regulations with embedded safety: Motion controller and safety logic controller

(1) Only 1 robot is allowed on M262



> Cybersecurity, including encrypted communications, network separation, Achilles certification, user access/ rights management, etc.




 Green Premium certified, our ecolabel compliant with environmental regulations. Find more information on our website



Modicon M262

IIoT-ready logic/motion controller for performance machines

Modicon M262 logic/motion controllers



Food & Beverage applications



Packaging applications



Material handling applications



Textile applications



Semiconductor applications



Hoisting applications



DIA3ED2140109EN

ref DIA3ED2131204EN DIA3ED2140405EN

Modicon M262 logic/motion controller offer is designed for performance-demanding machines; M262 controllers are IIoT-ready (MQTT, HTTP, OPC UA, TLS, etc.) and combine logic, motion and safety control applications.

- > TM262Leee for the logic control of multiple input and output arrangements
- > TM262Meee for the motion control of up to 24 synchronized axes, embedding a safety control application according to SIL3

Targeted applications

Modicon M262 logic/motion controllers are the ideal solution for industrial control processes in many fields of application, including the following:

- Food & Beverage: From compact to modular complete automation solutions for food and beverage machinery including robotics
- Packaging: Schneider Electric has automated more than 100,000 machines worldwide with benchmark Modicon controllers and PacDrive platforms
- > Material handling: Complete solutions far beyond basic technologies from logic, motion and drive controllers to Cartesian solutions
- > Textile: Proven technology for automating high-speed processes in textile production
- > Hoisting: Proven architectures according to EN ISO 13849-1 and technology-specific function blocks enhance productivity in industrial and construction cranes
- > Semiconductor: A wide range of automation and digitization solutions enables machine builders to develop new machines and lines faster and with more flexibility
- > General purpose: For machines requiring IIoT embedded connectivity or encrypted communication

Embedded I/O

- > Modicon M262 logic/motion controllers embed 4 fast digital inputs and 4 fast digital outputs, connected to the controller via removable spring terminal blocks on the controller front face (1):
 - Input types
 - Sink/Source, 24 VDC, 8.1 mA, filtered
 - Digital: Raise an event task in 20 µs on rising or falling edge or both, latch, capture position on encoder
 - Output types:
 - Source, 24 VDC, 50 to 200 mA, 3 μs
 - Fallback
 - All inputs and outputs have status LEDs.
- Modicon M262 motion controllers (TM262Moo) embed an encoder input (SSI or incremental)
 - 5 VDC or 24 VDC configurable power supply, 150 mA
 - SSI 100 or 200 kHz, 5 VDC

Extended I/O with modular I/O systems

Modicon M262 logic/motion controllers can be combined with Modicon TM3, Modicon TM5 and Modicon TM7 offers, allowing:

- An increased number of I/O: with Modicon TM3 expansion module offer, in local and remote I/O configurations
- Distributed I/O on communication networks:
- Optimized distributed I/O islands on Ethernet, CANopen, Modbus Serial Line with Modicon TM3
- Performance distributed I/O islands on Ethernet or Sercos III with Modicon TM5 and Modicon TM7

Equipment

Modicon M262 logic/motion controllers are equipped with:

- an integrated RTC
- a Run/Stop switch
- a NC alarm relay contact 24 VDC/2 A

(1) Removable spring terminal blocks are supplied with the controllers.

Schneider

Modicon M262

IIoT-ready logic/motion controller for performance machines

Modicon M262 logic/motion controllers

EtherNet/I	P and Modb	us/TCP de	vices	
Logic/motion controller	EtherNet/IP Max. number of devices	RPI (ms)	Modbus/TCP Max. number of devices	EtherNet/IP + Modbus/TCP Max. number of devices
TM262L01	64		64	96
TM262L10	64	40	64	96
TM262L20	64	20	64	128
TM262M05	64	40	64	96
TM262M15	64	40	64	96
TM262M25	64	20	64	128
TM262M35	64	20	64	128

Performance

- > Modicon M262 logic/motion controllers embed a dual-core processor:
 - Core 1 is dedicated to manage program tasks and offers maximum resources for real-time execution of the application code.
 - Core 2 is dedicated to execute communication tasks, which then have no further impact on the application execution performance.
- > They have a minimum cycle time of 500 µs, a 256 MB RAM memory that can store data and applications (32 MB for applications) and a 1 GB Flash memory for application and data backup. A SD card (up to 32 GB) can also be used in addition to embedded memories
- Performance of Modicon M262 controllers: 3 to 5 ns/instruction

Certifications and standards

- Modicon M262 controllers meet the requirements of the following certifications: CE, cULus HazLoc, RCM, EAC, Achilles L2, EU RO Mutual (Marine certification) (1), UKCA
- Modicon M262 controllers conform to the following standards:
- UL 61010-1, -2-201
- CSA C22.2 No. 61010-1, CSA C22.2 No. 61010-2-201, CSA C22.2 No. 213
- ANSI/ISA 12-12-01
- EN 61131-2

Environmental characteristics

- Ambient operating temperature:
 - Horizontal mounting: 20...60 °C (-4...140 °F)
 - Vertical mounting: 20...50 °C (-4...122 °F)
 - Flat mounting: 20...45 °C (-4...113 °F)
- Storage temperature: 40...85 °C (- 40...185 °F) -
- Relative humidity: 5...95% (non-condensing)
- Operating altitude: 0...2000 m (0...6,562 ft) Storage altitude: 0...3000 m (0...9,842 ft)

Power supply characteristics

Modicon M262 controllers are powered with a non-isolated 24 V DC power supply and have built-in overload protection.

- Voltage limit: 20.4.... 28.8 V c
- Immunity to micro-cuts (class PS-2): < 10 µs
- Max. consumption of controller during operation is 82 W

Programming

- > EcoStruxure Machine Expert is the machine builder's solution software for developing, configuring and commissioning machine controllers such as Modicon M262 and the entire machine in a single software environment, including logic control, motion control, remote I/O systems, safety control, motor control, HMI design and related network automation functions.
- > This software environment covers the entire engineering life-cycle with:
 - Collaborative team work and version management
 - IIoT and standard libraries integration -
 - Automatic testing (ETEST) and simulation
 - Code quality control (Machine Code Analysis)
 - Deployment and commissioning
 - Diagnostics and remote services
- In addition, EcoStruxure Machine Expert interacts with various engineering tools via open interfaces.
 - IEC 61131-3 programming languages: Instruction List (IL), Ladder Diagram (LD), Function Block Diagram (FBD), Sequential Function Chart/Grafcet (SFC), Structured Text (ST) and CFC (Continuous Function Chart)
 - Integrated fieldbus configurators
 - Expert diagnostic and debugging functions
 - Motion design, according to PLCopen Motion Control, as well as multiple capabilities for commissioning, maintenance and visualization

(1) EU RO Mutual (Marine certification) is not available for TM262L01MESE8T and TM262M05MESS8T controllers.

TM262L20	64	20		64		28
TM262M05	64	40		64	ę	96
TM262M15	64	40		64	9	96
TM262M25	64	20		64	1	28
TM262M35	64	20		64	1	28
Sercos, syr	nchronize	ed axes,	motion an	d one-ca	ble device	S
Sercos, syr Motion controller	No. of	Sercos	motion an Additional Sercos slave devices	Total	ble device Additional EtherNet/IP slave devices over Sercos	RPI (ms)
Motion	No. of	Sercos cycle time	Additional Sercos slave	Total Sercos slave	Additional EtherNet/IP slave devices over	



TM262M15

TM262M25

TM262M35

Consult catalog ref. DIA3ED2170401EN



EcoStruxure Machine Expert software



Consult catalog ref. DIA3ED2180701EN

Modicon M262

IIoT-ready logic/motion controller for performance machines

Modicon M262 logic/motion controllers

Housing

- With compact dimensions, Modicon M262 logic/motion controllers optimize the size of wall-mounted and floorstanding control system enclosures. Format (w x d x h): 125 x 90 x 100 mm (4.92 x 3.54 x 3.93 in.)
- > Modicon M262 logic/motion controllers can be mounted on DIN rail (1).
 - A QR code, printed on the front face of controllers and Smart communication modules, gives a link to the product's SE maintenance page and and its unique serial number (S/N).
- > For easier identification in the field, the product's commercial reference is printed on the front of the controller.
- A slot for an industrial memory card is available on the controller's front face: SD card up to 2 GB or SDHC card up to 32 GB. TMASD industrial SD memory cards are available for backing up and transferring applications, data logging and firmware updates.

Connecting a Modicon M262 controller to devices

- Connecting a PC to the USB Mini-B isolated port for programming (with Machine Expert, FTP, HTTP and Modbus protocols)
- Connecting of up to three Smart communication modules via the Smart communication bus, assembled by simple interlocking on the left-hand side of the controller. The Smart communication bus embeds the power supply for the Smart communication modules. Two types of Smart communication module are available for CANopen and Ethernet connections.



1 TMSCO1 CANopen Smart communication module (Always the last module on the left).

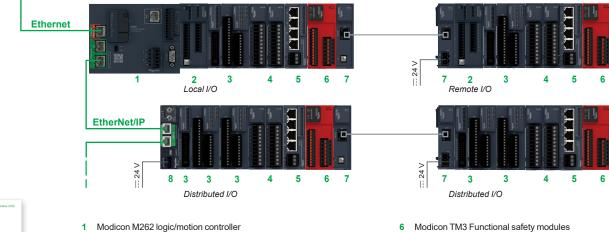
2 TMSES4 Ethernet Smart communication module

Maximum configuration

- With TM262L10MESE8T, TM262L20MESE8T logic controllers, and TM262M15MESS8T, TM262M25MESS8T and TM262M35MESS8T motion controllers: connect up to three Smart communication modules as defined: 107 TM25204 + 207 TM2524
 - 1x TMSCO1 + 2x TMSES4
 - 3x TMSES4
- With TM262L01MESE8T logic controller and TM262M05MESS8T motion controller: connect one communication module only: 1x TMSCO1

Connecting a Modicon M262 controller to Modicon TM3 I/O system

- A TM3 I/O bus port located on the right-hand side of Modicon M262 controller allows connection of any of Modicon TM3 expansion modules for local or remote I/O configurations. Modicon TM3 can be also used in distributed architecture.
- Local I/O: 7x TM3 expansion modules (max. configuration)
 - Remote I/O: + 7x TM3 remote modules (equals 14x TM3 modules: 7x local + 7x remote)
- Distributed I/O: up to 64x TM3 I/O bus coupler (EtherNet/IP) and/or up to 32 x TM3 I/O bus coupler (Modbus/ TCP) (2), allowing up to 14x TM3 I/O modules by bus coupler





Liek Cn Sognation

Consult catalog ref. DIA3ED2140109EN

12

1 Modicon M262 logic/motion controller 2 Modicon TM3 Expert counter module (event management available on first

- two slots after M262 controller only)
 - Modicon TM3 Digital I/O modules

3

- Modicon TM3 Analog I/O modules
- 5 Modicon TM3 Expert module for controlling TeSys motor starters
- (1) For vertical or flat mounting, Consult our Customer Care Center.

(2) With TM262L10MESE8T and TM262M15MESS8T: 64x TM3 I/O bus coupler (EtherNet/IP) and up to 16x TM3 I/O bus coupler (Modbus/TCP). With TM262L20MESE8, TM262M25MESS8T and TM262M35MESS8T: 64x TM3 I/O bus coupler (EtherNet/IP) and up to 32x TM3 I/O bus coupler (Modbus/TCP).

7

TM3 I/O bus expansion modules (transmitter and

Modicon TM3BCEIP bus coupler module (several

receiver) and bus expansion cable

bus coupler are allowed)



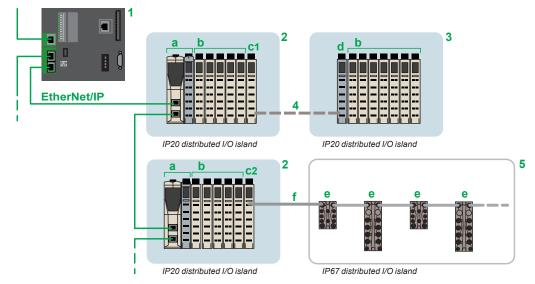
Modicon M262

IIoT-ready logic/motion controller for performance machines

Modicon M262 logic/motion controllers

Connecting a Modicon M262 controller to Modicon TM5 and Modicon TM7 I/O systems

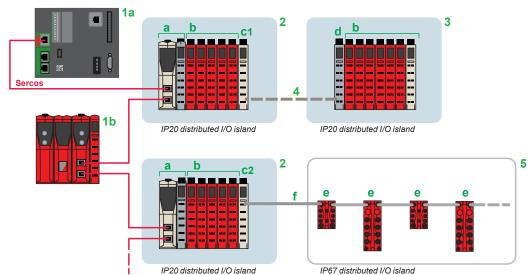
- On the embedded Ethernet ports of the Modicon M262 logic/motion controller, to extend its capacity with distributed I/O systems that provide flexibility and scalability for machines:
 - With Modicon TM5, IP20 Performance range of I/O designed for complex machines
 - With Modicon TM7, IP67 Performance range of I/O designed to work in harsh environments



- Modicon M262 logic/motion controller: EtherNet/IP network masters 1
- 2 Modicon TM5 EtherNet/IP interface module (a) + TM5 modules (b) + TM5SBET1 (c1)/ Modicon TM5 (c2) transmitter modules
- 3 Modicon TM5 receiver module (d) + TM5 I/O modules (b)
- Modicon TM5 expansion bus: TCSXCNNXNX100 remote I/O connection cable 4
- 5 Modicon TM7 blocks (digital or analog I/O) (e) + TM7TCSXCNeeeE bus expansion cable (f)

Connecting a Modicon M262 motion controller to Modicon TM5 and Modicon TM7 safety I/O systems

On the embedded Sercos port of Modicon M262 motion controller: Embedded safety with Modicon TM5CSLC safety logic controller, Modicon TM5 safety I/O and Modicon TM7 safety I/O.



Consult catalog ref. DIA3ED2131204EN



- a Modicon M262 motion controller: Sercos bus master 1 b Modicon TM5CSLC safety logic controller: Sercos bus slave
- Modicon TM5 interface module (a) + TM5 safety I/O modules (b) + TM5SBET1 (c1)/TM5SBET7 (c2) transmitter modules Modicon TM5 receiver module (d) + Modicon TM5 safety I/O modules (b) 2
- 3
- Modicon TM5 expansion bus: TCSXCNNXNX100 remote I/O connection cable 4
- Modicon TM7 safety I/O blocks (e) + TM7TCSXCNeeeE bus expansion cable (f) 5

Modicon M262

IIoT-ready logic/motion controller for performance machines

Embedded communication

Embedded communication



Modicon M262 logic controller

Serial line (RS232/RS485) TM3 communication bus I/O Ethernet 1

Smart communication bus

Serial line (RS232/RS485)

TM3 communication bus

Ethernet 2

I/O

Encoder

Ethernet 2

Modicon M262 logic/motion controllers embed: Two 5th area the second as two functions.

- Two Ethernet-based networks:
- Ethernet 1 with one RJ45 connector: 100 Mbit/s with EtherNet/IP, Modbus/ TCP; plus Sercos III on motion controllers
- Ethernet 2 with 2x RJ45 connectors: 1 Gbit/s with EtherNet/IP, Modbus/TCP allowing RSTP (1) ring topology
- One isolated serial port with one RJ45, 0.3 to 115 kBauds, RS232 or RS485, with Modbus, ASCII and Machine Expert protocols
- One Smart communication bus, for Modicon TMS Smart communication modules (Ethernet and CANopen)
- One TM3 communication bus
- Eight digital I/O (Input/Output)
- Modicon M262 motion controllers embed one encoder connector for SSI incremental or absolute encoders. VW3M4701 cable can be used (to be ordered separately, see page 21).

> Modicon M262 controllers are designed in accordance with the standard IEC 62443.

Modicon M262 controllers are compliant with a part of the 2019 standard.

Smart communication bus

Ethernet 1 (Sercos III)

Modicon M262 motion controller

Available Ethernet services on Modicon M262 logic/motion controllers

Communication type	Protocol	Service (1)	TM262 L01MESE8T	TM262 L10MESE8T	TM262 L20MESE8T	TM262 M05MESS8T	TM262 M15MESS8T	TM262 M25MESS8T	TM262 M35MESS8T
IP	TCP/UDP	MQTT Client (Sign, Encrypt)							
		OPC UA Client (Sign, Encrypt)							
		OPC UA Server (Sign, Encrypt)							
		HTTPs Method (API)				-			
		TLS 1.2 and 1.3 (Encryption)							
		DHCP Client			M				
		DHCP Server							
		DNS Client			M				
		POP3s Client (Receive email)							
		RSTP – Ring Topology							
		SMTPs Client (Send email)							
		SNMP Agent							
		SNMP Manager							
		SNTP							
		NTP (Client / Server)							
		SQL Remote access							
		WebServer including Machine Assistant (Commissioning and Maintenance)							
		WebVisu (Customizable pages)		${\bf \boxtimes}$					
	EtherNet/IP	Adapter							
		Scanner							
	Modbus TCP	Client							
		IO Scanner							
		Server							
		NVL							
	Machine Expert protocol	Symbol configuration							
	FTP	FTP Client							
		FTPs Server							
	Sercos	Sercos III Master	-	-	-				
Serial	CANopen	Master							
Serial	Modbus SL	Client							
RS485 or RS232	(ASCII or RTU)	IO Scanner							
10202		Server							
		Modem Management							
	ASCII	ASCII Manager							
		Modem Management							
	Machine Expert	Symbol configuration							
(1) HOTT Harra	protocol	Modem Management							

(1) MQTT: Message Queuing Telemetry Transport. OPC UA: Open Platform Communications Unified Architecture. HTTP: Hypertext Transfer Protocol. TLS: Transport Layer Security. DHCP: Dynamic Host Configuration Protocol. RSTP: Rapid Spanning Tree Protocol. DHCP: Dynamic Host Configuration Protocol. DNS: Domain Name System; POP: Post Office Protocol. SMTP: Simple Mail Transfer Protocol. SNMP: Simple Network Management Protocol. SNTP: Simple Network Time Protocol. NTP: Network Time Protocol. SQL: Structured Query Language. NVL Network Variable List. FTP : File Transfer Protocol.

Note: All protocols and services may not be available at the same time, Please check with the <u>User Guide</u> or consult Schneider Electric support. For Ethernet cables and accessories, Consult catalog ref. <u>DIA3ED2160105EN</u>.

Schneider

Modicon M262


IIoT-ready logic/motion controller for performance machines

Additional communication

Additional communication

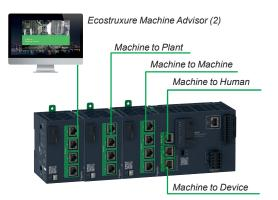
Modicon M262 controllers benefit from optional connections with the use of Smart communication modules:

- One CANopen master connection
- Up to three additional Ethernet networks (1)



Modicon M262 logic controller with 3 Smart communication modules: 2x TMSES4 and 1x TMSCO1 (TMSCO1: always the last module on the left): Maximum configuration with CANopen

- > Modicon TMSCO1 Smart communication module adds a Sub-D9 port for CANopen master communication.
 - The link can be configured between 20 kbps and 1 Mbit/s and supports up to 63 slaves.
 - Architectures based on CANopen are used to distribute I/O modules as close to the sensors and actuators as possible, thus reducing wiring costs and times and to communicate with different devices such as variable speed drives, servo drives, etc.
 - The CANopen configurator is integrated in the EcoStruxure Machine Expert software and can also be used to import standard description files in EDS format.
 - For CANopen connection cables and accessories, Consult catalog ref. DIA3ED2160104EN.



Modicon M262 logic controller with 3x TMSES4 Smart communication modules (maximum configuration)

- Modicon TMSES4 Smart communication module allows up to 3 additional Ethernet networks (1):
 - 4x RJ45 switched ports as hub
 - IIoT-ready
 - Network isolation
 - Ethernet Gigabyte exchange

Certifications and Standards

- > Modicon TMS Smart communication modules meet the requirements of the following certifications:
 - (E
 - cULus HazLoc
 - RCM
 - EAC
 - EU RO Mutual (Marine certification)
 - UKCA
- > Modicon TMS Smart communication modules conform to the following standards:
 - UL 61010-1, UL 61010-2-201
 - CSA C22.2 No. 61010-1, CSA C22.2 No. 61010-2-201, CSA C22.2 No. 213
 - ANSI/ISA 12-12-01
 - EN 61131-2

(1) Except for TM262L01MESE8T and TM262M05MESS8T controllers, with which TMSES4 is uncompatible.

(2) EcoStruxure Machine Advisor is a digital cloud-based services platform enabling machine builders to provide new services to machine operators for each installed machine in any production site worldwide. More information on our <u>website</u>.



Modicon M262

IIoT-ready logic/motion controller for performance machines

	achine application devel	
Positioning	S	> Based on PLC Open standard
Velocity control	(S)	> Move axis with velocity control instead of position control
Torque control	MO	> Move axis with torque control instead of position control (<i>Expected within 2021</i>)
Cam motion	(P) (P)	 Graphical cam diagram editor and direct access to cam segment data through data structures An axis in cam mode is synchronized to a position source (as a function of master's position), like axis or encoders Cam segment types: Straight Simple sinus Standard 5th degree polynomial User defined cam profile Different master and slave start modes Active cam can be changed on the fly
PLCopen MC	PLC open motion control	 > Function blocks conforming to PLCopen MC are available: > Multi-axis MC_CamIn MC_GearIn MC_PhasingAbsolute MC_Superimposed > Single axis MC_Power MC_Power MC_Reset MC_Home MC_SetPosition MC_MoveAbsolute MC_MoveAdditive MC_MoveRelative MC_Stop MC_Stop MC_TouchProbe
G-code		 > G-code for CNC application 3D / G-code editor according to DIN 66025 for motion design with parallel textual and graphical display and DXF import CNC library with all function blocks for trajectory manipulation interpolation functions from linear to spline Path processing, incl. tool radius compensation, loop suppression, and angle rounding Different speed profiles: Trapezoidal, sigmoidal, quadratic (jerk-limited, S profile) Definition of necessary path velocity (feed) and limits for acceleration and deceleration Online visualization for operating CNC machine tools
Robotics		 Static point to point movement Supported kinematics: Portal/Cartesian robots 2-axis delta robots 3-axis delta robots Articulated robots Scara robots Custom transformation for non-standard robots Additional axis possible (e.g. rotary axis) Additional wrist transformation possible Different interpolations: linear, circular, spline. Blending of segments possible

Modicon M262

IIoT-ready logic/motion controller for performance machines

Scalable safety

Scalable safety

Safe and reliable machines: Whether it's a simple, complex, or specialized machine, Schneider Electric offers comprehensive, scalable solutions in a one-stop-shop.

With Modicon TM5CSLC safety logic controller

Modicon M262 motion controllers embed the Sercos protocol on their Ethernet 1 port, so that they can manage Modicon TM5CSLC safety logic controllers, set as slaves on Sercos, Modicon TM5 safety I/O modules and Modicon TM7 safety I/O blocks.



Modicon M262 motion controller

Modicon TM5CSLC safety logic controller

Modicon TM5 Sercos interface module, safety I/O modules

With Modicon MCM modular safety controllers

Modicon MCM modular safety controllers on EtherNet/IP network (or Modbus RTU, Modbus/TCP, EtherCat, CANopen and ProfibusDP fieldbus);



Modicon M262 motion controller

Modicon MCM modular safety controllers (controller, IO module, communication module

With Modicon TM3 functional safety modules

Modicon M262 logic /motion controllers embed a TM3 I/O bus for managing Modicon TM3 functional safety modules, locally, in remote or distributed.

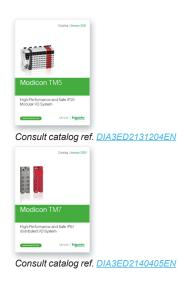






Modicon M262 logic / motion controller

Modicon TM3 functional safety modules





Consult catalog ref. DIA3ED2140109EN



Consult catalog ref. <u>DIA3ED2140901EN</u>

Modicon TM7 safety I/O blocks

Selection guide

Modicon M262

IIoT-ready logic/motion controller for performance machines Modicon M262 controllers

Applications		Logic control Motion with independant axis in	EtherNet/IP		Motion control Motion with synchronized axes a	and embedded safety			
Embedded I/O		4 fast digital inputs	4 fast digital inputs	4 fast digital inputs	4 fast digital inputs	4 fast digital inputs	4 fast digital inputs	4 fast digital inputs	
		4 fast digital outputs	4 fast digital outputs	4 fast digital outputs	4 fast digital outputs	4 fast digital outputs	4 fast digital outputs	4 fast digital outputs	
Encoder input		-	-	-	,	C Incremental/SSI, 5 VDC/24 VDC	Incremental/SSI, 5 VDC/24 VDC	Incremental/SSI, 5 VDC/24 VDC	
Synchronized a	xes	-	-	-	4 (1 ms)	4 (1 ms)	8 (2 ms)	24 (4 ms)	
Performance		5 ns/inst	5 ns/inst	3 ns/inst	5 ns/inst	5 ns/inst	3 ns/inst	3 ns/inst	
Certifications		CE, cULus HazLoc, RCM, EAC,	UKCA, Achilles L2, EU RO Mutu	ual (Marine certification) (1)					
Standards		UL 61010-1, UL 61010-2-201 CSA C22.2 No. 61010-1, CSA C ANSI/ISA 12-12-01, EN 61131-2	C22.2 No. 61010-2-201, CSA C2 2	2.2 No. 213					
Ambient air tem	perature for operation	 Horizontal mounting: - 20 °C. Vertical mounting: - 20 °C5 Flat mounting: - 20 °C45 °C 	50 °C (-4122 °F)						
Embedded communication	Ethernet			nd Modbus/TCP Ibus/TCP and Service Ethernet RSTP		t : 100 Mbit/s with EtherNet/IP, Modbus/T is: 1 G bit/s with EtherNet/IP, Modbus/TC	CP and Sercos III P and Service Ethernet RSTP (Rapid Span	ning Tree Protocol)	
	Services	Data exchange – IEC VAR ACC Server, Web server and Web vis	su, SQL Client, Send/receive em	er, Modbus/TCP Client device, SNMP Client/Server, F	TP Client/ Server, Modbus/TCP Client dev Library, Web server, OPC UA S	Scanner manager on EtherNet/IP and Modbus/TCP, EtherNet/IP Adapter, DHCP Client/Server, Data exchange – IEC VAR ACCESS, Modbus/TCP Client/ Server, Modbus/TCP Client device, SNMP Client/Server, FTP Client/Server, Web server and Web visu, SQL Client, Send/receive email based on TCP/UD Library, Web server, OPC UA Server, DNS Client, MQTT (except TM262M05MESS8T), HTTP (except TM262M05MESS8T), SNTP, NTP Client/Server, TLS, Machine Assistant, OPC UA Client			
	USB	1x USB Mini-B isolated (program	mming, virtual port, FTP, HTTP, N	Modbus)					
	Memory card	Secure Digital card (SD up to 2	GB or SDHC up to 32 GB)						
	Serial line	One isolated serial link (RJ45): I	RS232 or RS485 (configurable),	with RTU, Modbus SL, ASCII and Machine Expert pro	tocols				
Additional communication	Ethernet	Up to 3 additional Ethernet networks (EtherNet/IP Adapter and Modbus/TCP Server) with 3x TMSES4 Smart communication module:			-	 Up to 3 additional Ethernet networks (EtherNet/IP Adapter and Modbus/TCP Server) with 3x TMSES4 Smart communication 4 switched RJ45 ports as hub IIoT-ready (<i>except TM262M05MESS8T</i>) Network isolation with management from M262 Ethernet Gigabyte exchange 			
	CANopen	One Sub-D9 port for CANopen	master communication with 1x T	MSCO1 Smart communication module					
Compatible I/O systems	For local and remote I/O	 Modicon TM3: Expert modules (upcounting, downcounting, allow event (TM3XFHSC) on 2 first slots) Analog modules Digital modules Embedded safety with TM3 functional safety modules 							
	For distributed I/O on Ethernet network		oupler (<i>Consult catalog ref. DIA</i> ork interface module (<i>Consult ca</i>						
	on Sercos bus	-			<u>DIA3ED2131204EN</u>	 Modicon TM5 Sercos bus interface module, Embedded safety with TM5CSLC safety logic controllers, Modicon TM5 safety I/O modules (Consult catalog representation of DIA3ED2131204EN) Modicon TM7 safety I/O blocks (Consult catalog ref. DIA3ED2140405EN) 			
on CANopen bus on Modbus Serial Line		> Modicon TM5 CANopen bus	coupler (Consult catalog ref. DIA interface module (Consult catalog rface block (Consult catalog ref.	og ref. DIA3ED2131204EN)					
		> Modicon TM3 Modbus Serial Line Bus coupler (Consult catalog ref. DIA3ED2140109EN)							
Configuration se	oftware	EcoStruxure Machine Expert so	oftware (Consult catalog ref. DIA.	<u>3ED2180701EN</u>)					
Type of controlle	er	TM262L01MESE8T	TM262L10MESE8T	TM262L20MESE8T	TM262M05MESS8T	TM262M15MESS8T	TM262M25MESS8T	TM262M35MESS8T	





Description

Modicon M262

IIoT-ready logic/motion controller for performance machines

Modicon M262 controllers, Modicon TMS Smart communication modules

Description

Modicon M262 controllers (1)


- 1 SD card slot marked CN4 (behind a protective cover)
- 2 USB Mini-B programming port marked CN5 (behind a protective cover)
- 3 Clip-on lock for 35 mm (1.38 in.) DIN rail
- 4 RJ45 port marked CN6 for Serial line
- 5 Removable spring terminal connector marked CN8 for inputs/outputs (1)
- 6 On right side of the controller: TM3 I/O bus connector
- 7 I/O status LEDs
- 8 On TM262Meee : type Sub-D15 connector marked CN9 for encoder
- **9** Removable spring terminal connector marked CN7 (provided with the controller) for 24 VDC power supply input/alarm relay (1)
- 10 QR code: link to SE product maintenance page and unique serial number (S/N)
- 11 Run/Stop switch (with relief protecting unsolicited switching)
- **12** Modicon M262 MAC address written on front face
- 13 2x Ethernet switched ports (type RJ45) marked Eth2 (CN2 and CN3)
- 14 On TM262Leee logic controllers: 1 Ethernet port (type RJ45) marked Eth1 (CN1) On TM262Meee motion controllers: 1 Ethernet/Sercos port (type RJ45) marked Eth1 (CN1)
- 15 Status LEDs
- 16 On left side of controller: Smart communication bus connector

Modicon TMS Smart communication modules


- 1 Clip-on lock for 35 mm (1.38 in.) DIN rail
- 2 On TMSES4: 4x Ethernet switched ports, type RJ45 (10 BASE-T 100-1000 BASE-TX)
 - On Modicon TMSCO1: 1 CANopen port, type Sub-D9
- 3 Functional ground connector
- 4 QR code: link to SE product maintenance page and unique serial number (S/N)
- 5 Status LEDs
- 6 Smart communication bus connector:
 - on both sides of TMSES4 Ethernet Smart communication module
 - on right side of TMSCO1 CANopen Smart communication module only

(1) Modicon M262 controllers are supplied with removable spring terminal blocks for connecting the I/O and power supply.


Note: It is advisable to use the TM2XMTGB grounding plate, which simplifies connection of the analog sensor and actuator cable shielding. This shielding must be connected to the device's functional ground.



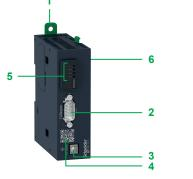
Modicon M262 logic controller



Modicon M262 motion controller



Modicon TMSES4 Ethernet Smart communication module



Modicon TMSCO1 CANopen Smart communication module

References

References

Modicon M262

IIoT-ready logic/motion controller for performance machines

Modicon M262 controllers, Modicon TMS Smart communication modules, Accessories, Related products



TM262LeeMESE8T



TM262M • MESS8T



TMSES4

















Modicon M262 c	ontrollers	(1) 24 V po	ower suppl	у				
I/O	Execution	Max. no. of		ommunication	networks	Compatibility with	Reference	Weight kg/lb
	speed ns/Boleean instructions	synchronized axes	Ethernet (2)	Sercos (2)	Serial link	Smart communication module		
Logic controllers								
4 fast digital inputs and 4 fast digital	5	-	2	-	1	TMSCO1	TM262L01MESE8T	0.665 1.466
ouputs	5	-	2	-	1	TMSES4 TMSCO1 <i>(4)</i>	TM262L10MESE8T	
	3	-	2 (3)	-	1	TMSES4 TMSCO1 <i>(4)</i>	TM262L20MESE8T	
Motion controllers								
4 fast digital inputs and 4 fast digital	5	4 axes	2	1	1	TMSCO1	TM262M05MESS8T (5)	0.670 1.477
ouputs + 1 encoder input (incremental/SSI, 5 VDC/24 VDC)	5	4 axes	2	1	1	TMSES4 TMSCO1 <i>(4)</i>	TM262M15MESS8T (5)	
- /	3	8 axes	2 (3)	1	1	TMSES4 TMSCO1 <i>(4)</i>	TM262M25MESS8T	
	3	24 axes	2 (3)	1	1	TMSES4 TMSCO1 <i>(4)</i>	TM262M35MESS8T	

				(4)		
Modicon TMS Si	mart communication modules	for Modico	on M262 d	ontrollers		
Designation	Description	Compatibility	with control	lers	Reference	Weight kg/lb
Ethernet Smart communication module	To add an Ethernet network Equipped with 4x RJ45 switched ports (IIoT-ready, Network isolation, Ethernet Gigabyte exchange)	M262L20MESE8T, M262M25MESS8T		0.403 <i>0.888</i>		
CANopen Smart communication module	To add a CANopen master network Equipped with a Sub-D9 connector	M262L10MESE8T, M262M05MESS8T, M262M25MESS8T		0.150 <i>0.330</i>		
Accessories for	Modicon M262 controllers					
Designation	Description				Reference	Weight kg/lb
Mounting kit	2 attachment parts to mount the cont modules directly to a flat, vertical par		IS Smart co	mmunication	TMAM3	-
Set of terminal	For connecting I/O and power supply	Screw term	ninal blocks	TMA262SET8S	0.030	
blocks			Spring tern	ninal blocks	TMA262SET8G	0.066
Secure Digital card	Application backup and program tran Capacity: 256 MB	nsfer			TMASD1	0.004/ 0.009
Grounding plate	Support equipped with 10 male Fast shielding (via 6.35 mm (0.25 in.) con ground (FG)				TM2XMTGB	0.045/ 0.099
Programming cables	To link the PC (USB port) to Modicon Mini-B port)	M262 contro	ller (USB	3 m <i>(0.98 ft)</i>	TCSXCNAMUM3P (6)	0.065/ <i>0.14</i> 3
				1.8 m (5.90 ft)	BMXXCAUSBH018	
Cable for master encoder input	To link the Incremental or SSI serial absolute encoders (1 stripped end) to Modicon M262 motion controller (Sub-D9 connector marked CN9)			1 m <i>(3.28 ft)</i>	VW3M4701	_
Related product	offers					
Designation					Consult catalog ref	

Designation	Consult catalog ref.
Modicon TM3 I/O expansion modules	DIA3ED2140109EN
Modicon TM5, High-Performance and Safe IP20 Modular I/O System	DIA3ED2131204EN
Modicon TM7, High-Performance and Safe IP67 Distributed I/O System	DIA3ED2140405EN
EcoStruxure Machine Expert programming software	DIA3ED2180701EN
Modicon Power supply for industrial use, rail mounting	DIA3ED2170401EN

Modicon M262 controllers are supplied with removable spring terminal blocks for the I/O and power supply connections.
 Ethernet embeds EtherNet/IP and Modbus/TCP, only one Master allowed, in combination with Sercos, Eth. 1 allows EtherNet/IP, Modbus/TCP, and Sercos on same port and cable (one-cable).
 OPC UA Client service is available on this model with EcoStruxure Machine Expert.

(4) Maximum configuration: 2x TMSES4 and 1x TMSCO1, or 3x TMSES4.

(5) See Ethernet services on

(6) Unshielded, non-grounded cable. For use on temporary connections only. For permanent connections, use cable reference BMXXCAUSBH018.

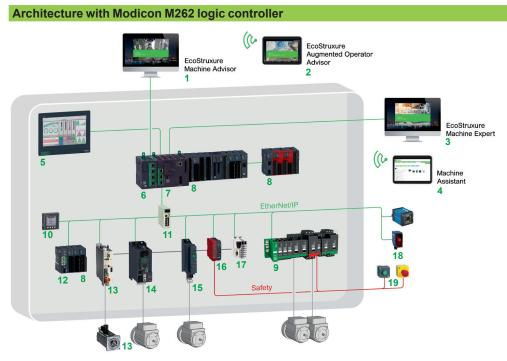


Presentation

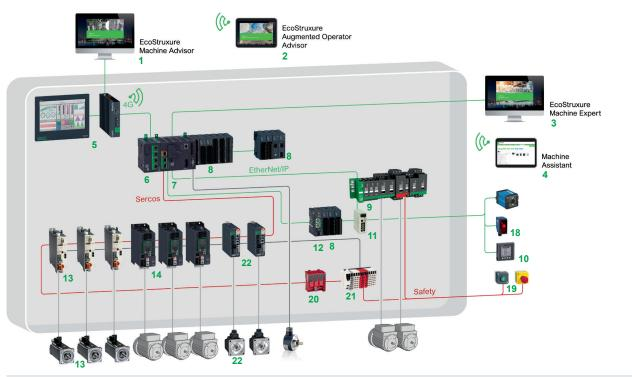
Modicon M262

IIoT-ready logic/motion controller for performance machines

Architectures with Modicon M262 logic/motion controllers



Architecture with Modicon M262 motion controller



Solution breakdown

- EcoStruxure Machine Advisor Digital Services for machines 1 2
 - Ecostruxure Augmented operator Advisor Augmented reality for instant diagnosis and contactless maintenance
- 3 EcoStruxure Machine Expert Software
- Machine Assistant Programmation guide (part of Ecostruxure 4 machine Expert software)
- Harmony iPC Touchscreen display and IIoT Edge Box 5
- Modicon TMSES4 Smart communication module 6
- Modicon M262 logic /motion controller 7
- Modicon TM3 Expansion modules (digital, analog and Expert I/O) 8
- TeSys island Digital multifunctional load management solution 9
- PowerLogic Power Meter 10

- 11 Modicon Switch Managed switch
- 12 Modicon TM3 Ethernet bus coupler
- 13 Lexium 32 Servo drives and BMH/BSH servo motors
- Altivar Machine ATV340 Variable speed drive
 Altivar Machine ATV320 Variable speed drive
- 16 Modicon MCM Modular safety controller
- 17 Modicon TM5 Ethernet interface module
- 18 <u>Telemecanique</u> Photoelectric Sensors
- 19 Harmony[®] XB5 Plastic pushbutton and Emergency stop
- 20 Modicon TM5 Safety logic controller
- 21 Modicon TM5 Sercos interface module and I/O modules (digital, analog and safety I/O)
- 22 Lexium 28 Servo drives and BCH2 servo motors

Presentation

Modicon M262

IIoT-ready logic/motion controller for performance machines

Regulated power supply for industrial use, rail mounting



Modicon ABLM Modular power supply



Modicon ABLS Optimized power supply



Modicon ABL8RP/WP Universal power supply



Consult catalog Ref. DIA3ED2170401EN

Regulated power supply for industrial use, rail mounting

The Modicon switch mode power supply offer is designed to provide the DC voltage necessary for the automation system equipment control circuits. Those regulated switch mode power supplies, available in 3 types: **ABLM Modular, ABLS Optimized**, and **ABL8RP/WP Universal**.

- They are fully electronic with a regulated output voltage. The use of electronics makes it possible to significantly improve the performance of these power supplies, which offer:
 - Compact dimensions
 - Integrated overload, short-circuit, overvoltage, and undervoltage protection
 - Wide input voltage range
 - High degree of output voltage stability
 - Efficiency
 - Diagnostics via LEDs on the front panel
 - Remote diagnostics via relay contact with ABL8RP/WP Universal

> They deliver a stabilized DC output voltage that is precise to less than 3%, whatever the load from an AC line supply, within the following ranges:

- 100 to 240 Vac for phase-to-neutral (N-L1) or phase-to-phase (L1- L2) connections for the ABLM Modular, ABLS Optimized and ABL8RPM universal types
- 100 to 500 Vac for phase-to-neutral (N-L1) or phase-to-phase (L1-L2) connections for the ABL8RPS Universal types
- 380 to 500 Vac for 3-phase connections (L1-L2-L3) for the ABL8WP Universal types
- They comply with IEC standards and are certified to comply with the major certifications bureau standards (1).
 Reverse unplice with 24 V/ds output and power output togual or lower than 00 V
- Power supplies with 24 Vdc output and power output equal or lower than 90 W are also NEC Class 2 and Limited Power Source compliant (1)
- The harmonic pollution is reduced to a minimum level across the entire Modicon power supply types, ensuring compliance with the requirements of standard IEC/ EN 61000-3-2

> Modicon power supplies incorporate:

- An output voltage adjustment potentiometer to help compensate for any line voltage drops in installations with long cable runs (1)
- Direct mounting on 35 mm (1.37 in) omega rail

Modicon ABLM Modular power supply

- The ABLM Modular type meets the needs of simple automation systems with power ratings from 10 to 60 W and an output voltage of 5, 12 or 24 Vdc
 - The shape and compact nature of the housing mean that it can be mounted directly on a panel, in a modular distribution panel or on a omega rail in a cabinet
 - Modicon ABLM Modular power supply conform to the Overvoltage Category III and therefore can be directly connected to central distribution boards. In the event of an overload the power supply protection interrupts power; when the source of the overload has been corrected, the power supply reverts to its nominal state (automatic reset)

Modicon ABLS Optimized power supply

The ABLS Optimized type offers competitive functionality for applications supplied with 12, 24 or 48 Vdc and with power ratings from 50 W up to 480 W.

Modicon ABL8RP/WP Universal power supply

- The ABL8RP/WP Universal type covers power ratings from 72 to 960 W in 24 Vdc and adapts to the majority of power distribution networks used throughout the world. The same power supply can thus be connected phase-to-neutral (N-L1) or phase-tophase (2 or 3 phases) for line supplies ranging from 100 Vac to 500 Vac nominal
- > The ABL8RP/WP Universal type offers:
 - Diagnostic functions (local or remote)
 - User choice of operating mode in the event of an overload (automatic or manual reset)
 - Functional modules to help continuity of service, for protection against microbreaks or prolonged outages, for paralleling and redundancy functions and for discriminating protection against application overloads
 - A power reserve (boost function) for absorbing the transient current peaks required by the application
- > With ABL8RP/WP Universal power supplies, it is possible to meet the need for auxiliary voltage (5 to 15 Vdc) using DC/DC converter modules

(1) Depending on model, Consult detail for each power supply in product data sheet.

Index

Modicon M262 IIoT-ready logic/motion controller for performance machines Product reference index

В	
BMXXCAUSBH018	21
т	
TCSXCNAMUM3P	21
TM262L01MESE8T	21
TM262L10MESE8T	21
TM262L20MESE8T	21
TM262M05MESS8T	21
TM262M15MESS8T	21
TM262M25MESS8T	21
TM262M35MESS8T	21
TM2XMTGB	21
TMA262SET8G	21
TMA262SET8S	21
TMAM3	21
TMASD1	21
TMSCO1	21
TMSES4	21
V	
VW3M4701	21

Life Is On Schneider



Learn more about our products at <u>www.se.com</u>

The information provided in this documentation contains general descriptions and/or technical characteristics of the performance of the products contained herein. This documentation is not intended as a substitute for and is not to be used for determining suitability or reliability of these products for specific user applications. It is the duty of any such user or integrator to perform the appropriate and complete risk analysis, evaluation and testing of the products with respect to the relevant specific application or use thereof. Neither Schneider Electric nor any of its affiliates or subsidiaries shall be responsible or liable for misuse of the information contained herein.

Design: Schneider Electric Photos: Schneider Electric

Schneider Electric Industries SAS Head Office 35, rue Joseph Monier - CS 30323 F-92500 Rueil-Malmaison Cedex France

DIA3ED2180503EN June 2024 - V4.1