# Arc Energy Reduction

NEC 240.87 Requirements

Ed Larsen Industry Standards Manager Schneider Electric USA

Course Code: CEU243 CEU Value: 0.1 CEU





### Introduction

- Definitions
- NEC requirements
- NFPA 70E requirements
- Methods to reduce clearing time
- Design considerations
- Recommendations
- Resources

### **Objectives**

Upon completion of this presentation you will be able to:

#### • Identify:

- The NEC requirements for arc energy reduction
- The NFPA 70E electrical hazard analysis requirement
- Methods to reduce clearing time
- Design considerations that should be taken into account

#### • Determine how to:


- Comply with the 2011 and 2014 NEC requirements
- Evaluate the various arc energy reduction means
- Find resources to help with the arc energy reduction design task

# DEFINITIONS

### **Definitions**


#### Arc Flash Hazard

A dangerous condition associated with the possible release of energy caused by an electrical arc.



Category 0	Use this information in accordance with applicable OSHA standards, NFPA 70E, and other required safe electrical work practices.	
25 Inches	Flash Protection Boundary	у
2 cal/cm <sup>2</sup>	Max Incident Energy at 18" Working Distance	
Category 0	PPE Category (Per NFPA	70E-2004)
208 VAC	Shock hazard when cove	er is open
42 inches	Limited Approach	
Avoid Contact	Restricted Approach	er NFPA 70E-2004
Avoid Contact	Prohibited Approach	
		Q2C: 12345678 Date: 12/26/07
Any system m or failure to p	ced by a Square D <sup>e</sup> Engineering odification, adjustment of protecti roperty maintain equipment will in ion, contact Square D Engineerin	ve device settings, validate this lebel.
r or more morning	Sechic	All Rights Reserves

### **Definitions**



#### Incident Energy

The amount of energy impressed on a surface, a certain distance from the source, generated during an electrical arc event. One of the units used to measure incident energy is calories per centimeter squared (cal/cm<sup>2</sup>).



### **Definitions**

#### Arc Flash Incident Energy

- The amount of energy is directly proportional to the magnitude of current and its duration
- Because the arc duration is controllable, it is often the focus of arc flash reduction techniques
- IEEE 1584 is the most commonly used method for calculating prospective arc flash incident energy



# **NEC REQUIREMENTS**





**240.87 Non-instantaneous Trip.** Where a circuit breaker is utilized without an instantaneous trip, documentation shall be available to those authorized to design, install, operate or inspect the installation as to the location of the circuit breaker(s).

Where a circuit breaker is utilized without an instantaneous trip one of the following or approved equivalent means shall be provided:

- (A) Zone-selective interlocking
- (B) Differential relaying

(C) Energy-reducing maintenance switching with local status indicator

Informational Note: An energy-reducing maintenance switch allows a worker to set a circuit breaker trip unit to no intentional delay to reduce the clearing time while the worker is working within an arc-flash boundary as defined in NFPA 70E, and then to set the trip unit back to a normal setting after the potentially hazardous work is complete.





#### • 240.87 Non-instantaneous Trip

- CMP10 clarified in a panel statement that this requirement pertains only to circuit breakers without an instantaneous trip <u>function</u>, not to circuit breakers that have an instantaneous trip function that has been set to OFF
- <u>All Square D LV electronic trip circuit breakers</u> have an instantaneous trip function, thus the requirement in this section does not apply to them
  - Note: Those equipped with LSI or LSIG trip functions have an OFF position on the field adjustable instantaneous trip setting switch
  - See Electrical Shortz 0100DB1019







**240.87 Arc Energy Reduction.** Where the highest continuous current trip setting for which the actual overcurrent device installed in a circuit breaker is rated or can be adjusted is 1200 amperes or higher then (A) and (B) shall apply.

(A) Documentation. Documentation shall be available to those authorized to design, install, operate, or inspect the installation as to the location of the circuit breaker(s).

**(B) Method to Reduce Clearing Time.** One of the following or approved equivalent means shall be provided:

- (1) Zone-selective interlocking or
- (2) Differential relaying or

(3) Energy-reducing maintenance switching with local status indicator or

(4) Energy-reducing active arc flash mitigation system or

(5) An approved equivalent means






- Summary of changes
  - Title changed to "Arc Energy Reduction"
  - Requirement changed:
    - From circuit breakers "without instantaneous trip"
    - To "where the highest continuous current trip setting for which the actual overcurrent device installed in a circuit breaker is rated or can be adjusted is 1200 amperes or higher"
  - Added "energy-reducing active arc flash mitigation system"



A Sho	rtz
a a del	Passentiti, 20127, processing, editor and failed participants of the second participants of the manufacture of the second participants of the second participants of the manufacture of the second participants of the second participants of the manufacture of the second participants of the second participants of the manufacture of the second participants of the second participants of the second participants of the manufacture of the second participants of the second participants of the manufacture of the second participants of the second participa
What's New in the 2014	NEC <sup>®</sup> : Arc Energy Reduction
Introduction	New Yorks (214 action of the National Devices in Cost) <sup>4</sup> (1987) <sup>4</sup> (1987) additional with the o local attention takes in the Insurance (16) and an execution in the Insurance (17)
	Sectores of the sectores of the sectores of the balance for another over a setter is drived. All to does 2011 we setter in the balance for and the sectores of the sectores of the sectores of the balance sequences resources of the sectores of the sectores of the sectores we does not any first and the sectores of the sectores of the sectores of the forecasts of the sectores of the sectores of the sectores of the forecasts of the sectores of the sectores of the sectores when the the sectores of the sectores of the sectores of the sectores of the sectores of the sectores of the sectores of the sectores of the sectores of the sectores of the sectores of the sectores of the sectores of the sector
What's in a Narw?	In the UP of the UP of the UP of the project of the UP of the U
	a) In 2014 estimation of the VICE, are surrange instantion in response indexes improve consideration and they address in studies the address the address evaluation is consultantional and the studies of the address in 1.2004 appendixes in the properties for a surrange and is a local and a studies instance. Table in a contribution interpretation and address in the instance. Table is a contribution study, and which may be an end and a studies of the studies and and address and address in the instance of 1000 historic science study, and which will be available. The first of 1000 historic science study, and science on properties and and of 1000 historic science study, and science on properties and and of 1000 historic science study. Science and address is the science, Table 2005.
	This achieves that a local basis was been been a basis for boundariant and a control to before the storing line that is provid
Retrieds to Reduce Clearing Time	the party the believe ranks as that
	(F) Done reference conclusions
	Deer sehenden konnelsening processes iste sources andersening termination and source is and index processing whereas the source of the selection of any termination and any selection to source to source and any any termination of the source of the source of the source of any termination of the source of the so
	()

# NFPA 70E Requirements

### **NFPA 70E Requirements**

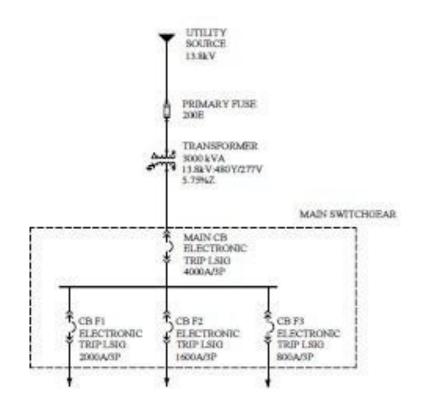


- Section 130.3 requires that an electrical hazard analysis be performed
  - When workers are going to be exposed to energized equipment operating at 50V or more
  - To consist of an evaluation of both shock and arc-flash hazards

# METHODS TO REDUCE CLEARING TIME

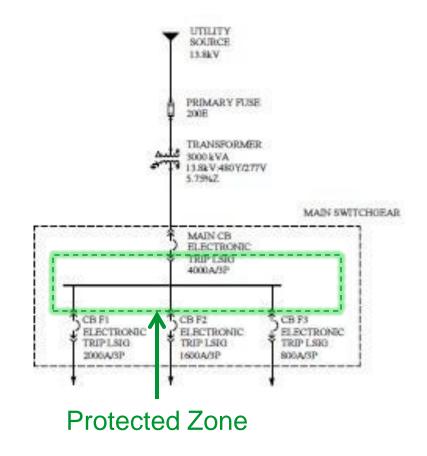
#### • What does ZSI do?

- Preserves coordination between main, tie and feeder circuit breakers
- Allows fast tripping for faults within the protected zone
- Available on LV & MV equipment



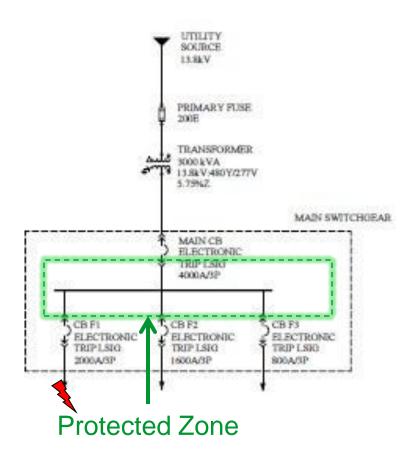
#### • How does it work?

- Wired connections between trip units or relays
- The protected zone is located between the connected devices



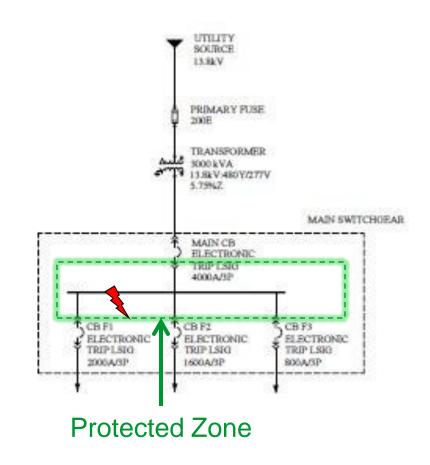
#### Downstream Faults

- If a downstream circuit breaker detects an overcurrent condition it sends a restraining signal to the upstream circuit breaker
- The upstream circuit breaker then follows its normal timecurrent characteristics and serves as a backup



#### In Zone Faults

- If the upstream circuit breaker detects an overcurrent condition above its short time pickup setting...
- But the downstream circuit breakers do not...
- Then the upstream circuit breaker will not receive a restraint signal and it will trip with no intentional time delay



#### Advantages

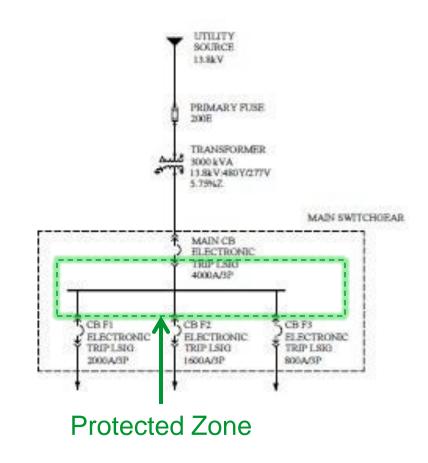
- Fast clearing of faults without sacrificing coordination
- Automatic no operator intervention required

#### Disadvantages

- Protection only within zone
- Works only with electronic trip units and relays

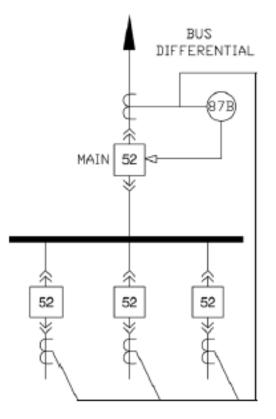
#### Caveats

 Short time pickup on the upstream device must be set below the prospective arcing fault current



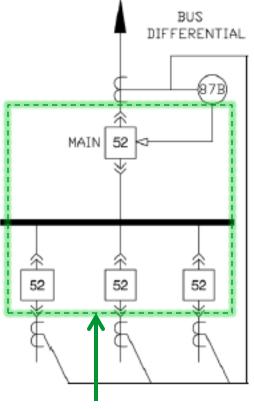
• What does differential relaying do?

- Preserves coordination between main, tie and feeder circuit breakers
- Allows fast tripping for faults within the protected zone
- Primarily available on MV equipment
- Can be applied for both phase & ground fault protection



#### • How does it work?

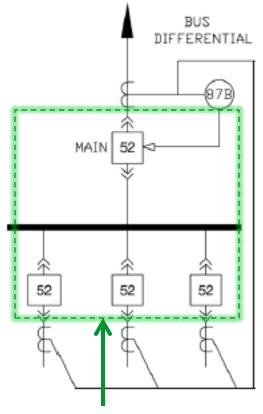
- Relay class CTs are connected to each external connection to the protected bus
- The CTs are connected such that if all the currents entering the bus equal all the currents leaving the bus, there is no net current flow into the relay
- A bus fault will cause an unbalance of the incoming and outgoing currents and cause the relay to operate
- The protected zone is located between the connected CTs



**Protected Zone** 

#### Advantages

- Very sensitive to bus faults but immune to load inrushes or passthrough faults
- Fast clearing of faults without sacrificing coordination
- Automatic no operator intervention required



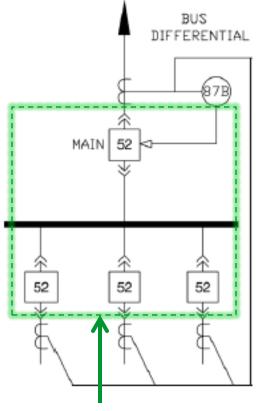
**Protected Zone** 

#### Disadvantages

- Less common at LV due to the increased space requirements for relay class CTs, differential protective relays and additional wiring complexity
- The costs associated for LV differential relaying protection are also substantial when compared to the cost of the base equipment

#### Caveats

 CT saturation in LV applications may limit use



**Protected Zone** 

#### What does energy-reducing maintenance switching do?

 An energy-reducing maintenance switch allows a worker to reduce the clearing time of a circuit breaker while working within an arc-flash boundary



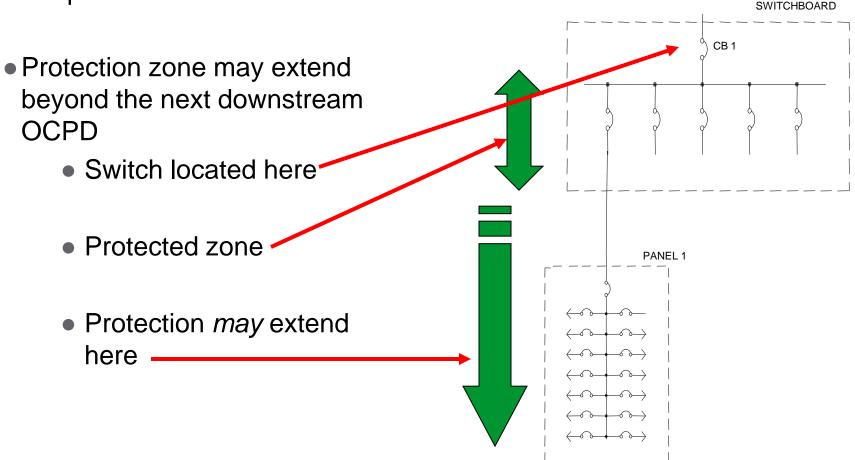
#### • How does it work?

- The switch may be connected to a circuit breaker or a protective relay
- The switch may...
  - Lower the instantaneous pickup setting
  - Utilize a faster acting instantaneous trip function
  - Activate an alternate set of trip settings
- The "switch" may be a lockable switch, proximity sensor or communications system



#### Advantages

• Simple



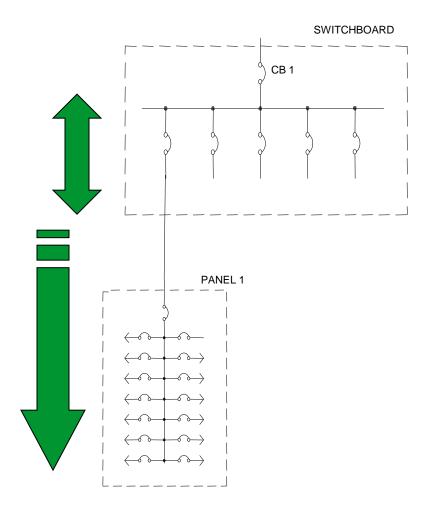
#### Disadvantages

- Requires additional steps in the live work procedure
- Requires operator intervention in order to work
- May compromise coordination
- Will the maintenance person remember to turn the switch ON and OFF?

		Encaded Depairs []	One-case Uni Only [1]
Building: Bo	and Area		Authoritania #
hild Suppression		How Yest	Explanation Date:
Description of work to be	den:		
Description of Grout/Hay	ápmetti		
And disation for soly open	men cannot be do on	negard	
Broaks of Hank Hasard	Andrew COPPA-70	6 384 (31.2)	
Maximum Veilage:	Clavy Vola	type Rating (Inspect physics before not, check	k contificación data)
Limited Approach Docade			of Approach Bonnitary 11
Reads of Asy Firsh Has			
Reit Catoperti	and and and and	That Potenties Resultery (0.1	
Al Nami The Int	and a second	Transformers & monthly 1971	
Fin Brindled Child		Iver ATTY Baile	
Engined Address 1		the construction	
		and the left with the left	
Safety Clevilled (Ferlit			
	and 1776 114, 1796 or	statilized, and note (MTheoreholder of superprese.	
	ed. This protect mad	In States of STEPS, E2147 114, 2711, and first, he also	to out off off power sources.
and here immediate a	ed. This prove mad		t to put off all power sources.
and these introduction of Descriptional statistics and party	nd. This process and minimum in a polyresis.	In States of STEPS, E2147 114, 2711, and first, he also	to cat off all power concess.
and here incording a	ed. The proof and some in a physical separate improvel of racial appendix	In States of STEPS, E2147 114, 2711, and first, he also	t is out off off prover contexts.
and have recorded and re bracketed scalar and re Descent all pressive and an Descent addressive and an	ed. This process and many the physical opposite improved of rectal approach many horizont	CTDIC	
and here insteaded and re- builded water and re- Reserve all powelry at Decharge of powelry at Decharge of powelry at	ed. The process and second in a plophers of expression in process of reaching approval. And reaching approval.	The second of TPA (FIGURE 101, 171), and it is the set of the second of the second sec	and tunes fit.
and here insteaded and re- builded water and re- Reserve all powelry at Decharge of powelry at Decharge of powelry at	ed. The process and second in a plophers of expression in process of reaching approval. And reaching approval.	CTDIC	and tunes fit.
and here insteaded and re- builded water and re- Reserve all powelry at Decharge of powelry at Decharge of powelry at	ed. The process and second in a plophers of expression in process of reaching approval. And reaching approval.	The second of TPA (FIGURE 101, 171), and it is the set of the second of the second sec	and tunes fit.
All these manufactures Described traditional pro- Business of Description Descriptions and pair from Description and pair from Approximations of the pair Approximation of the pa	A Data proved and approximation of the second of the Life approximation of the second of the Life approximation of the second of the Life approximation of the second of the second of t	The second of TPA (FIGURE 101, 171), and it is the set of the second of the second sec	and tunes fit.
and here interediates breaked wells and re- line terms of powelty a Discharge wells and in Discounted pitched because for all	A Data proved and approximation of the second of the Life approximation of the second of the Life approximation of the second of the Life approximation of the second of the second of t	The second of TPA (FIGURE 101, 171), and it is the set of the second of the second sec	of years II.
and have recent laws bandword wester weeking a Demonstration of providing and Demonstration of the law bandword politikity of APPROV 642.8 Housed analysis performance	A Data proved and approximation of the second of the Life approximation of the second of the Life approximation of the second of the Life approximation of the second of the second of t	The second of TPA (FIGURE 101, 171), and it is the set of the second of the second sec	Of Search II.
and here remedian a business leads only and Deplement of provide a Deplement of a state of Deplement of a state of the Deplement of the state APPROFIANT Neurof antipies performant Memory antipies performant Memory and performant	ed. The processes of the processes of the large of the second second second of the large of the second seco		The Date
and here remediate a bandwei unter weiten Denoren all precity a Denoren all precity a Denomination of pit field Nex atta former for all APPART 42.0 Notation antitein precision dati hagaretane	ed. The proof and second control of the second of the large of the second second barries of the second second barries of the second second the second second second second second the second se		Date Date Date
all here energieles. benderet entre energieles Dennes of pressing a Dennes of pressing a Dennes of pressing and ArrPROV 42.8 Named and rein preference ArrBROV 42.0 Pressing Dennes PHT 12.00 Capitres PHT 12.00 Capitres Director Dennes Director Capitres Director Dennes Director Capitres Director Director Capitres	ed. The proof of the second se	Norman (1999) AND (1997) The start of the start and the start of the start of the start of the start of day, and one start of the start	Dist Autors II. Dist Dist Dist Dist.
all there executions and the second s	In the process was seen in a the short of a second		Par Dan Dan Dan Dan Dan Dan
all here energieles. benderet entre energieles Dennes of pressing a Dennes of pressing a Dennes of pressing and ArrPROV 42.8 Named and rein preference ArrBROV 42.0 Pressing Dennes PHT 12.00 Capitres PHT 12.00 Capitres Director Dennes Director Capitres Director Dennes Director Capitres Director Director Capitres	ed. The proof of the second se	Norman (1999) AND (1997) And Andreas Andreas (1999) Andreas (1999) Andreas (1999) Andreas (1999)	Dist Autors II. Dist Dist Dist Dist.
All there encoded as beaked to de encoded as beaked as a product as beaked as a product as beaked and the beak beak and and the beak beak and and the beak of the product as the product as the product as beaked and the product beak beak as the product as beak beak as the product as beak beak as the product as beak beak as the product as the product as beak beak as the product as the product as beak beak as the product as beak beak as beak beak as the product as beak beak as the product as beak beak as the product as beak beak as beak beak as the product as beak beak as the product as the product as beak beak as the product as beak beak as the product as	In the process was seen in a the short of a second	Norman (1999) AND (1997) And Andreas Andreas (1999) Andreas (1999) Andreas (1999) Andreas (1999)	Par Dan Dan Dan Dan Dan Dan
All there encoded as beaked to de encoded as beaked as a product as beaked as a product as beaked and the beak beak and and the beak beak and and the beak of the product as the product as the product as beaked and the product beak beak as the product as beak beak as the product as beak beak as the product as beak beak as the product as the product as beak beak as the product as the product as beak beak as the product as beak beak as beak beak as the product as beak beak as the product as beak beak as the product as beak beak as beak beak as the product as beak beak as the product as the product as beak beak as the product as beak beak as the product as	In the process was seen in a the short of a second	Norman (1999) AND (1997) And Andreas Andreas (1999) Andreas (1999) Andreas (1999) Andreas (1999)	Par Dan Dan Dan Dan Dan Dan
All there encoded as beaked to de encoded as beaked as a product as beaked as a product as beaked and the beak beak and and the beak beak and and the beak of the product as the product as the product as beaked and the product beak beak as the product as beak beak as the product as beak beak as the product as beak beak as the product as the product as beak beak as the product as the product as beak beak as the product as beak beak as beak beak as the product as beak beak as the product as beak beak as the product as beak beak as beak beak as the product as beak beak as the product as the product as beak beak as the product as beak beak as the product as	In the process was seen in a the short of a second	Norman (1999) AND (1997) And Andreas Andreas (1999) Andreas (1999) Andreas (1999) Andreas (1999)	Par Dan Dan Dan Dan Dan Dan
All there encoded as beaked to de encoded as beaked as a product as beaked as a product as beaked and the beak beak and and the beak beak and and the beak of the product as the product as the product as beaked and the product beak beak as the product as beak beak as the product as beak beak as the product as beak beak as the product as the product as beak beak as the product as the product as beak beak as the product as beak beak as beak beak as the product as beak beak as the product as beak beak as the product as beak beak as beak beak as the product as beak beak as the product as the product as beak beak as the product as beak beak as the product as	In the process was seen in a the short of a second	Norman (1999) AND (1997) And Andreas Andreas (1999) Andreas (1999) Andreas (1999) Andreas (1999)	Par Dan Dan Dan Dan Dan Dan
All there encoded as beaked to de encoded as beaked to de encodes and beaked as the encodes and beaked and the beak beak and and the beak beak and and the performant and hapertown (HT 1281 Capited) HIT 1281 Capited HIT	In the process was seen in a the short of a second	Norman (1999) AND (1997) And Andreas Andreas (1999) Andreas (1999) Andreas (1999) Andreas (1999)	Par Dan Dan Dan Dan Dan Dan
all there executions and the second s	In the process was seen in a the short of a second	Norman (1999) AND (1997) And Andreas Andreas (1999) Andreas (1999) Andreas (1999) Andreas (1999)	Par Dan Dan Dan Dan Dan Dan
all there executions and the second s	In the process was seen in a the short of a second	Norman (1999) AND (1997) And Andreas Andreas (1999) Andreas (1999) Andreas (1999) Andreas (1999)	Par Dan Dan Dan Dan Dan Dan
all there executions and the second s	In the process was seen in a the short of a second	Norman (1999) AND (1997) And Andreas Andreas (1999) Andreas (1999) Andreas (1999) Andreas (1999)	Par Dan Dan Dan Dan Dan Dan
all there executions and the second s	In the process was seen in a the short of a second	Norman (1999) AND (1997) And Andreas Andreas (1999) Andreas (1999) Andreas (1999) Andreas (1999)	Par Dan Dan Dan Dan Dan Dan
all there executions and the second s	In the process was seen in a the short of a second	Norman (1999) AND (1997) The start of the start and the start of the start of the start of the start of day, and one start of the start	Par Dan Dan Dan Dan Dan

#### Caveats

- Reduced instantaneous trip setting must be below the prospective arc fault current
- Extension of the zone of protection depends on the prospective arc fault current downstream with respect to the instantaneous trip setting



### **Energy-Reducing Active Arc Flash Mitigation System**

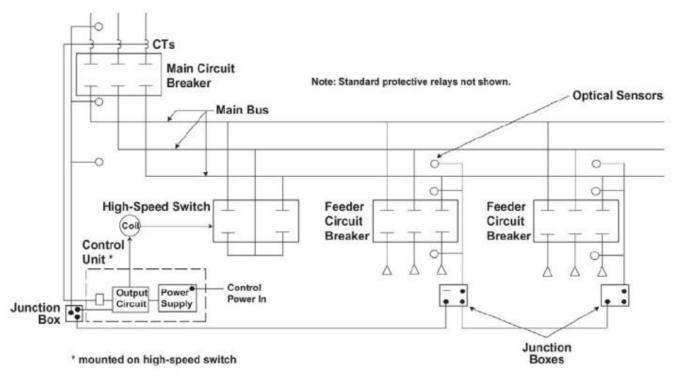
- What does an active arc flash mitigation system do?
  - Detects an arc flash and reduces the arc energy by...
    - Interrupting the flow of current with no intentional delay, or
    - Transferring the current flow to an alternate path



### **Energy-Reducing Active Arc Flash Mitigation System**

#### • How does it work?

- A relay senses the flash of light caused by the arc combined with the simultaneous increase in current (or other inputs)
- The relay closes a high speed crowbar switch or similar device



### **Energy-Reducing Active Arc Flash Mitigation System**

#### Advantages

- Automatic no operator intervention required
- Can reduce the amount of damage that the equipment itself sustains during the arcing fault event

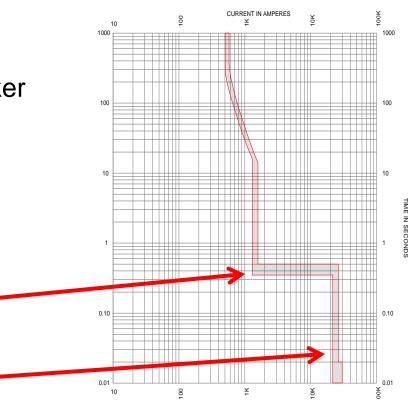
#### Disadvantages

- Cost
- Space Required



#### **Instantaneous Trip**

- The instantaneous trip on a circuit breaker should be considered an approved equivalent means if it is set below the prospective arc fault current
- It could be a...
  - Field adjustable instantaneous trip
  - Fixed instantaneous override trip



Current Scale X 10<sup>4</sup>0 Reference Voltage: 480

#### **Instantaneous Trip**

#### Advantages

- Nothing extra to buy
- No additional space required
- Protection zone may extend beyond the next downstream OCPD
  - Instantaneous located here
  - Protected zone
  - Protection may extend here
- Automatic no operator intervention required



SWITCHBOARD

CB 1

PANEL 1

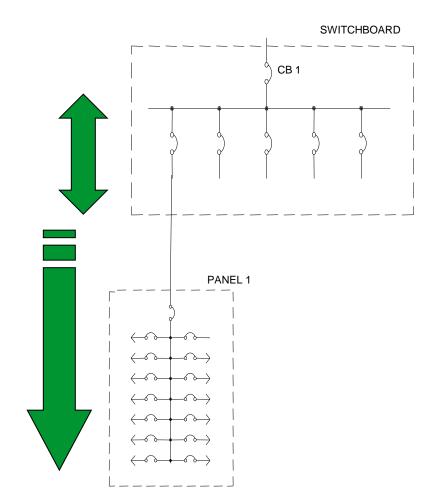
#### **Instantaneous Trip**

#### Disadvantages

 May compromise coordination

#### Caveats

- Instantaneous trip setting must be below the prospective arc fault current
- Extension of the zone of protection depends on the prospective arc fault current downstream



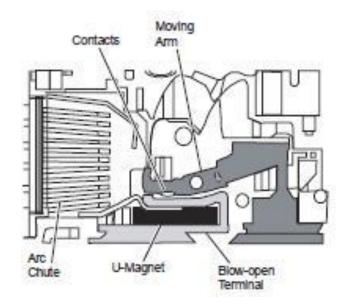
#### **Masterpact Low Arc Flash Circuit Breakers**

#### • What do they do?

• Open quickly in the event of an arc fault

#### • How do they work?

• The blow-off current path opens the contacts quickly





### **Approved Equivalent Means**

#### Masterpact Low Arc Flash Circuit Breakers

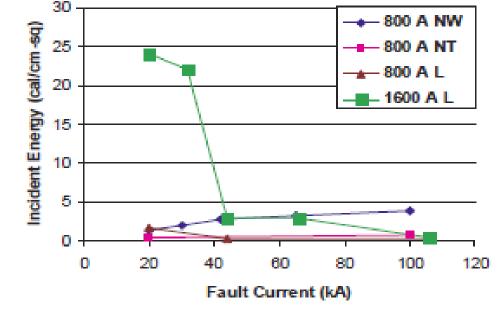
#### Advantages

- Nothing extra to buy
- No additional space required
- Automatic no operator intervention required

### Disadvantages

 May compromise coordination

Incident Energy Values for Masterpact NW and NT and Circuit Breakers with Class L Fuses

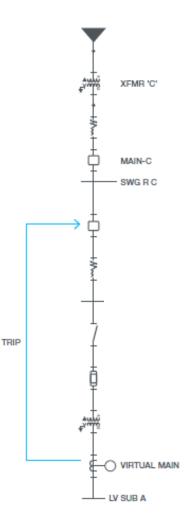




## **Approved Equivalent Means**

#### **Transfer Trip**

- aka virtual main
- CTs located on the secondary side of the transformer feed a relay
- Relay output connected to the device on the primary side of transformer



### **Approved Equivalent Means**

 Arc flash reduction methods that should NOT be considered an approved equivalent means

- High Resistance Grounding
  - •Can reduce the phase to ground hazard
  - •Cannot reduce the phase-to-phase hazard
- Arc resistant equipment
  - •Can reduce the hazard when covers and doors are in place
  - Cannot reduce the hazard when covers are removed and doors are open
  - Note: internal damage can be significant

## **Meeting the Code**

Meeting the letter of the Code



- It is relatively easy to meet the letter of the 240.87 requirements without actually achieving a real improvement in worker safety
- Meeting the spirit of the Code
  - Achieving a real improvement in worker safety it what 240.87 is all about, but that requires some carefully thought out engineering

## **DESIGN CONSIDERATIONS**



 Arc-flash mitigation involves taking steps to minimize the level of hazard associated with an arc-flash event

• Reduce the potential severity of an incident and/or...

• Reduce the likelihood (risk) that an incident will occur



#### ANSI Z10-2012 Occupational Health and Safety Management Systems

- Defines a hierarchy of mitigation controls as follows, listed from least-to most-effective:
  - Personal Protective Equipment (PPE)
  - Administrative Controls (work policies & procedures)
  - Warnings (including awareness training)
  - Engineering Controls
  - Substitution (of less hazard materials, processes, etc.)
  - Elimination
- Safety by design is always the best approach......



#### **Engineering Controls**

- Application of products or design techniques to mitigate the arc-flash hazard
- They are considered more effective than PPE because they seek to reduce the degree of hazard
- More effective than administrative controls and warnings because they often do not rely solely on workers following proper procedures and safe work practices
- The "sweet spot" for arc flash mitigation

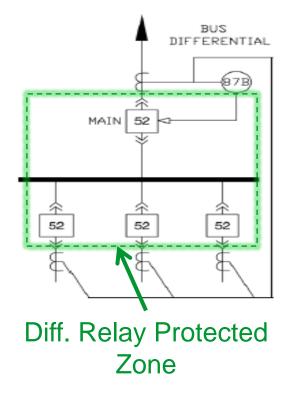


- Per the equations in IEEE Std. 1584-2002, arc flash incident energy varies linearly with time
  - Double the duration of the arcing fault and the available energy doubles
  - Halve the duration and the energy is cut in half
  - Proper selection of overcurrent protective devices that will quickly clear arcing faults from the power system is a powerful mitigation strategy

#### • All Means Establish a Zone of Protection

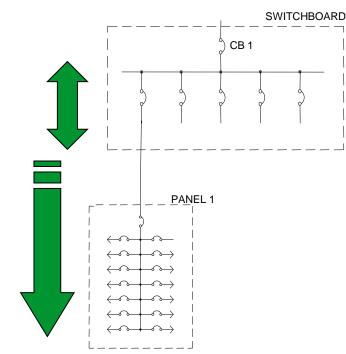
- Where is the arc energy reduction required?
  - In the equipment where the reduction means is located?
  - At downstream equipment?

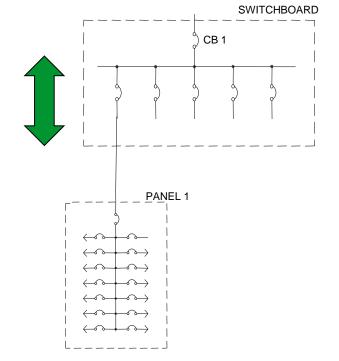




#### All Means Establish a Zone of Protection

- Where is the arc energy reduction required?
  - In the equipment where the reduction means is located?
  - At downstream equipment?





Maintenance Switch Protected Zone

#### Active Arc Flash Protected Zone

# • Will the means really reduce the hazard?

- Equipment must be labeled for the arc flash hazard that exists in zone 1
- Any arc energy reduction means only reduces the hazard in zone 3, unless equipment is compartmentalized



Zone 1 – Line side of main device

# Zone 2 – Load side of main device

Zone 3 – Downstream equipment

#### Equipment

 If equipment is group mounted, such as UL panelboards and switchboards, can the means be effectively located on the main device?

#### Zone Selective Interlocking

 Short time pickup on the upstream device needs to be set below the prospective arcing fault current at the downstream device

#### **Maintenance Switching**

- Where should the switch be located?
  - At the circuit breaker it controls?
  - At the panel where the live work is to be performed?
- Is it only suitable for reducing the hazard at remotely fed equipment?
- Where should the indicator be located?
- Is it possible to lock the switch in the activated mode?
  - Can the maintenance people use their uniquely keyed padlocks on the switch?
  - Can multiple padlocks be used?
  - If the system can be actuated from more than one location, does locking a switch in one location disable the other locations?

#### **Maintenance Switching**

- Is a proximity sensor acceptable?
  - Is it lockable?
  - Is inadvertent operation possible?
  - Is motion necessary for activation?
  - Does the equipment have rear or side access? If so, will there be sensors in other locations?
  - What if the equipment to be worked on is remotely located?
- Is activation via a communications system acceptable?
  - Can the function be deactivated remotely <u>while</u> the equipment is being worked on?

#### **General Considerations**

- Will transformer or motor inrushes cause the means to activate?
  - A second coordination study should be done
- For LV equipment, per IEEE 1584 the low end of the short time pickup tolerance band should be no more than 85% of the prospective arcing fault current at the downstream device

#### Labeling

• How will the equipment be labeled? With two labels? Will these be confusing?

### Recommendations

#### Safety by design

- Separately mounted mains
- Remote operation and racking

#### Conduct an arc flash study

- Preliminary
- Final

#### Effectively use reduction means

- Be aware of the protected zone
- Coordinate design with safety procedures and PPE available or in use at the facility

### Resources

- New 2011 NEC Requirement Regarding Non-Instantaneous Trip Circuit Breakers
  - Data Bulletin 0100DB1019
  - How to comply with the 2011 NEC requirements
- What's New in the 2014 NEC: Arc Energy Reduction
  - Data bulletin 0760DB1402
  - How to comply with the 2014 NEC requirements
- Arc Flash Reduction Systems—Are They Always a Good Idea?
  - Data Bulletin 0600DB0901
  - Application concerns that should be considered



### Resources

- Reducing Fault Stress with Zone-Selective Interlocking
  - Data bulletin 0600DB0001
  - What it is, how it works, how to design, how to install, how to test
- Square D Preferred Methods for Arc-Flash Incident Energy Reduction
  - Data bulletin 3000DB0810
  - Reviews various methods, pros & cons

#### Arc Flash Mitigation

- White paper AT327
- Overview of the subject and reduction means



### Resources


#### Arc Flash Protection with Masterpact NW and NT Circuit Breakers

- Data bulletin 0613DB0202
- How they work, what they can do
- Arc Terminator Active Arc-Resistant Switchgear
  - Handouts 6000HO0902 & 6055HO0101
  - How it works, how it is installed, what it can do

#### Arc Flash: Solutions For Electrical Workplace Safety

- Brochure 0613BR0302
- Overview of Square D AF solutions & services





# **Questions???**

# Thank you!!!

Ed Larsen Schneider Electric USA 3700 6<sup>th</sup> Street SW Cedar Rapids, IA 52404 <u>ed.larsen@schneider-electric.com</u> Phone: 319-369-6422 Fax: 319-369-6600