

The Digital Logbook: Say goodbye to paperwork

EcoStruxure[™] Facility Expert







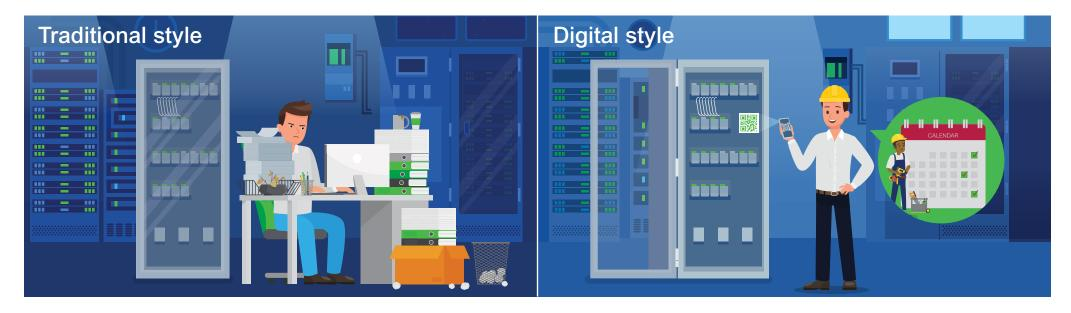
- > Introducing the Digital Logbook
- > Toss the paper, deliver digitally
- > How it works
- > Power up maintenance, expand your offerings
- > Take a closer look and get started

Introducing the Digital Logbook

The digital logbook is an easy to use collaborative tool that keeps record of important documentation and maintenance schedules.

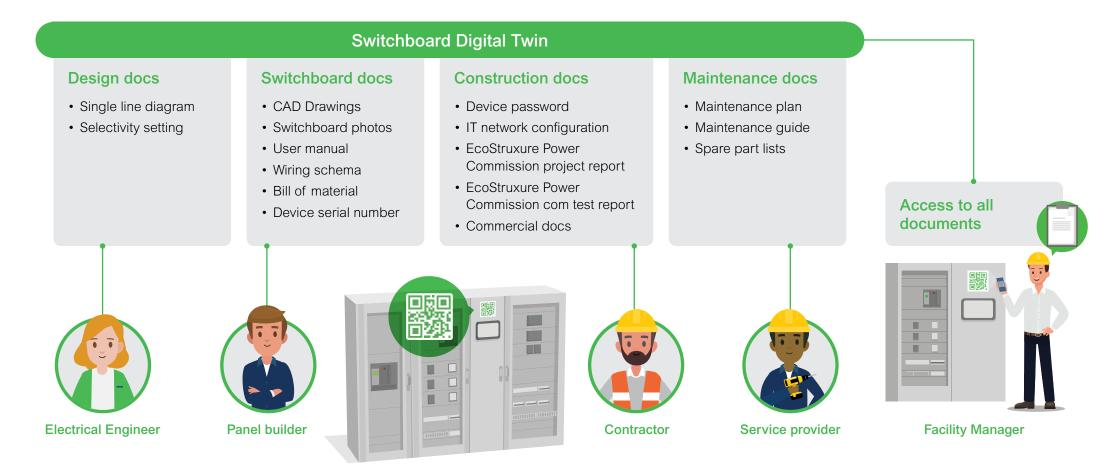
With EcoStruxure Power from Schneider Electric, you can offer your customers the cutting-edge, end-to-end digital solutions they are looking for to make their buildings more efficient and reliable. And now, with the addition of the Digital Logbook, EcoStruxure Power is an even stronger asset in all phases of a building's lifecycle – from design and installation to operation and maintenance.

The digital logbook can be initiated by a panel builder using EcoStruxure Power Commission during switchboard construction. Then during the project handover, this "digital twin" can be shared to the contractor or the Facility Manager on EcoStruxure Facility Expert. The "Digital Twin" allows people to keep record of important construction documentations, user guide and maintenance schedules, collaborating better and delivering with greater insights and cost savings. And once a building is operational, facility managers or service providers have easy access to key information and maintenance plan which is critical for electrical facility upkeep.



Easily collaborate, share and find documents

Everyone on the project team – from electrical engineers and panel builders to contractors and service providers – has easy access to vital, up-to-date documentation. From construction to operation, all project partners can access and manage digital documents using a simple QR code at the switchboard.

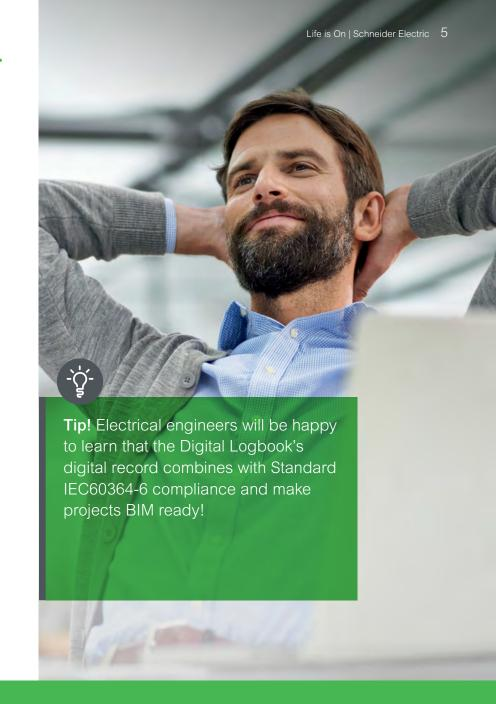


Toss the papers and deliver the switchboard digitally

The Digital Logbook allows you to eliminate paperwork, outdated files, conflicting data and unclear project roles; and there are no more hold-ups because you can't get your hands on the information you need when you need it.

A digital representation of the project switchboard is available to team members via a QR code on the outside of the switchboard panel. This paperless solution provides convenient reference at all times, including during the factory acceptance test (FAT) at the vendor's facility and the site acceptance test (SAT) at your client's location.

It saves time throughout the commissioning, operations, and maintenance stages of a project.





Low Voltage Electrical Installations



IEC 60634-6 defines the rules for the design, erection, and verification of electrical installations. Hence, a verification report must be produced upon installation of a new panel, or a report that lists alterations and additions to any existing panel.

By adhering to this standard and carrying out regular checks, electrical facility problems are reduced and increase costs savings.

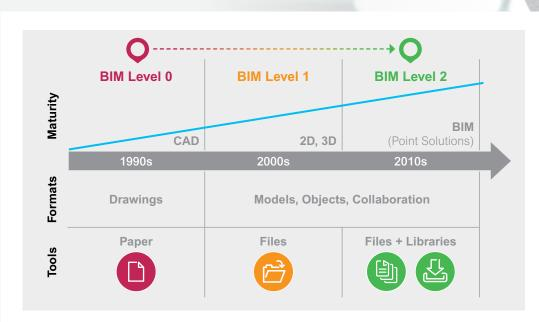


About BIM

(Building Information Modeling)

BIM is a powerful tool that can change the way our industry designs, constructs, operates and maintains facilities.

Digital LogBook helps Specifiers to make projects BIM ready at level2!





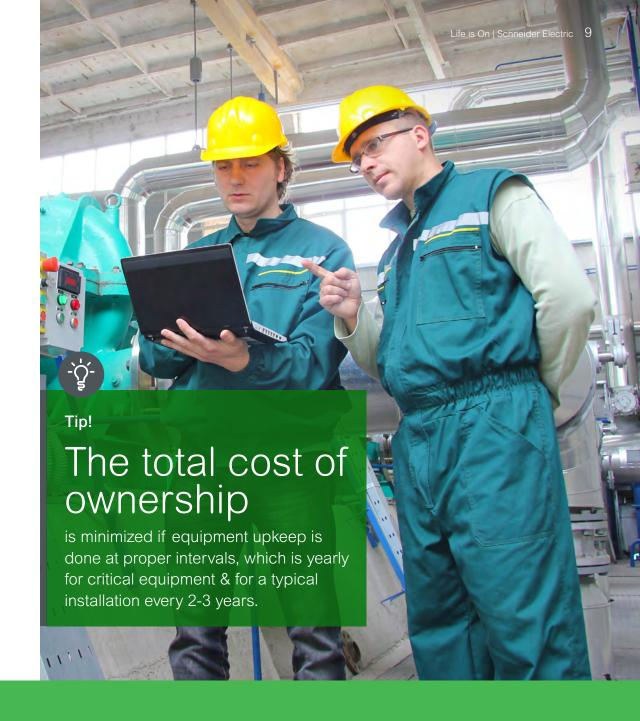
Information being shared by traditional paper drawings or in some instances, digitally via PDF, essentially separate sources of information covering basic asset information.

O To Level 2 BIM:

Level 2 BIM is distinguished by collaborative working, and requires an information exchange process which is specific to that project and coordinated between various systems and project participants.

The importance of maintenance

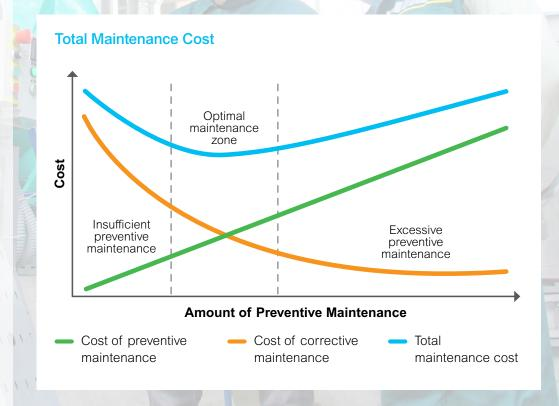
Performing maintenance before things break minimizes the cost of owning and operating a panel. According to IEEE 493, poorly maintained switchboards are 62% more likely to fail. And North America's NFPA 70B standard notes that the total cost of ownership is at a minimum if equipment upkeep is done at proper intervals. These are strong incentives to be proactive about maintaining your power installation.



Minimize the asset total cost of ownership




The lowest total annual expense is realized by maintaining an inspection frequency that keeps the sum of repair / replacement and Equipment Preventive Maintenance costs at a minimum. The total cost of ownership is optimized if preventive maintenance is performed each 2-3 years.



IEEE 493

Reduce risk of downtime & fire maximize asset lifetime



Experience indicates that equipment lasts longer and performs better when covered under a preventive maintenance program. An effective preventive maintenance program can reduce accidents and operator error, and minimize costly breakdowns and unscheduled outages by

identifying and solving problems early, before they become major problems. The risk of failure is multiples when the system is poorly maintained.

Table 5-3 – Percentage of failure caused from inadequate maintenance vs. month since maintained

Failure (months since maintained)	All electrical equipment classes combined (%)	Circuit breakers (%)	Motor (%)	Open wire (%)	Transformers (%)
Less than 12 month ago	7.4	12.5ª	8.8	O ^a	2.9ª
12 to 24 months ago	11.2	19.2	8.8	22.2ª	2.6ª
More than 24 months ago	36.7	77.8	44.4	38.2	36.4
Total	16.4	20.8	15.8	30.6	11.1

Simplify and improve maintenance

The Digital Logbook helps project teams by facilitating the planning, record-keeping, scheduling, and inspection that must be followed regardless of whether a machine is functioning at an optimal level or not. Users are able to track how many days or other units of time have passed since the last maintenance tasks were performed and then arrange for work to satisfy the schedule, keeping in mind holidays, shutdowns, and critical times when a panel or equipment cannot be taken offline.



With the Digital Logbook in place, you are able to:



Ease the setup of preventative maintenance plans, thanks to auto-generated maintenance templates



Streamline maintenance and operation by assigning tasks and centralizing maintenance schedules, logs, and reports



Gain clearer visibility on all the accomplished projects to relay to customers



Leverage your digital community to solve issues quickly



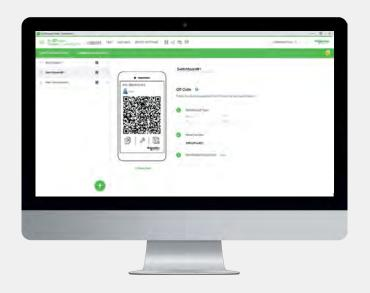
Keep your electrical installation healthy and maximize its life



Step

Commission the switchboard and create a unique QR code

Set up and test all the connected devices in your electrical panel with EcoStruxure Power Commission. The intuitive software also provides the ability to create the QR code, the unique identifier of the switchboard, for immediate collaboration and access to upload historical information of the equipment.



EcoStruxure Power Commission





Step

Take the complexity out of commissioning

EcoStruxure Power Commission is an all-in-one software tool that allows easy setup, reliable testing, and integrated reporting for all electrical devices inside the panel as well as Digital Logbook creation. You can even use the Digital Logbook to track older, non-connected devices.

- Locate all smart devices, test communications, and confirm proper wiring with just a few clicks
- Get a clear picture of your entire smart panel through integrated testing and comprehensive reporting, reducing your overall processing time
- Configure all your switchboard smart devices at once, driving efficiency every step of the way
- Identify electrical system setting inconsistencies and take fast corrective action
- Initialize the Digital Logbook and dedicated QR code quickly and easily

EcoStruxure Power Commission





Link the project to EcoStruxure Facility Expert



With EcoStruxure Power Commission, share the project and seamlessly export the data to EcoStruxure Facility Expert.



EcoStruxure Power Commission






Upload the documents of the switchboard configuration

With EcoStruxure Facility Expert, the online community can now upload useful document and information for the complete life cycle of the equipment, including construction, installation and maintenance history.











Deliver the switchboard and provide customer access

With EcoStruxure Facility Expert, give your clients and/or facility managers' quick access to the convenient and up-to-date information of the tagged equipment via the QR code.







Set up preventative maintenance plan

With EcoStruxure Facility Expert automatically access the primary maintenance plan, schedule operations, log your activities and share reports with your digital community.









• • • • •





Faster access to your asset information

The creation of the Digital Logbook ensures the availability of project lifecycle documentation, including the single-line diagram, maintenance plan, and more.

- Track your assets for long-term maintenance schedules and task reminders
- Log and access asset history, documentation, and collaborative information with one simple scan
- Generate inspection and activity reports on the spot
- Identify maintenance status at a glance

Improve efficiency, increase profitability

The digital logbook is offered for operations in free and subscription-based versions, and it lets you manage facilities to and teams via your smartphone or tablet. Routine matinenace is easier, and troubleshooting is faster, making operations more reliable, efficient, and cost-effective. By improving the efficiency of operations and team – you can reduce your costs and improve business continuity.



EcoStruxure Facility Expert – Operations



EcoStruxure Facility Expert – Energy



IoT cloud software allows you to deliver operational and energy efficiency while ensuring business continuity.



In addition to the free software allows you to deliver greater operational while ensuring business





EcoStruxure Facility Expert – Operations Data trends on automatic storage of Smart alerts with Asset details actionable data available from Actionable task Maintenance status schedules & and localization at a glance*

manager with long



This feature is available without subscription

Collaboration



EcoStruxure Facility Expert – Operations





In addition to the free software allows you to deliver greater operational while ensuring business



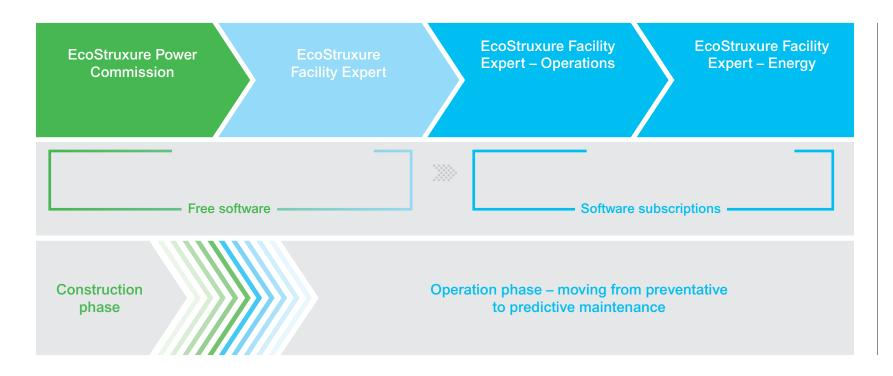




EcoStruxure Facility Expert – Energy

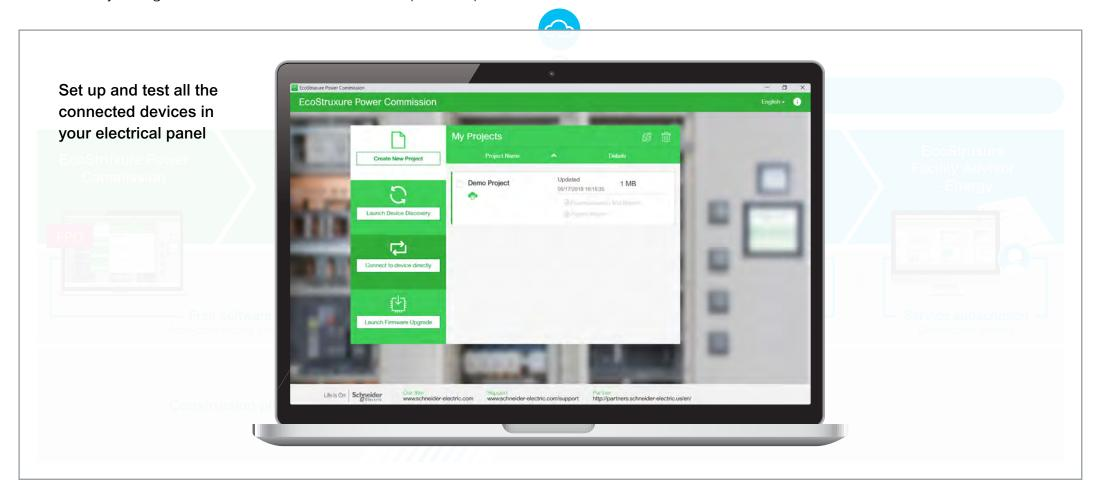


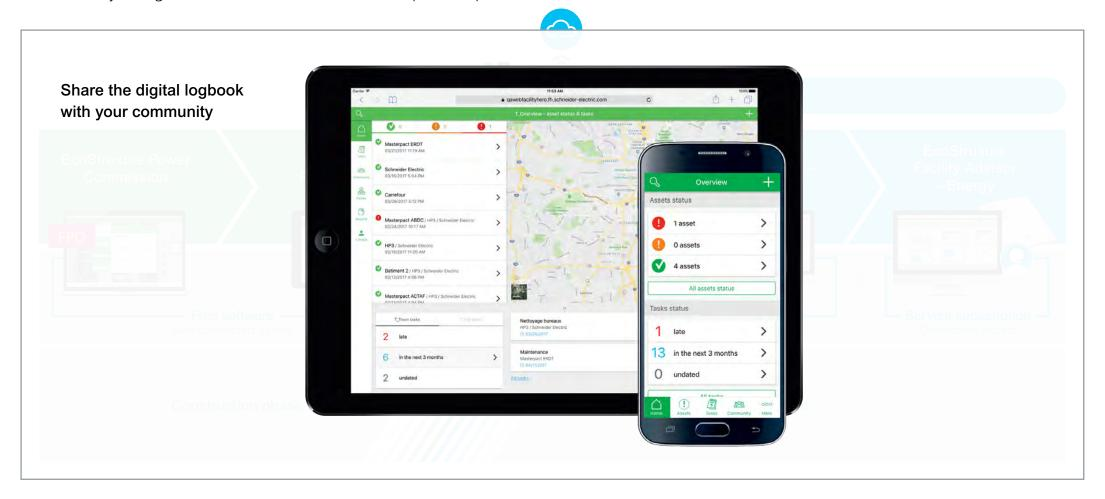
Our variety of digital solutions from construction to operation phases.

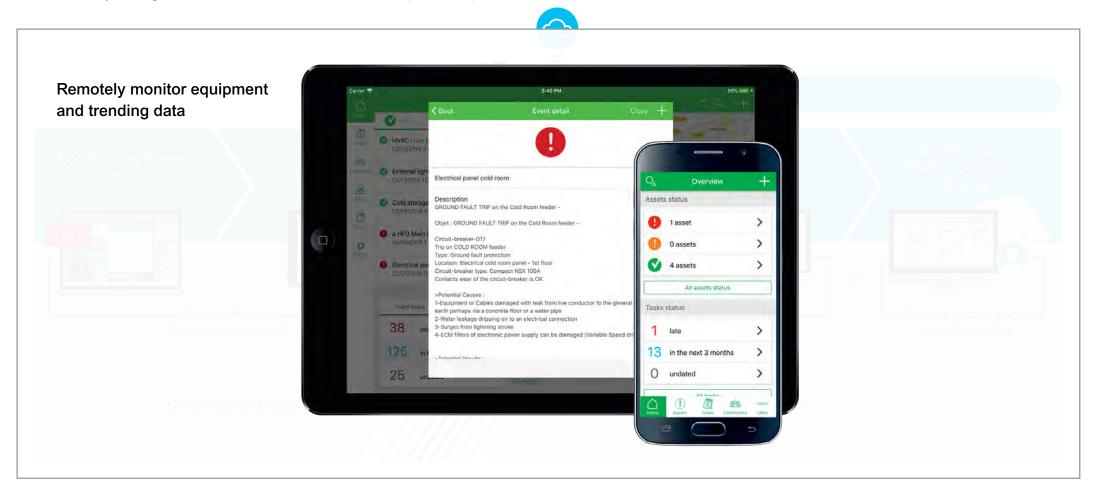


Digital tools for your day to day activities

		EcoStruxure* Facility Expert			
Features	Power Commission		Operations	Energy	
Automatic device discovery	1				
Communication Test & Report	1				
Device Check up & Control	1				
Setting consistency check	1				
QR code creation	1	1	1		
Load the as build documents		1	1		
Asset status and map localization		1	✓		
Asset log history and reference document library		1	1		
Maintenance plan and task reminders		1	1		
Task manager features (ex. task assignment, notifications)		1	1		
One-click intervention reports		1	1		
Collaborative features (ex. chat, information sharing)		1	1		
Alarms for threshold and status changes			×		
Preconfigured alarms for Schneider Electric assets (LV/MV)			1		
Custom alarms for 3rd party assets					
Data trending on assets: T°C, running hours, voltage, current			1		
Energy consumption and cost monitoring: main, usage, zone, meter				1	
Power demand and power factor monitoring				1	
Alerts for over-target energy consumption				1	
Multi-site comparisons, consumption aggregation				1	
Energy site performance vs. standards				1	
Monthly scorecards				1	









EcoStruxure Power Commission & Facility Expert

Digital tools for your day to day activities

Footungs	EcoStruxure Power	EcoStruxure [™] Facility Expert			
Features	Commission		Operations	Energy	
Automatic device discovery	✓				
Communication Test & Report	✓				
Device Check up & Control	✓				
Setting consistency check	✓				
QR code creation	✓	✓	✓		
Load the as build documents		✓	✓		
Asset status and map localization		✓	✓		
Asset log history and reference document library		✓	✓		
Maintenance plan and task reminders		✓	✓		
Task manager features (ex. task assignment, notifications)		✓	✓		
One-click intervention reports		✓	✓		

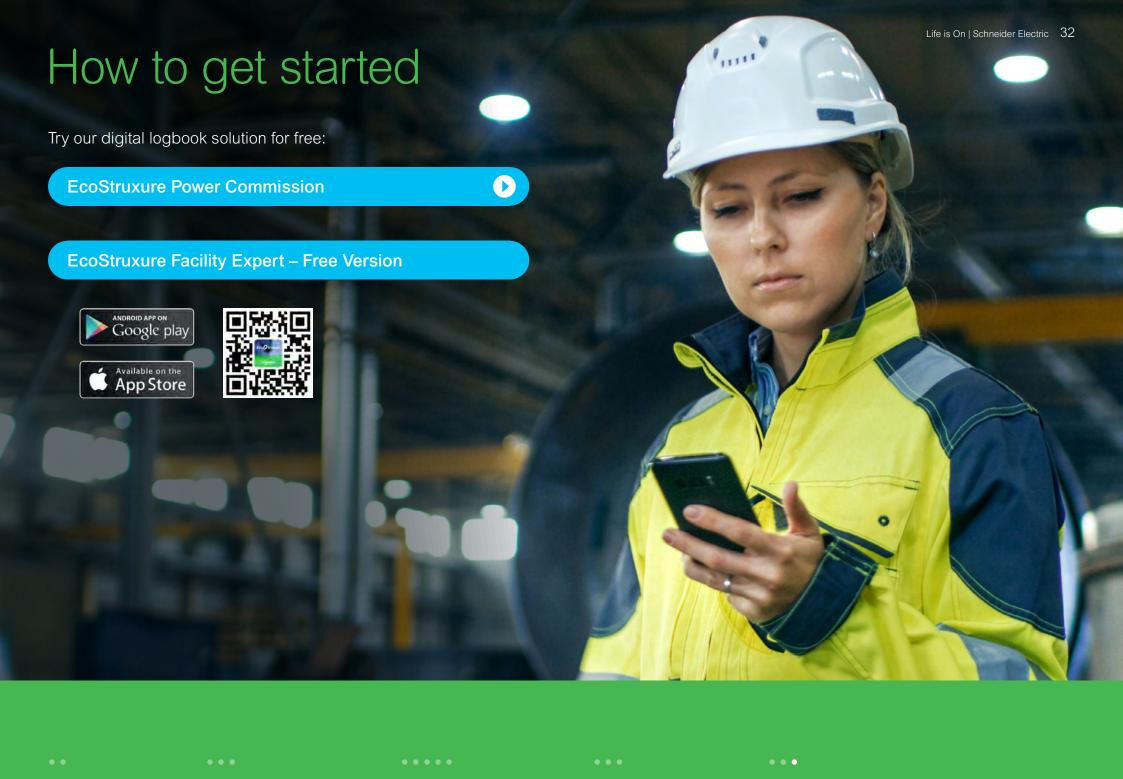
Table continued on next page

EcoStruxure Power Commission & Facility Expert

Digital tools for your day to day activities

Facture details	EcoStruxure Power	EcoStruxure [™] Facility Expert			
Feature details	Commission	Freemium	Operations	Energy	
Collaborative features (ex. chat, information sharing)		✓	✓		
Alarms for threshold and status changes			✓		
Preconfigured alarms for Schneider Electric assets (LV/MV) Custom alarms for 3rd party assets			✓		
Data trending on assets: T°C, running hours, voltage, current			✓		
Energy consumption and cost monitoring: main, usage, zone, meter				✓	
Power demand and power factor monitoring				✓	
Alerts for over-target energy consumption				✓	
Multi-site comparisons, consumption aggregation				✓	
Energy site performance vs. standards				✓	
Monthly scorecards				✓	
Energy kiosk				Optional	

Back to previous page



Explore EcoStruxure offers and solutions



Take your business to the next level with EcoStruxure Facility Expert – discover more.



There's a lot more to EcoStruxure Power – learn the latest.



Offer energy services with EcoStruxure Facility Advisor – get started today.



Give your electrical system a voice with Smart Panels – learn more today.

schneider-electric.com/ecostruxure-facility-expert

This document presents general, non-binding information regarding the potential value that digitized power distribution products and solutions can bring to the user. Due to varying user situations and goals, Schneider Electric does not warranty or guarantee that the same or similar results represented in this document can be achieved. Please refer to Schneider Electric product and solution catalogs for actual specifications and performance















